

# **FEMA**

# Daily Operations Briefing Tuesday, December 10, 2019

8:30 a.m. EST

# National Current Operations & Monitoring



#### **Significant Incidents or Threats:**

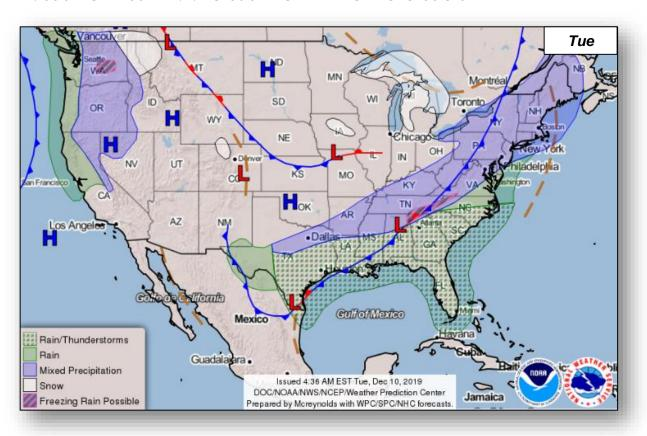
- Below average temperatures Upper Midwest
- Wintry Mix Texas to the Northeast

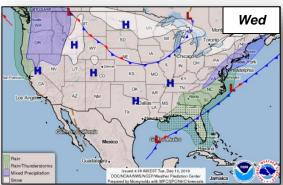
#### **Declaration Activity:**

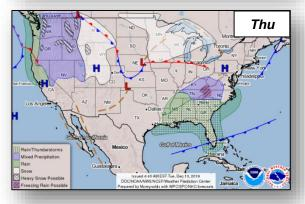
- Amendment 1 to FEMA-4468-DR-FL
- Amendment 2 to FEMA-4465-DR-NC

## National Weather Forecast



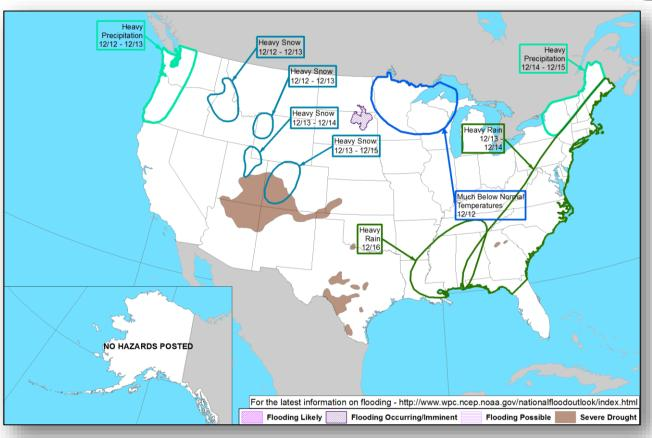






## Hazards Outlook – Dec 12 -16







# Space Weather



	Space Weather Activity	Geomagnetic Storms	Solar Radiation	Radio Blackouts
Past 24 Hours	None	None	None	None
Next 24 Hours	None	None	None	None

For further information on NOAA Space Weather Scales refer to: <a href="http://www.swpc.noaa.gov/noaa-scales-explanation">http://www.swpc.noaa.gov/noaa-scales-explanation</a>





# Declaration Requests in Process – 3



State / Tribe / Territory – Incident Description	Туре	IA	РА	нм	Requested
NY – Severe Storms, Straight-line Winds, and Flooding	DR	Χ	Х	Х	Nov 26
AK – Swan Lake Fire	DR		Х	Х	Nov 25
NE – Severe storms, Tornados, Straight-line, Winds and Flooding (APPEAL)	DR	Χ	Х	Х	Oct 21/Dec 4

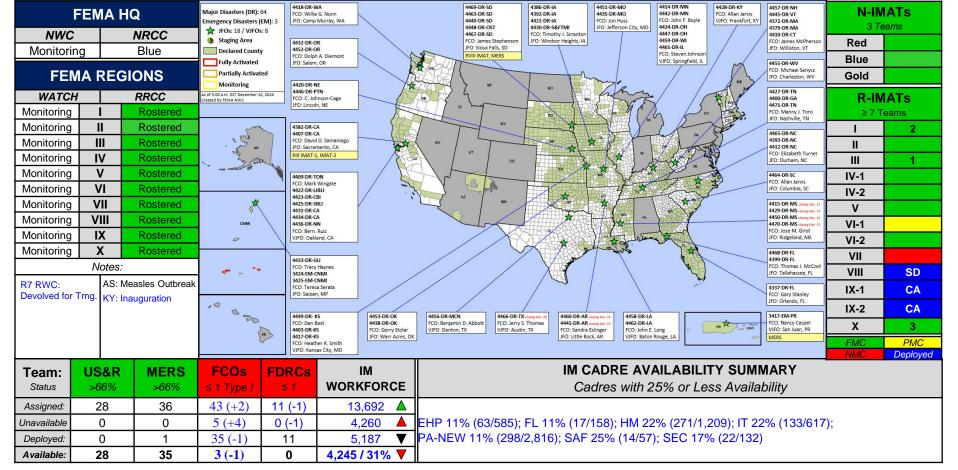
### **Declaration Amendments**



Declaration	Number	Issued	Action
FEMA-4468-DR-FL	1	Dec 09, 2019	Adds two counties for Public Assistance
FEMA-4465-DR-NC	2	Dec 09, 2019	Adds two counties for Public Assistance

# FEMA Common Operating Picture

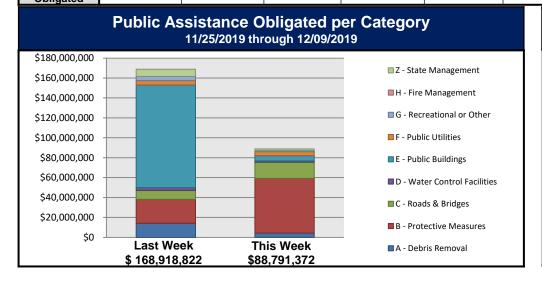




# Public Assistance Grant Program



	PA Project Worksheets Obligated									
		in past week, as of 12/09/19 at 1500 EDT								
	Emergency Work Permanent Work									
PA Category	A - Debris Removal	B - Protective Measures	C - Roads & Bridges	D - Water Control Facilities	E - Public Buildings	F - Public Utilities	G - Recreational or Other	H - Fire Managemen t	Z - State Management	Total
Number Of PWs Obligated	22	65	115	7	48	24	16	0	34	331
Federal Share Obligated	\$4,219,249	\$55,085,390	\$16,188,480	\$1,312,580	\$5,224,185	\$4,028,768	\$1,113,417	\$0	\$1,619,303	\$88,791,372

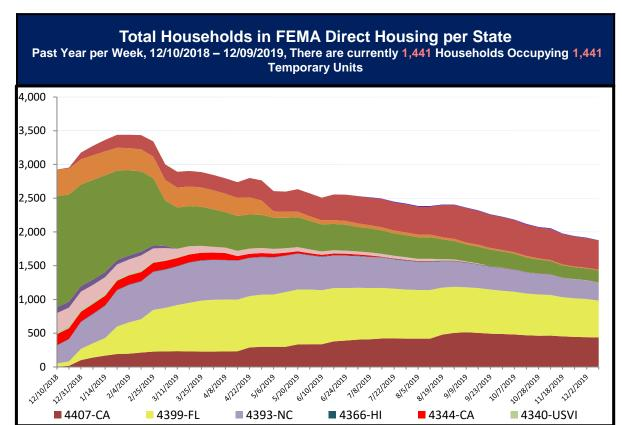


#### This weeks PA Highlights

- In 4339 PR
  - \$46 Million obligated for Category B Protective Measures
  - \$8 Million obligated for Category C Roads and Bridges
- In 4085 NY
  - \$5 Million obligated for Category B Protective Measures

## **Direct Housing**





DR	IA Declaration Date	Current # of Households in Direct Housing		
			(Weekly Change)	
4421-IA	3/23/2019	9/23/2020	4 (0)	
4407-CA	11/12/2018	5/12/2020	436 (-5)	
4399-FL	10/11/2018	4/11/2020	548 (-19)	
4393-NC	9/14/2018	3/14/2020	266 (-8)	
4344-CA	10/10/2017	7/10/2019	1 (0)	
4339-PR	9/20/2017	2/6/2020	1 (0)	
4332-TX	8/25/2017	8/25/2019	176 (0)	
4277-LA	8/14/2016	4/30/2019	10 (0)	



**States with Currently Occupied Units** 

# Individual Assistance Activity



	Individuals and Household	ls Prograi	n Activity	As Of:	12/9/19	
	In Past 7 Days			Cumı	ılative	
		Applicants Approved	Amount Approved	Applicants Approved	Amount Approved	
	4466-TX Declared 10-0	4-2019 Er	nd Of Reg Pe	riod 12-03-2	019	
	Housing Assistance	182	\$745,510	9,461	\$54,560,018	
	Other Needs Assistance	158	\$394,485	4,357	\$10,192,147	
Open Registration	Total IHP	\$1,139	\$1,139,996.12		\$64,752,166.51	
Period	Average IHP			\$5,960		
				HA	ONA	
	Total Max Grants			4	0	
	4469-SD Declared 11-1	eriod 01-17-2020				
	Housing Assistance	132	\$451,430	483	\$2,338,037	
	Other Needs Assistance	75	\$71,974	200	\$175,117	
Open Registration	Total IHP	\$523,405.30		\$2,513,155.78		
Period	Average IHP			\$4,	348	
				HA	ONA	
	Total Max Grants			1	0	
	18 Declarations IHP Programma Registration		- Closed			
Other IHP Active	Housing Assistance	481	\$1,236,870			
	Other Needs Assistance	291	\$275,867			
	Total IHP	\$1,512,738.65				
	Total IHP Approved in Past Week		,140.07			

### IHP Approved per Category in the Past 2 Weeks – 11/25/2019 through 12/09/2019





# FEMA's mission is helping people before, during, and after disasters.