

## **FEMA**

## **Daily Operations Briefing**

Tuesday, December 31, 2019

8:30 a.m. EST

#### National Current Operations & Monitoring



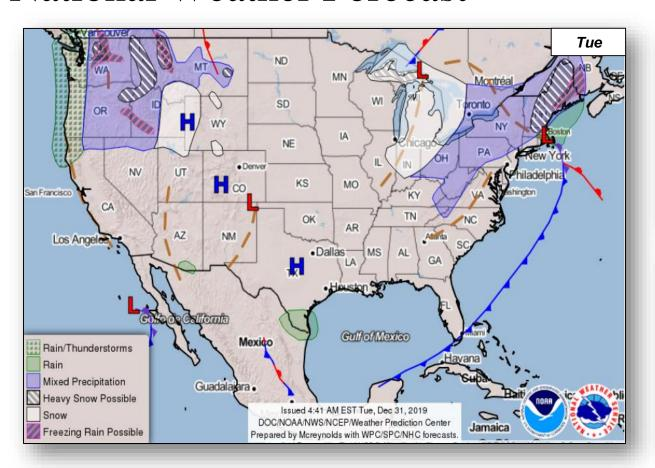
#### **Significant Incidents or Threats:**

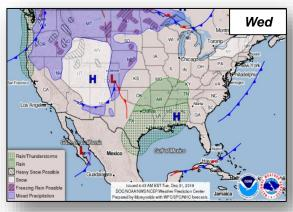
Major Winter Storm – Pacific Northwest, Great Lakes, Northeast, and New England

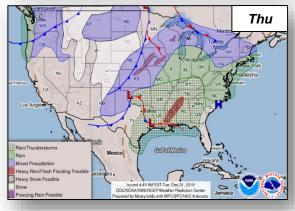
**Declaration Activity:** None

#### National Weather Forecast



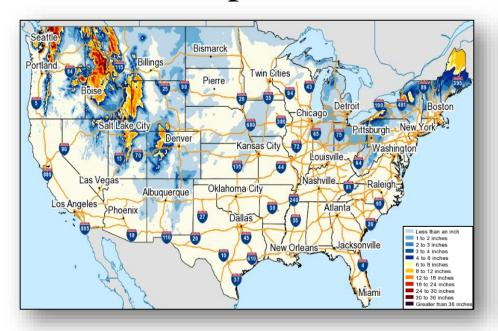






#### Winter Precipitation Outlook







Forecast Snowfall

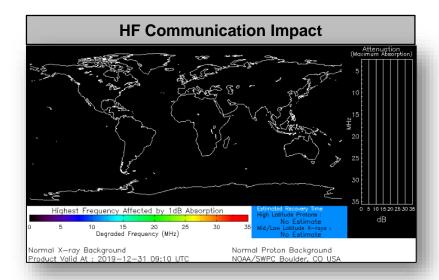
Forecast Ice Accumulation


### Space Weather



	Space Weather Activity	Geomagnetic Solar Storms Radiation		Radio Blackouts	
Past 24 Hours	None	None	None	None	
Next 24 Hours	None	None	None	None	

For further information on NOAA Space Weather Scales refer to: http://www.swpc.noaa.gov/noaa-scales-explanation





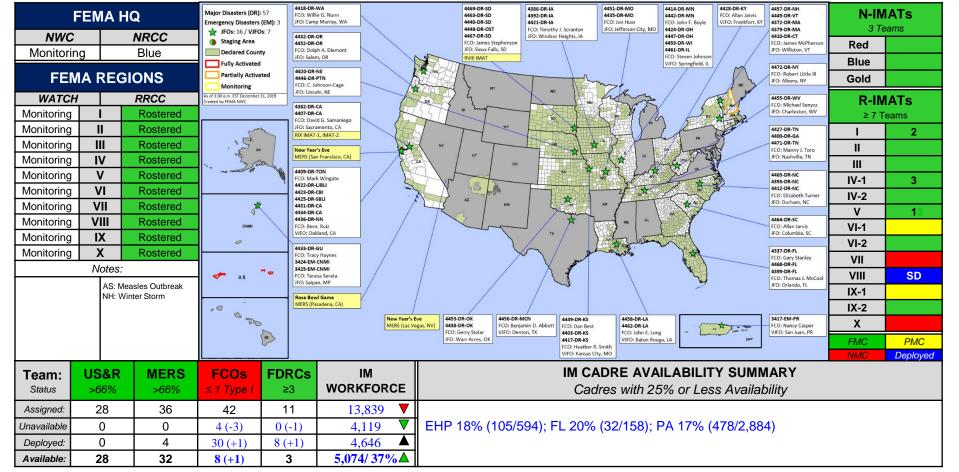
### Declaration Requests in Process – 5



State / Tribe / Territory – Incident Description	Туре	IA	РА	нм	Requested
AK – Swan Lake Fire	DR		Х	Х	Nov 25
NE – Severe storms, Tornados, Straight-line, Winds and Flooding (APPEAL)	DR	Х	Х	Х	Oct 21/Dec 4
ND – Flooding	DR		Х	Х	Dec 13
AR - Severe Storm, Straight-line Winds, and a Tornado	DR		Х	Х	Dec 18
VT – Severe Storm and Flooding	DR	Х	Х	Х	Dec 20

#### FEMA Common Operating Picture

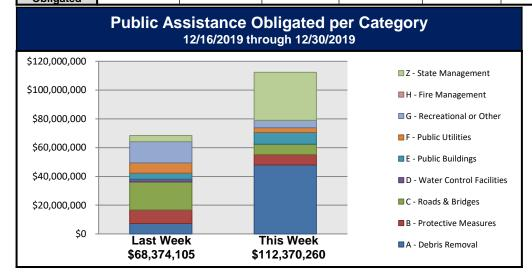




#### Public Assistance Grant Program



	PA Project Worksheets Obligated in past week, as of 12/30/19 at 1500 EDT									
	Emergency Work Permanent Work									
PA Category	A - Debris Removal	B - Protective Measures	C - Roads & Bridges	D - Water Control Facilities	E - Public Buildings	F - Public Utilities	G - Recreational or Other	H - Fire Managemen t	Z - State Management	Total
Number Of PWs Obligated	22	26	45	1	19	10	8	0	20	151
Federal Share Obligated	\$47,979,550	\$7,184,047	\$7,281,923	\$8,498	\$8,033,117	\$3,432,919	\$5,111,231	\$0	\$33,338,974	\$112,370,260

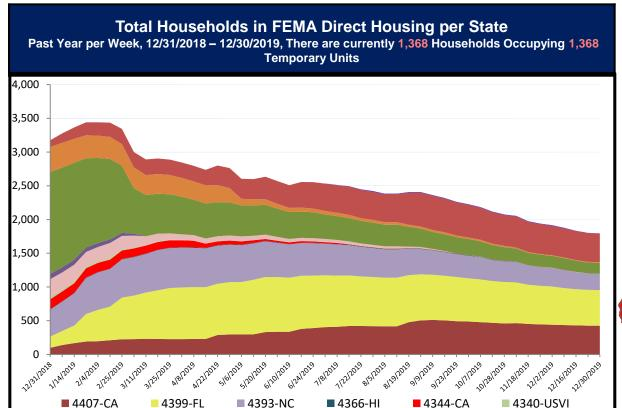


#### This weeks PA Highlights

- In 4337 FL
  - \$47 Million obligated for Category A Debris Removal
- In 4340 VI
  - \$19 Million obligated for Category Z State Management
- In 4339 PR
  - \$7 Million obligated for Category Z State Management

#### **Direct Housing**





DR	IA Declaration Date	Program End Date	Current # of Households in Direct Housing (Weekly Change)
4421-IA	3/23/2019	9/23/2020	1 (-1)
4407-CA	11/12/2018	5/12/2020	427 (+1)
4399-FL	10/11/2018	4/11/2020	526 (-5)
4393-NC	9/14/2018	3/14/2020	241 (-3)
4344-CA	10/10/2017	7/10/2019	1 (0)
4339-PR	9/20/2017	9/20/2019	1 (0)
4332-TX	8/25/2017	8/25/2019	163 (+2)
4277-LA	8/14/2016	4/30/2019	8 (-1)

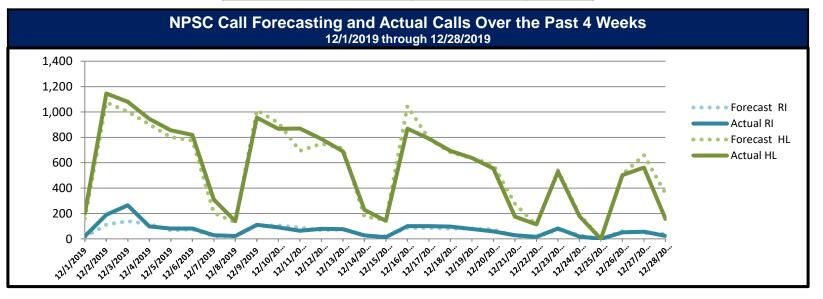


**States with Currently Occupied Units** 

#### NPSC Call Activity



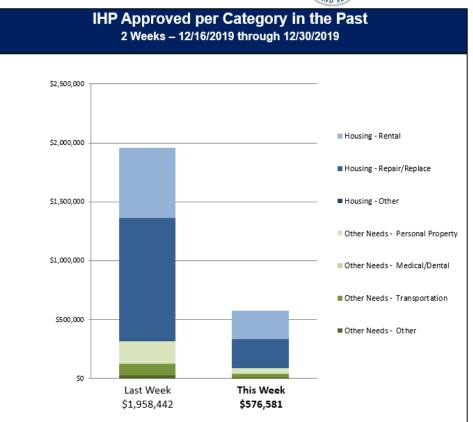
NPSC Call Activity in the Past Week					
12/22/2019 through 12/28/2019					
Call Type	Projected Calls	Actual Calls			
Registration Intake:	265	247			
Helpline:	2,367	2,045			
Combined:	2,632 2,292				



#### Individual Assistance Activity



	Individuals and Households Program Activity As Of: 12/30/19						
		In Pas	t 7 Days	Cumi	ulative		
		Applicants Approved	Amount Approved	Applicants Approved	Amount Approved		
	4469-SD De	clared 11-18-	2019 End O	Reg Period	01-17-2020		
	Housing Assistance	65	\$167,693.25	830	\$3,519,374.6 8		
Open	Other Needs Assistance	32	\$20,180.88	402	\$328,929.86		
Registratio	Total IHP	\$187,	,874.13	\$3,848,304.54			
n Period	Average IHP			\$3,662			
	Total Max			HA	ONA		
	Grants			1	0		
	18 Declaration Open - C	ns IHP Progra Iosed Registr					
Other IHP	Housing Assistance	109	\$316,253.95				
Active	Other Needs Assistance	59	\$72,452.75				
	Total IHP	\$388,	706.70				
	Total IHP						
	Approved in Past Week	\$576,	580.83				





# FEMA's mission is helping people before, during, and after disasters.