

## **FEMA**

## **Daily Operations Briefing**

**Sunday, June 14, 2020** 

8:30 a.m. ET

## National Current Operations & Monitoring



#### **Significant Incidents or Threats:**

- Slight risk of severe weather possible Dakotas
- Critical fire weather conditions Central Great Basin and Central / Southern Plains
- COVID-19

#### **Tropical Activity:**

- Atlantic No new tropical cyclones are expected during the next five days
- Eastern Pacific No new tropical cyclones are expected during the next five days
- Central Pacific No new tropical cyclones are expected during the next five days

#### **Declaration Activity: None**

### COVID-19 Update



<u>Situation:</u> FEMA and HHS continue leading the multiagency COVID-19 Response / Recovery efforts. 37,399 FEMA, DoD, HHS, VA, and CDC personnel deployed / activated; 2,656 FEMA employees deployed. Nationwide testing: 22,418,881 cumulative as of June 12

#### **Lifelines Impacts:**

#### Health and Medical

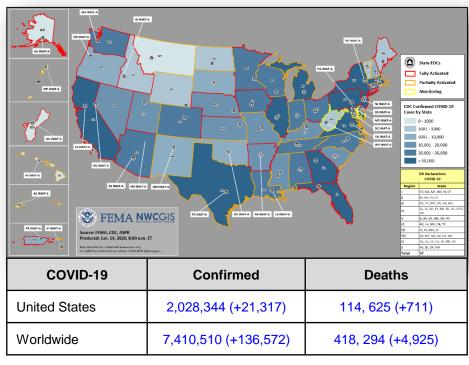
- Rhode Island ranked first in highest 7-day death rate with 70 new deaths (HHS Region I update, June 11)
- Walter Reed Army Institute of Research selected a lead COVID-19
  vaccine candidate and two backup vaccine candidates that will
  advance to the next stage of vaccine research (CISA Update, June 12)

#### **Transportation**

 USCG is currently monitoring 73 commercial vessels having embarked from a COVID-19 port of interest within 14 days and have a scheduled arrival in a U.S. port within the next 96 hours, 19 of which will arrive in the next 24 hours (USCG Update, June 11)

#### Response:

- NRCC at Level I; Region I, II, and IV RRCCs at Level II; Region III, V, VI, VIII, and X RRCCs at Level III; Region VII and IX RRCCs are rostered, COVID-19 response being worked from the Virtual JFOs
- NWC and all RWCs and MOCs at Steady State, continue to monitor



(FEMA SLB COVID-19, June 12)

## Wildfire Summary



Fire Name	FMAG#		Percent	Evacuations	Struc	Fatalities /			
(County, ST)	FIMAG #		Contained		Threatened	Damaged	Destroyed	Injuries	
Big Horn Fire	Big Horn Fire (Pima County, AZ) 5312-FM-AZ	11,500 (+2,550) 11% (+	110/ /+1)	<b>M</b> : 0	<b>H:</b> 7,797 (+397)	<b>H</b> : 0	<b>H</b> : 0	0/2	
(Pima County, AZ)			11% (+1)	<b>V</b> : 0	<b>O</b> : 21	<b>O</b> : 0	<b>O</b> : 0	0/3	

Evacuations: M = Mandatory / V = Voluntary

Structures: H = Homes and Mixed Commercial/Residential / O = Other Minor Structures

## Tropical Outlook – Five Day





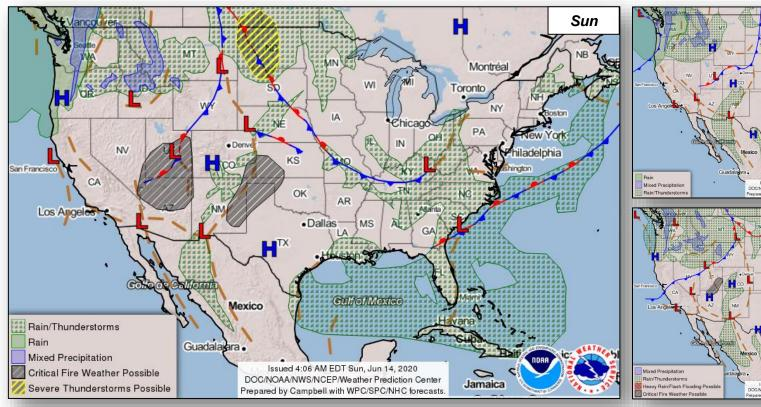


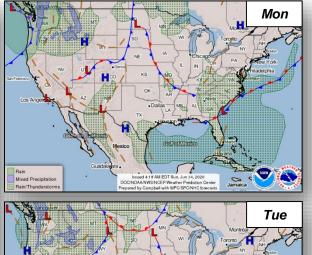


Central Pacific Eastern Pacific Atlantic

#### National Weather Forecast



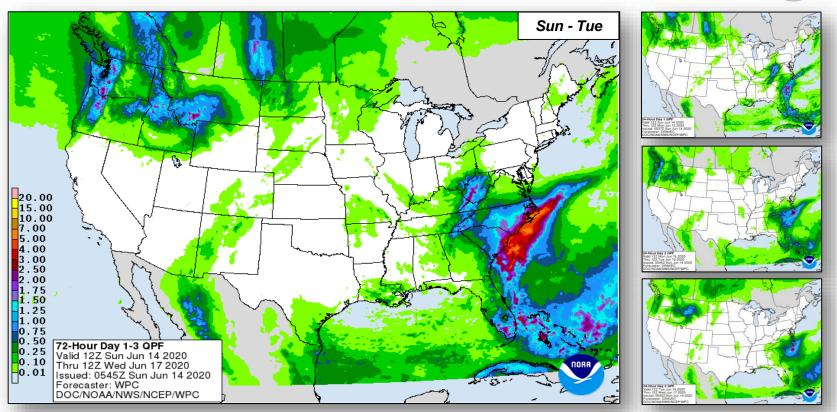






## Precipitation





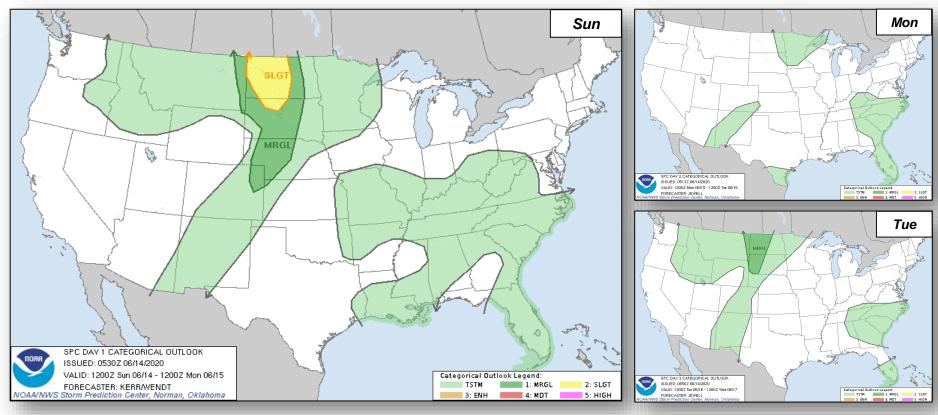
Sun

Mon

Tue

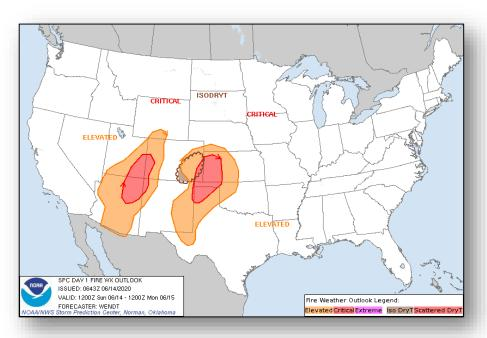
#### Severe Weather Outlook

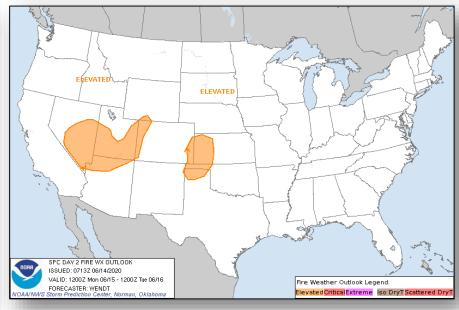




#### Fire Weather Outlook



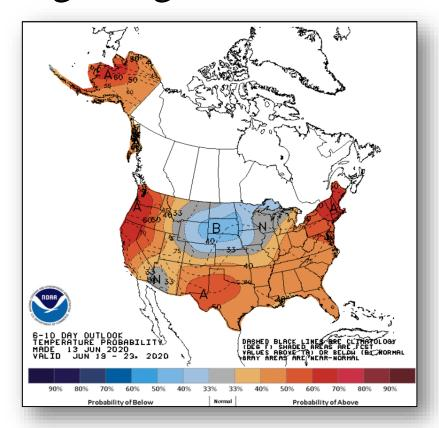




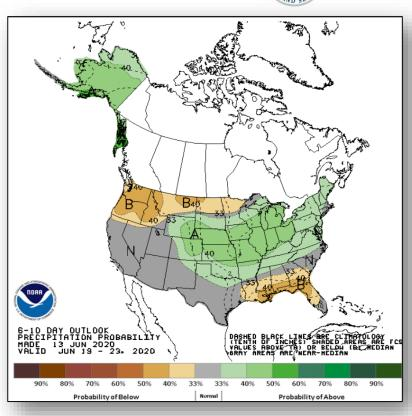
Today Tomorrow

#### Long Range Outlooks – June 19-23





6-10 Day Temperature Probability



6-10 Day Precipitation Probability

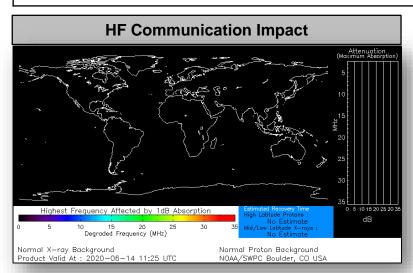
## Space Weather

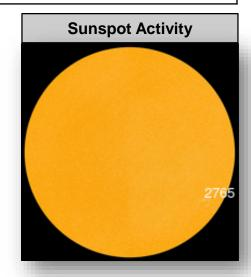


	Space Weather Activity	Geomagnetic Storms	Solar Radiation	Radio Blackouts
Past 24 Hours	None	None	None	None
Next 24 Hours	None	None	None	None

For further information on NOAA Space Weather Scales refer to: http://www.swpc.noaa.gov/noaa-scales-explanation

Solar Cycle 25 sunspot AR2765 is quiet and poses no threat for strong flares





### Joint Preliminary Damage Assessments



Region	State /	Frank	IA/PA	Number o	Stort End	
	Location	Event		Requested	Complete	Start – End
V	MI	Dam Breach, Severe Weather, and Flooding May 16, 2020 and continuing	IA	5	5	5/26 – 6/11
			PA	5	5 (+3)	5/26 - 6/13
	MN	Civil Unrest May 26, 2020 and continuing	IA	0	0	N/A
			PA	5	0	TBD

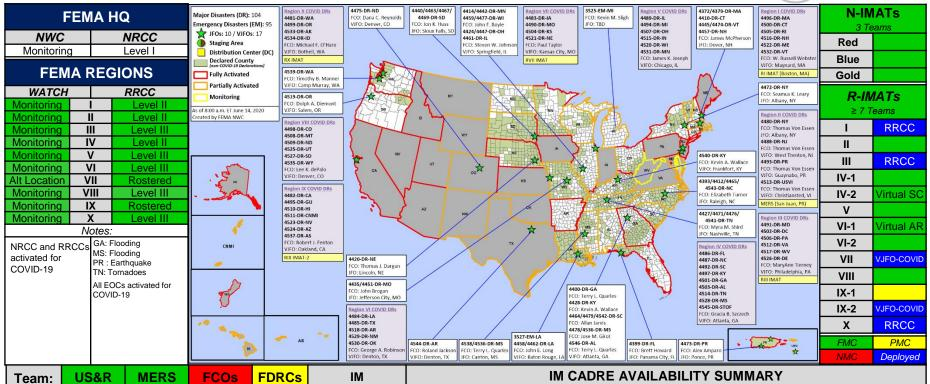
## Declaration Requests in Process – 10



State / Tribe / Territory – Incident Description	Туре	IA	PA	НМ	Requested
HI – Severe Storms and Flooding	DR		Х	Х	Apr 27
UT – Earthquake and Aftershocks	DR	Χ	Х	Х	May 15
Poarch Band of Creek Indians – COVID-19 Pandemic	DR	Χ	Х		May 15
ND – Flooding	DR		Х	Х	May 25
AL – Severe Storms, Tornadoes, Straight-line Winds, and Flooding	DR		Х	Х	May 27
AK – Structural Fire (Appeal)	DR		Х	Х	May 28
TN – Severe Storms, Straight-line Winds, and Flooding	DR		Х	Х	Jun 2
MS – Severe Storms, Tornadoes, Straight-line Winds, and Flooding	DR		Х	Х	Jun 4
AL – Severe Storms, Straight-Line Winds, and Tornadoes	DR		Х	Х	Jun 8
AR – Severe Storm and Straight-Line Winds	DR		Х	Х	Jun 10

#### FEMA Common Operating Picture





Status	>65%	>66%	FCOS ≤1 Type I	= 2	WORKFORCE	
Assigned:	28	36	47	11	13,549 🚾	Γ
Unavailable	3	0	0	0	2,841 ▼	l
Deployed:	0	0	40	9	5,703 ▲	
Available:	25	36	7	2	5,005 / 37% 🛦	

Cadres with 25% or Less Availability

EHP 22% (144/637); ER 20% (15/76); FL 18% (29/160); FM 23% (61/260); OPS 22% (66/297); PA 21% (649/3,108): PLAN 20% (85/416): SAF 22% (12/55)



# FEMA's mission is helping people before, during, and after disasters.