

FEMA Daily Operations Briefing Tuesday, July 14, 2020 8:30 a.m. ET

National Current Operations & Monitoring



Significant Incidents or Threats:

- Severe thunderstorms possible Central/Southern Plains; Middle/Upper Mississippi Valley
- Heavy rain and flash flooding possible Middle/Upper Mississippi Valley; Northeast
- COVID-19

Tropical Activity:

- Atlantic: No new tropical cyclones expected during the next five days
- Eastern Pacific:
 - Tropical Depression Six-E
- Central Pacific: No new tropical cyclones expected during the next five days
- Western Pacific: No activity affecting U.S. interests

Declaration Activity:

- Major Disaster Declaration Request Louisiana
- FMAG Approved Utah

Tropical Outlook



Central Pacific



Eastern Pacific





Atlantic

<u>**Tropical Depression Six-E**</u> (Advisory #3 as of 5:00 a.m. ET)

- 515 miles SW of the southern tip of Baja California
- Moving W at 16 mph
- Maximum sustained winds 30 mph
- Forecast to decay into a post-tropical cyclone on Wednesday

Veyo West Fire – UT



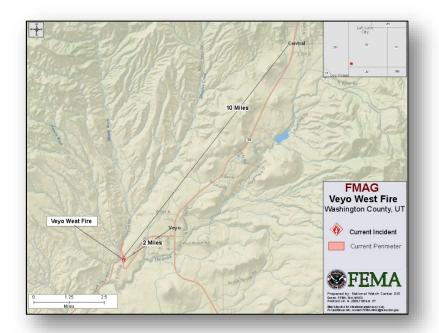
Fire Name		Acres	Percent	Evacuations	Structures (Homes / Other)			Fatalities /
(County, ST)	FMAG #	Burned	Contained	Evacuations	Threatened	Damaged	Destroyed	Injuries
Veyo West Fire (Washington County, WA)	5321-FM-UT	1,184	0	M: 1,500 V: 0	H: 865 O: 500	H: 1 O: 0	H: 0 O: 6	0 / 0

Current Situation:

- Fire began July 13, 2020 and is burning on federal, state and private land
- Threatening homes in and around town of Vejo and unincorporated Brookside, UT (pop 7,600), buildings, infrastructure, utilities and agricultural equipment
- Mandatory evacuations in effect for 1,500
- 2 shelters open with 7 occupants (ARC Midnight Shelter Count as of 5:40 a.m. ET)

Response:

- FMAG approved July 13
- UT EOC at Full Activation (COVID-19)
- NWC & Region VIII / Denver MOC continue to monitor



Wildfire Summary



Fire Name	FMAG #	Acres	Percent	Evecuations	Stru	ctures (Home	es / Other)	Fatalities /							
(County, ST)	FIMAG #	Burned	Contained	Evacuations	Threatened	Damaged	Destroyed	Injuries							
Road 11 Fire	-				M: Lifted	H: 10	H: 1	H: 0	0.40						
(Douglas County, WA) <i>FINAL</i>	5320-FM-WA	9,939 (-61)	9,939 (-61)	9,939 (-61)	9,939 (-61)	9,939 (-61)	9,939 (-61)	75 (+50)	75 (+50)	75 (+50)	V: Lifted	O : 10	O : 0	O : 6	0/0

(Evacuations: M = Mandatory / V = Voluntary

Structures: H = Homes and Mixed Commercial/Residential / O = Non-residential Commercial/Other Minor Structures)

COVID-19 Update



Situation: Upward trajectory in COVID-19 case count continues across 28 (+14) states, with 1 (-20) state in a plateau status. 30,334 (-1,069) Federal employees deployed / activated; 2,268 (-24) FEMA employees deployed.

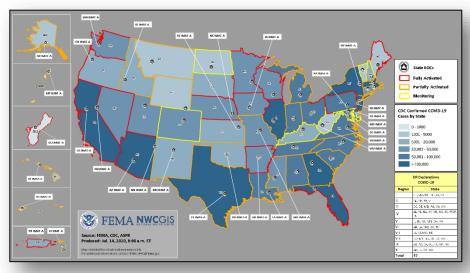
Nationwide Testing: 40,787,857 (+741,917) cumulative as of July 13.

COVID-19 positive cases continue to increase globally (CDC COVID-19 Response Update as of July 13)

- Confirmed Cases of COVID-19
 - United States: 3,296,599 (+60,469)
 - Worldwide: 12,552,765 (+230,370)
- Deaths caused by COVID-19
 - o United States: 134,884 (+312)
 - Worldwide: 561,617 (+5,285)

Response:

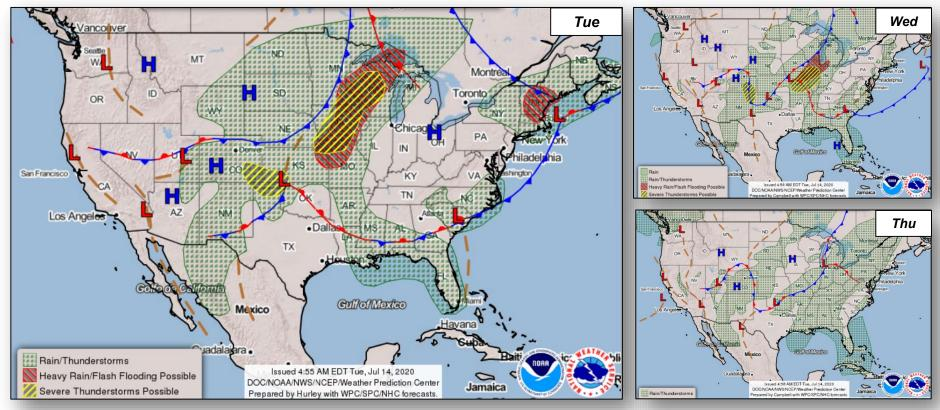
- NRCC at Level I
- Regions I, II, III, VI, & X RRCCs at Level III
- Regions VII, VIII, & IX RRCCs are rostered
- Regions IV, VII, VIII, & IX COVID-19 response being worked from the Virtual JFO
- NWC, all RWCs, and MOCs are monitoring



(COVID-19 SLB, July 13)

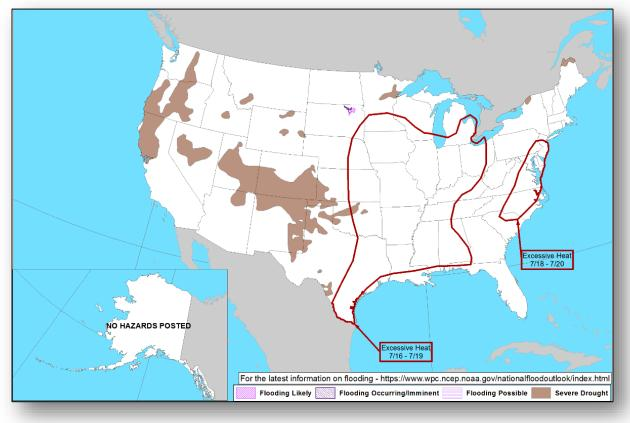
National Weather Forecast





Hazards Outlook – Jul 16-20

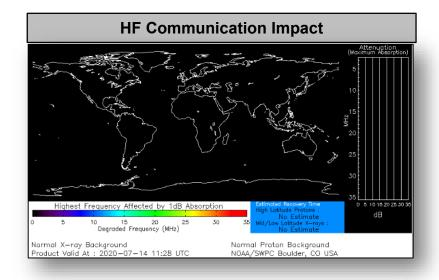





Space Weather



	Space Weather Activity	Geomagnetic Storms	Solar Radiation	Radio Blackouts			
Past 24 Hours	None	None	None	None			
Next 24 Hours	None	None	None	None			
For further information on NOAA Space Weather Scales refer to: <u>http://www.swpc.noaa.gov/noaa-scales-explanation</u>							





Joint Preliminary Damage Assessments



Decion	State /	Event	IA/PA	Number of	Ctout Find	
Region	Location	Event IA/PA	ΙΑ/ΡΑ	Requested	Complete	Start – End
V		Severe Weather	IA	0	0	N/A
V IL	May 28	PA	1	0	7/14 –TBD	

Declaration Request

Declaration: Major Disaster – Louisiana **Requested:** July 10, 2020

Incident: Severe storm and tornado Incident Period: April 22, 2020

Includes:

- PA Only: 1 parish
- Hazard Mitigation: Statewide





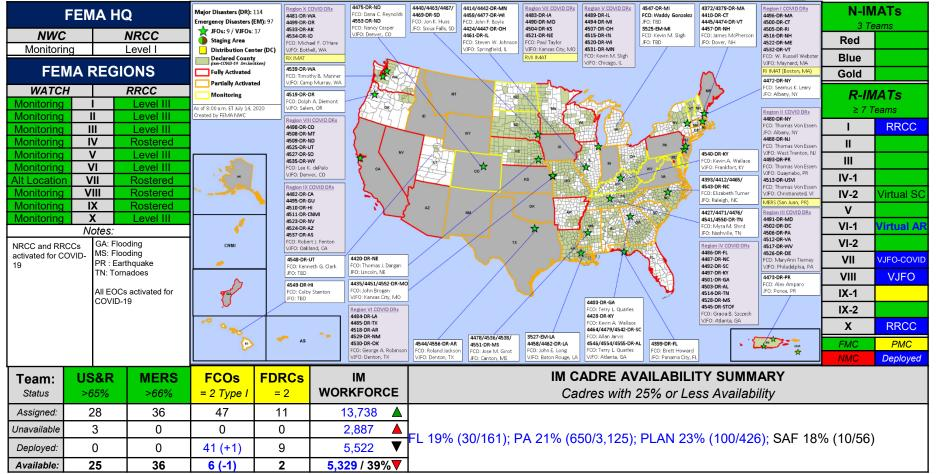
Declaration Requests in Process – 3



State / Tribe / Territory – Incident Description	Туре	IA	ΡΑ	НМ	Requested
Poarch Band of Creek Indians – COVID-19 Pandemic	DR	Х	Х		May 15
MS – Tropical Storm Cristobal	DR		Х	Х	Jul 7
LA – Severe Storm and Tornadoes	DR		X	X	Jul 10

FEMA Common Operating Picture





Public Assistance Grant Program

EMA

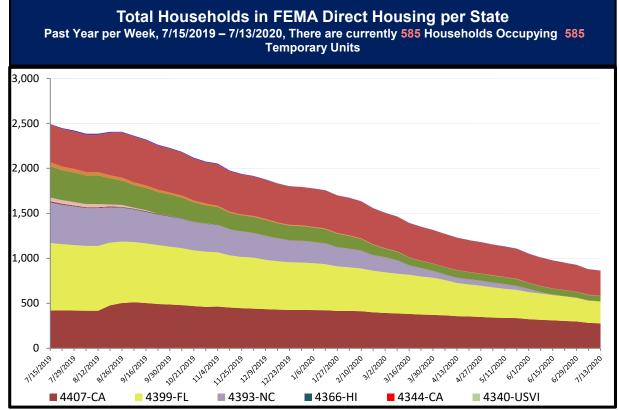


					n past week, as	orksheets Ob of 7/13/2020 at 150				
	Emergency Work Permanent Work									
PA Category	A - Debris Removal	B - Protective Measures	C - Roads & Bridges	D - Water Control Facilities	E - Public Buildings	F - Public Utilities	G - Recreational or Other	H - Fire Management	Z - State Management	Total
Number Of Ws Obligated	33	81	177	9	65	28	57	0	89	539
ederal Share Obligated	\$62,823,877	\$275,087,732	\$38,224,944	\$1,975,336	\$19,686,450	\$5,801,271	\$31,666,609	\$0	\$11,998,721.10	\$447,264,940.5
	Public As	ssistance C 6/29/2020 thi	bligated p		y		This w	eeks PA H	ighlights	
\$500,000,000 \$450,000,000 \$350,000,000 \$300,000,000 \$250,000,000 \$150,000,000 \$100,000,000 \$50,000,000 \$0,000,000	Last We		his Week	H - Fire M G - Recre F - Public E - Public D - Wate C - Road:	r Control Facilities s & Bridges ctive Measures	• In 4	Measures 4501 - GA • \$56 Million Measures 4485 - TX • \$43 Million Measures 4482 - CA	obligated for obligated for	r Category B – Category B – Category B – Category B –	Protective Protective

Direct Housing

EMA





DR	IA Declaration Date	Current # of Households in Direct Housing (Weekly Change)	
4421-IA	3/23/2019	9/23/2020	1 (0)
4407-CA	11/12/2018	5/12/2020	278 (-5)
4399-FL	10/11/2018	4/11/2020	244 (-5)
4393-NC	9/14/2018	3/14/2020	0 (-1)
4339-PR	9/20/2017	9/20/2019	1 (0)
4332-TX	8/25/2017	8/25/2019	59 (0)
4277-LA	8/14/2016	4/30/2019	2 (0)



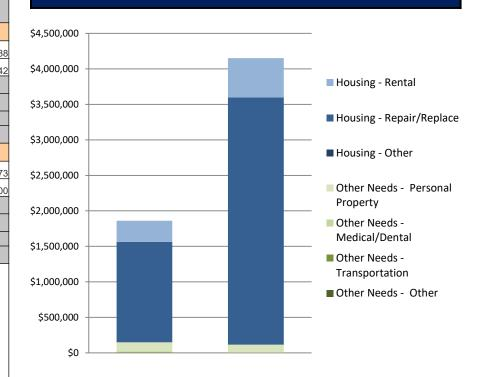
States with Currently Occupied Units

Individual Assistance Activity



	Individuals and Hous	eholds Prog	gram Activity A	As Of: 7/	13/20	
		In Past 7 Days			ulative	
		Applicants Approved	Amount Approved	Applicants Approved	Amount Approved	
	4547-MI Declared	07-09-2020	End Of Reg Pe	eriod 09-08-20	20	
	Housing Assistance	127	\$1,483,849.38	127	\$1,483,849.3	
	Other Needs Assistance	5	\$24,412.42	5	\$24,412.4	
Open Registration	Total IHP	\$1,50	8,261.80	\$1,508	,261.80	
Period	Average IHP			\$11	,876	
				HA	ONA	
	Total Max Grants			5	0	
	4548-UT Declared	07-09-2020	End Of Reg Po	eriod 09-08-20	20	
	Housing Assistance	3	\$23,076.73	3	\$23,076.7	
	Other Needs Assistance	0	\$0.00	0	\$0.0	
Open Registration	Total IHP	\$23,	076.73	\$23,076.73		
Period	Average IHP			\$7,	692	
				HA	ONA	
	Total Max Grants			0	0	
	18 Declarations IHP Program Registra		en - Closed			
Other IHP	Housing Assistance		\$2,527,894.93			
Active	Other Needs Assistance		\$91,365.53			
	Total IHP		9,260.46			
		φ2,013	5,200.70			
	Total IHP Approved in Past Week		0,598.99			

IHP Approved per Category in the Past 2 Weeks – 6/29/2020 through 7/13/2020





FEMA's mission is helping people before, during, and after disasters.

Click here to subscribe to this briefing.