

## **FEMA**

# Daily Operations Briefing Tuesday, July 21, 2020

8:30 a.m. ET

### National Current Operations & Monitoring



#### **Significant Incidents or Threats:**

- Severe Thunderstorms possible Central Plains
- Heavy Rain and Flash Flooding Mississippi Valley
- Critical Fire Weather and Isolated Dry Thunderstorms Great Basin
- COVID-19

#### **Tropical Activity:**

- Atlantic:
  - Disturbance 1: Low (40%)
  - Disturbance 2: Medium (60%)
- Eastern Pacific:
  - Disturbance 1: Low (30%)
  - Tropical Depression Seven-E
  - Tropical Storm Douglas
- Central Pacific: Tropical cyclone activity is not expected during the next 48 hours
- Western Pacific: No activity affecting U.S. interests

#### **Declaration Activity: None**

### Tropical Outlook – Atlantic

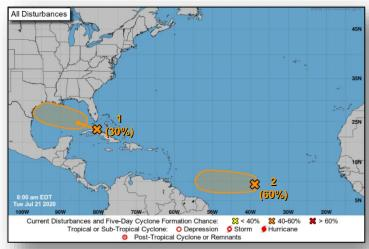
#### Disturbance 1 (as of 8:00 a.m. ET)

- Located over Cuba, the central and northwestern Bahamas, and adjacent Atlantic waters
- Expected to move WNW over the southeastern Gulf of Mexico by today, across the central Gulf tomorrow, and reach the northwestern Gulf on Thursday and Friday
- Formation chance through 48 hours: Low (30%)
- Formation chance through 5 days: Medium (40%)

#### Disturbance 2 (as of 8:00 a.m. ET)

- Located midway between the west coast of Africa and the Lesser Antilles
- · Moving W at 10 mph
- A tropical depression could form during the next couple of days
- Formation chance through 48 hours: Medium (60%)
- Formation chance through 5 days: Medium (60%)





### Tropical Outlook – Eastern Pacific



#### **Tropical Storm Douglas** (Advisory #4 as of 5:00 a.m. ET)

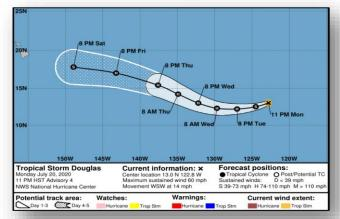
- About 2000 miles ESE of Hilo, HI
- Moving WSW at 14 mph
- Maximum sustained winds 60 mph
- Strengthening is forecast during the next couple of days
- · Expected to become a hurricane by Wednesday

#### **Tropical Depression Seven-E** (Advisory #5 as of 5:00 a.m. ET)

- About 1500 miles E of Hilo, HI
- Moving W at 13 mph
- Maximum sustained winds 35 mph
- Expected to become a remnant low today and dissipate by Thursday

#### Disturbance 1 (as of 8:00 a.m. ET)

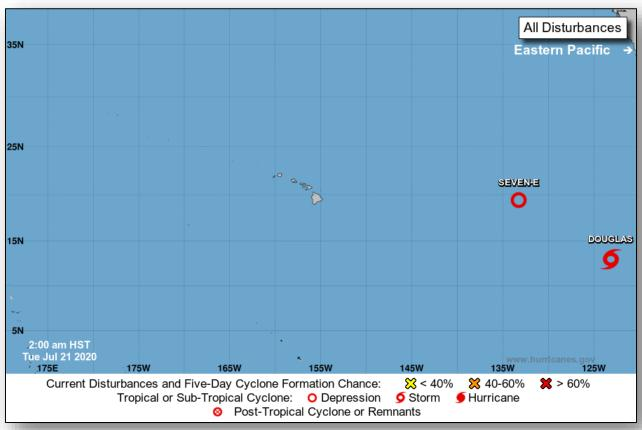
- Forecast to form well south of the southern coast of Mexico
- Gradual development will be possible over the weekend
- Formation chance through 48 hours: Low (near 0%)
- Formation chance through 5 days: Low (30%)





### Tropical Outlook – Central Pacific





### COVID-19 Update

FEMA

**Situation:** Upward trajectory in COVID-19 case count continues across 34 (+7) states, with 11 (-4) states in a plateau status. 30,220 Federal employees deployed / activated; 2,275 (-3) FEMA employees deployed.

Nationwide Testing: 47,313,917 (+762,312) cumulative (as of July 20)

COVID-19 positive cases continue to increase globally (CDC COVID-19 Response Update as of July 20)

Confirmed Cases of COVID-19

United States: 3,761,362 (+63,201)

o Worldwide: 14,043,176 (+166,735)

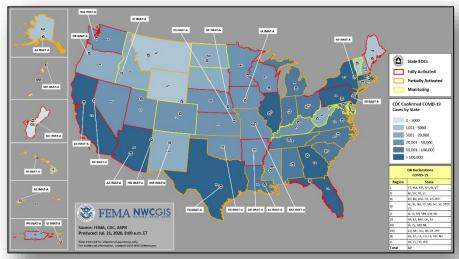
Deaths caused by COVID-19

United States: 140,157 (+498)

Worldwide: 597,583 (+4,496)

#### Response:

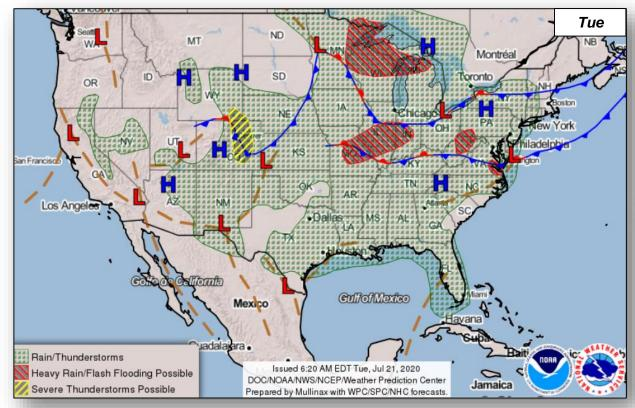
- NRCC at Level I
- Regions I, II, III, V, VI, & X RRCCs at Level III
- Regions IV, VII, VIII, & IX RRCCs are rostered
- Regions VII & IX COVID-19 response being worked from the Virtual JFO
- NWC, all RWCs, and MOCs are monitoring

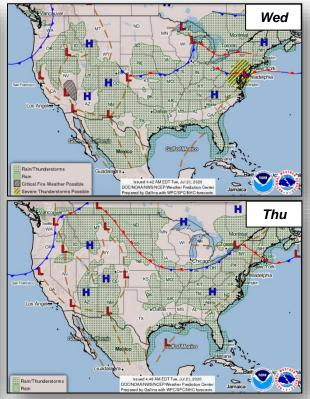


(COVID-19 SLB, July 20)

#### National Weather Forecast

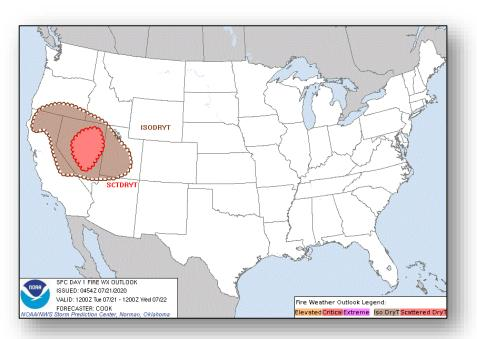


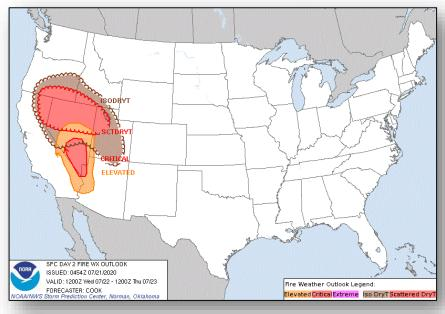




#### Fire Weather Outlook



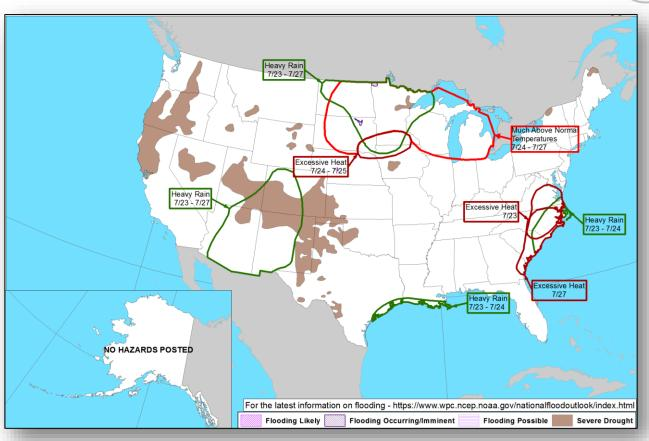




Today Tomorrow

#### Hazards Outlook – Jul 23-27





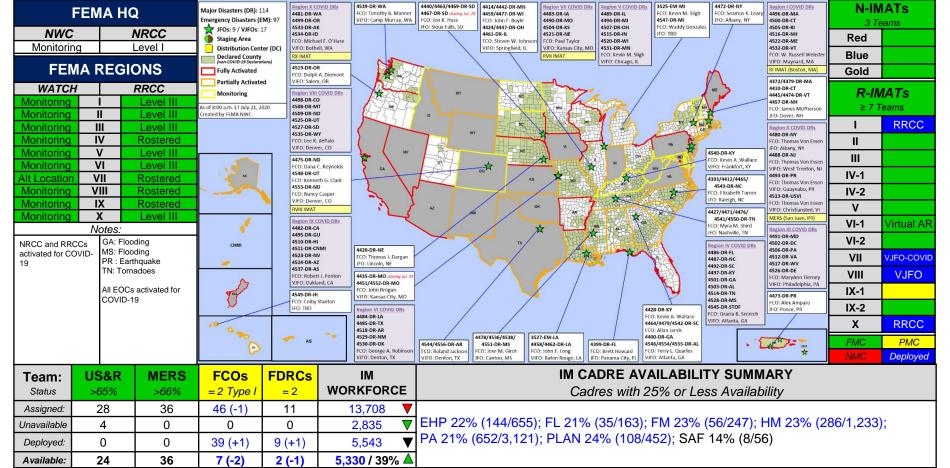
### Declaration Requests in Process – 3



State / Tribe / Territory – Incident Description	Туре	IA	РА	НМ	Requested
Poarch Band of Creek Indians – COVID-19 Pandemic	DR	Х	Х		May 15
MS – Tropical Storm Cristobal	DR		Х	Х	Jul 7
LA – Severe Storm and Tornadoes	DR		Х	Х	Jul 10

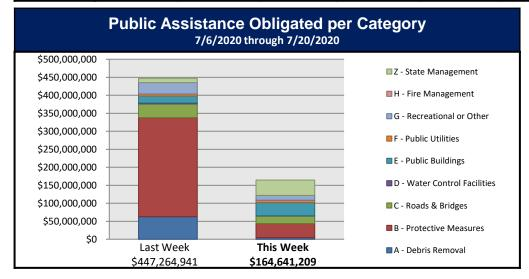
### FEMA Common Operating Picture





### Public Assistance Grant Program

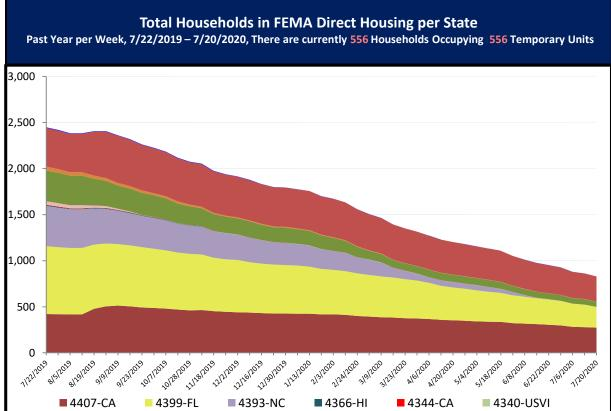
	PA Project Worksheets Obligated in past week, as of 7/20/2020 at 1500 EDT									
	Emerger	Emergency Work Permanent Work								
PA Category	A - Debris Removal	B - Protective Measures	C - Roads & Bridges	D - Water Control Facilities	E - Public Buildings	F - Public Utilities	G - Recreational or Other	H - Fire Management	Z - State Management	Total
Number Of PWs Obligated	29	105	151	12	64	26	45	0	103	535
Federal Share Obligated	\$4,325,976	\$39,142,521	\$21,112,453	\$655,113	\$36,664,233	\$6,759,711	\$13,359,114	\$0	\$42,622,086.86	\$164,641,208.77



#### This weeks PA Highlights

- In 4485 TX
  - \$30 Million obligated for Category Z State Management
- In 4523 NV
  - \$18 Million obligated for Category B –
     Protective Measures
- In 4332 TX
  - \$14 Million obligated for Category E Public Buildings

### **Direct Housing**



DR	IA Declaration Date	Program End Date	Current # of Households in Direct Housing (Weekly Change)
4421-IA	3/23/2019	9/23/2020	<b>3</b> /
4421-IA	3/23/2019	9/23/2020	1 (0)
4407-CA	11/12/2018	5/12/2020	274 (-4)
4399-FL	10/11/2018	4/11/2020	224 (-20)
4393-NC	9/14/2018	3/14/2020	0 (0)
4339-PR	9/20/2017	9/20/2019	1 (0)
4332-TX	8/25/2017	8/25/2019	54 (5)
4277-LA	8/14/2016	4/30/2019	2 (0)



States with Currently Occupied Units

### Individual Assistance Activity

	Individuals and Households Program Activity As Of: 7/20/20					IHP Approved per Category in the Past  2 Weeks – 7/6/2020 through 7/20/2020				
		In Past 7 Days		Cumulative		2 Wooks - Mores till ough 1/20/2020				
		Applicants Approved	Amount Approved	Applicants Approved	Amount Approved	\$14,000,000			_	
	4547-MI Declared	07-09-2020	End Of Reg	Period 09-08	-2020					
	Housing Assistance	810	\$9,622,758.66	933	\$11,106,608 .04	\$12,000,000			- ■ Housing - Rental	
Open	Other Needs Assistance	64	\$232,848.51	69	\$257,260.93	]				
Registration	Total IHP	\$9,855,607.17		\$11,363,868.97		\$10,000,000			■ Housing -	
Period	Average IHP			\$12,102		310,000,000			Repair/Replace	
				HA	ONA				■ Housing - Other	
	Total Max Grants			76	0	\$8,000,000			_	
	4548-UT Declared	07-09-2020	End Of Reg	Period 09-08	3-2020	+-,			Other Needs - Personal	
	Housing Assistance	16	\$56,326.40	19	\$79,403.13				Property	
Open	Other Needs Assistance	0	\$0.00	0	\$0.00	\$6,000,000			_	
Registration	Total IHP	P \$56,326.40		\$79,403.13					Other Needs - Medical/Dental	
Period	Average IHP			\$4,179					•	
				HA	ONA	\$4,000,000 +			Other Needs -	
	Total Max Grants		01 1	0	0				Transportation	
	15 Declarations IHP Programmatically Open - Closed Registration *							Other Needs - Other		
Other IHP	Housing Assistance		\$2,482,207.04			\$2,000,000			_	
Active	Other Needs Assistance		\$52,156.89							
	Total IHP	φ∠,534	4,303.93			\$0 ⊥	1	Th:- \\\  -	_	
	Total IHP Approved in Past Week		16,297.50				Last Week \$4,150,599	This Week \$12,446,298		



# FEMA's mission is helping people before, during, and after disasters.