

FEMA Daily Operations Briefing Saturday, August 8, 2020 8:30 a.m. ET

National Current Operation



Significant Incidents or Threats:

- Tropical Cyclone Isaias Response
- Severe thunderstorms possible Northern and Central Plains
- COVID-19

Tropical Activity:

- Atlantic: Disturbance 1: Low (10%)
- Eastern Pacific: Disturbance 1: High (90%)
- Central Pacific: No new tropical cyclones are expected during the next 5 days
- Western Pacific: No activity affecting U.S. interests

Declaration Activity: None



Tropical Cyclone Isaias – Response

<u>Situation:</u> Widespread power outages continue due to Isaias; restoration on-going.

Lifeline Impacts:

Food, Water, Shelter

- CT: 37 public drinking water systems on generator power
- NJ: 2 (-1) boil water advisories; 42 (-14) water systems without power Shelters: NJ 47 (+11) individuals in hotels; NY 95 (+63) individuals in hotels

Health and Medical

- CT: 77 nursing homes/skilled care facilities on generator power (1/3 of state total)
- NYC: 3 (-3) nursing homes on generator power
- NJ: 26 residents from Oaks of Denville Assisted Living Facility were evacuated; power outage <u>Energy (Eagle-I as of 9:00 a.m. ET)</u>

Customers without power

 CT: 318k (-114K) (peak 636k) (20%); NJ: 149k (-146k) (peak 568k) (4%); NY: 312K (-88k) (peak 579k) (4%)

Transportation

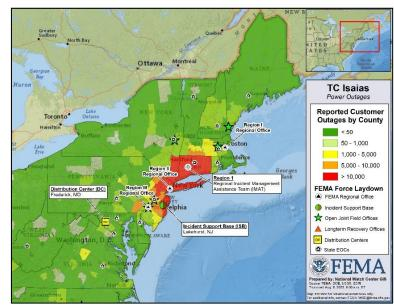
 NY: Metro North operating weekend service schedule; Long Island Railroad service restored with residual delays

State / Local Response:

- CT, NH, & NJ EOCs at Full Activation (Isaias & COVID-19); States of Emergency declared
- DE, NY, VA, & NC EOCs at Partial Activation (Isaias & COVID-19); States of Emergency declared

Federal Response:

- Region I: RRCC at Level III (Isaias & COVID-19)
 - IMAT & FCO deployed to CT EOC
- Region II: RRCC at Level II (Isaias & COVID-19) LNO deployed to NJ
 - $\circ~$ LNO deployed to NJ; ISB staff deployed to Lakehurst staging area
 - $\circ~$ 2 MCOVs on station at JBMDL to support ISB operations
- FEMA HQ: NRCC at Level I (COVID-19)
 - Emergency Declaration FEMA-3535-EM-CT approved



Tropical Outlook





Central Pacific

Eastern Pacific

Disturbance 1 (as of 8:00 a.m. ET)

- Located a few hundred miles SW of the Gulf of Tehuantepec
- Tropical depression is likely to form in the next couple days as it moves WNW
- Formation chance through 48 hours: High (70%)
- Formation chance through 5 days: High (90%)

Atlantic

Disturbance 1 (as of 8:00 a.m. ET)

- Tropical wave located several hundred miles
 WSW of Cabo Verde Islands
- Slight development is possible
- Formation chance through 48 hours: Low (10%)
- Formation chance through 5 days: Low (10%)

COVID-19 Update



Situation: Upward trajectory in COVID-19 case count continues across 3 (+1) states, with 4 (-4) states in a plateau status, and 49 (+3) states on a downward trajectory. 26,073 Federal employees deployed / activated; 2,091 (-5) FEMA employees deployed.

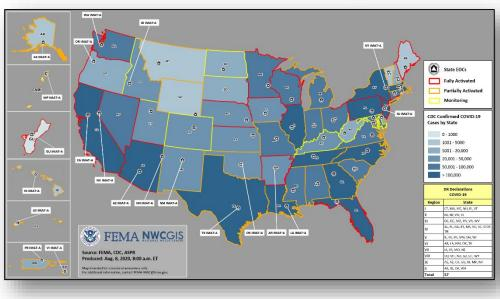
Nationwide Testing: 64,920,920 cumulative as of Aug 6

COVID-19 positive cases continue to increase globally (CDC COVID-19 SLB as of Aug 7) Confirmed Cases of COVID-19

- United States: 4,858,596 (+56,305)
- o Worldwide: 18,902,735 (+278,291)
- Deaths caused by COVID-19
 - United States: 159,189 (+1,558)
 - Worldwide: 709,511 (+6,815)

Response:

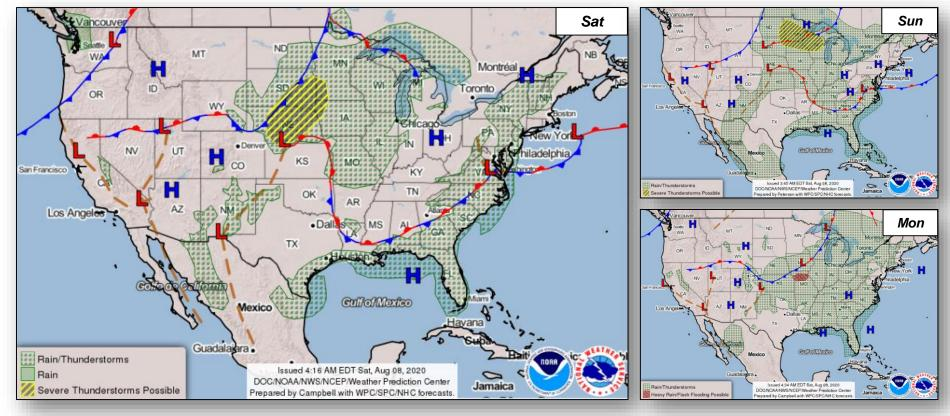
- NRCC at Level I
- Region II RRCC at Level II (Isaias and COVID-19)
- Regions I, III, V, VI, & X RRCCs at Level III
- Regions IV, VII, VIII, & IX RRCCs are rostered
- Regions VII, VIII & IX COVID-19 response being worked from the Virtual JFO
- NWC, all RWCs, and MOCs are monitoring



(COVID-19 SLB, Aug 7)

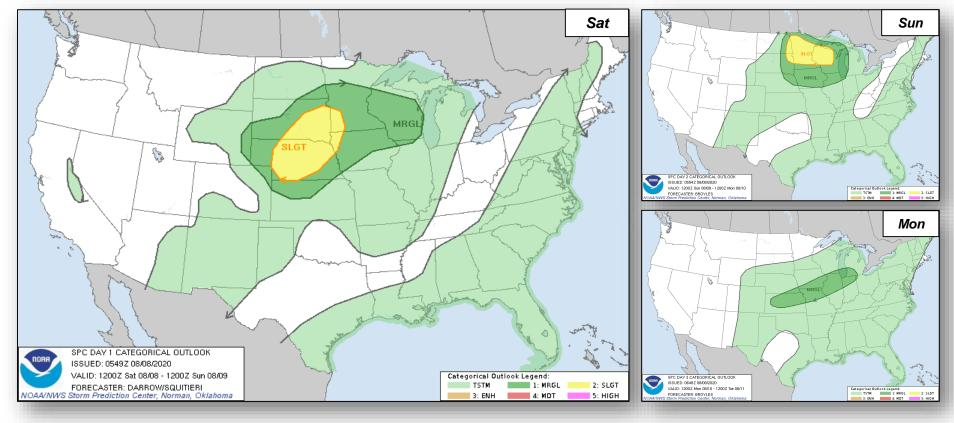
National Weather Forecast





Severe Weather Outlook





Joint Preliminary Damage Assessments



Region	State / Location	Event	IA/PA	Number o	Stort End	
				Requested	Complete	Start – End
П	PR	Tropical Storm Isaias July 27, 2020 and continuing	IA	5 (+1)	1	8/5 – TBD
			PA	3	2	8/5 – TBD
VI	тх	Hurricane Hanna July 25, 2020 and continuing	IA	6	0	7/29 – TBD
			PA	6	0	7/29 – TBD

Wildfire Summary



Fire Name	FMAG #	Acres Burned	Percent Contained	Evacuations	Struc	Fatalities /			
(County, ST)					Threatened	Damaged	Destroyed	Injuries	
Apple Fire (San Bernardino, Diverside		30,517 (+1,250)	30%	M: 639	H: 1,796	H: 4	H: 4	0 / 3 (+3)	
Riverside, & Morongo Bands of Mission Tribe, CA)	5525-FM-CA			V: 0	O: 0	O: 2	O: 9		

(Evacuations: M = Mandatory / V = Voluntary

Structures: H = Homes and Mixed Commercial/Residential / O = Non-residential Commercial/Other Minor Structures)

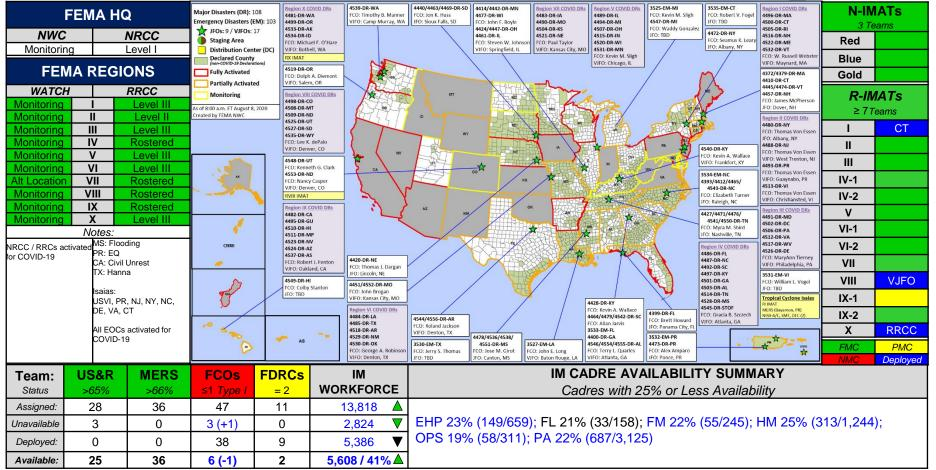
Declaration Requests in Process – 3



State / Tribe / Territory – Incident Description	Туре	IA	PA	НМ	Requested
Poarch Band of Creek Indians – COVID-19 Pandemic		Х	Х		May 15
LA – Severe Storm and Tornadoes	DR		Х	Х	Jul 10
MN – Fire damage as a result of civil unrest – Appeal	DR		X	Х	Aug 7

FEMA Common Operating Picture









FEMA's mission is helping people before, during, and after disasters.

Click <u>here</u> to subscribe to this briefing <u>FEMA.GOV</u>