FEMA National Watch Center

Daily Operations Briefing

Tuesday, November 24, 2020 8:30 a.m. ET



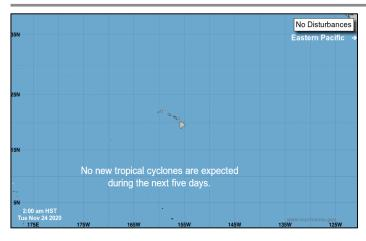
National Current Ops / Monitoring

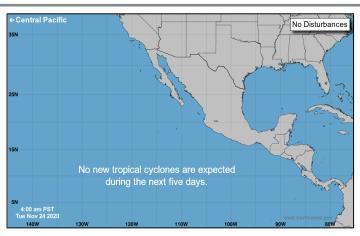
New Significant Incidents/Ongoing Ops: COVID-19	 Hazard Monitoring: Tropical Activity: Atlantic: Disturbance 1: Low (30%) Severe thunderstorms possible – Southern Plains Heavy snow possible – Central Rockies
Disaster Declaration Activity:None	Event Monitoring:No significant scheduled activity

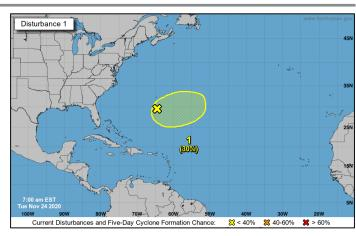


Tropical Outlook - Five Day

Central Pacific Eastern Pacific Atlantic





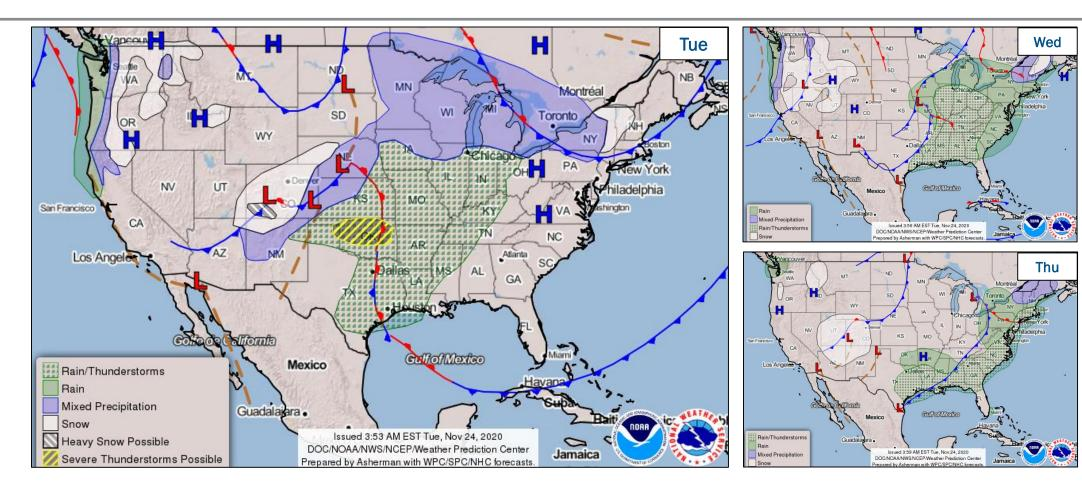


Disturbance 1 (as of 7:00 a.m. ET)

- Located about 200 miles south of Bermuda
- Possible development of subtropical characteristics later this week
- 48-hour formation chance: Low (10%)
- 5-day formation chance: Low (30%)

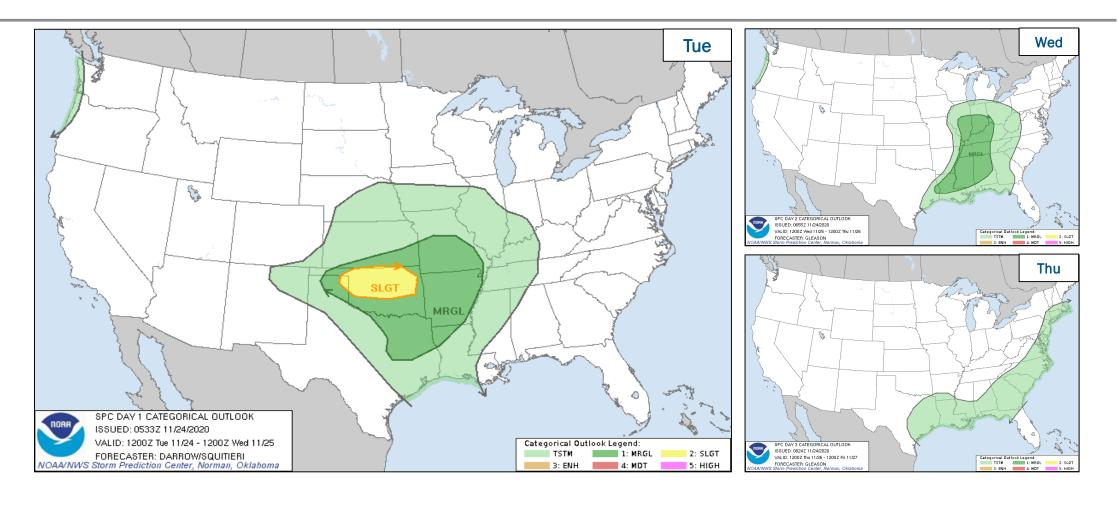


National Weather Forecast



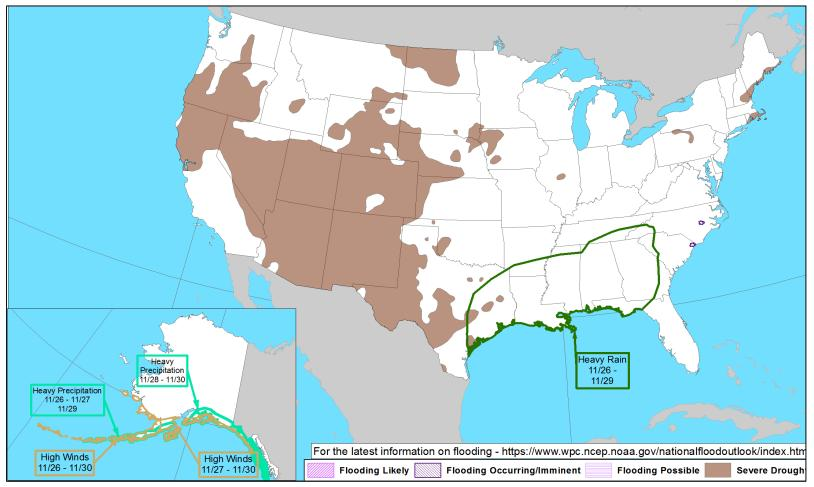


Severe Weather Outlook





Hazards Outlook - Nov 26-30





Joint Preliminary Damage Assessments

Region	State / Location	Event	IA	Number of	Start - End	
VI	ОК	Ice Storm Oct 25 and continuing	IA	0	0	N/A
		Oct 25 and continuing	PA	34	12	11/4 – TBD
VIII C	со	Wildfires	IA	3	0	11/2 - TBD
		Aug 11 and continuing	PA	4	0	11/9 - TBD

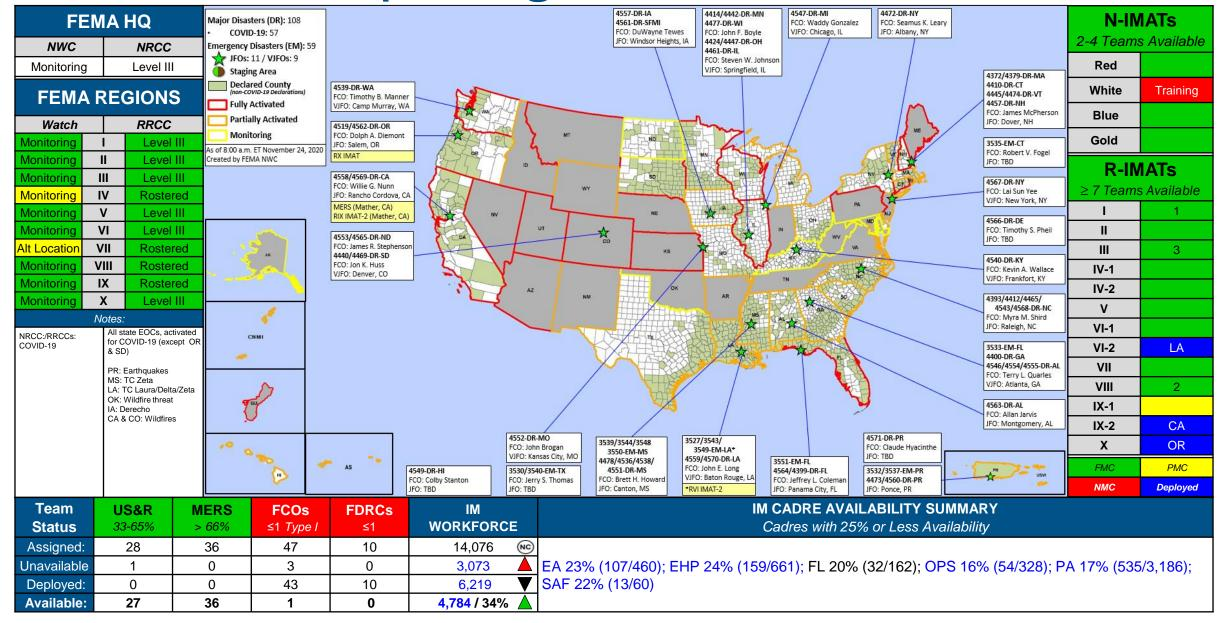


Declaration Requests in Process – 10

State / Tribe / Territory - Incident Description	Туре	IA	PA	НМ	Requested
Poarch Band of Creek Indians - COVID-19 Pandemic	DR	Х	Х		5/15
WA – Wildfires and Straight-Line Winds	DR	Х	Х	Х	9/16
NJ - Tropical Storm Isaias	DR		Х	Х	9/28
CT - Tropical Storm Isaias	DR		Х	Х	9/30
TX - Hurricane Hanna	DR		Х	Х	9/30
TX - Hurricane Laura	DR	Х	Х	Х	9/30
UT – Severe Storm and Straight-line Winds	DR		Х	Х	10/7
AL - Hurricane Zeta	DR		Х	Х	10/29
MD - Tropical Storm Isaias (Appeal)	DR		Х	Х	11/12
OK – Severe Winter Storm and Straight-line Winds	DR		Х	Х	11/13

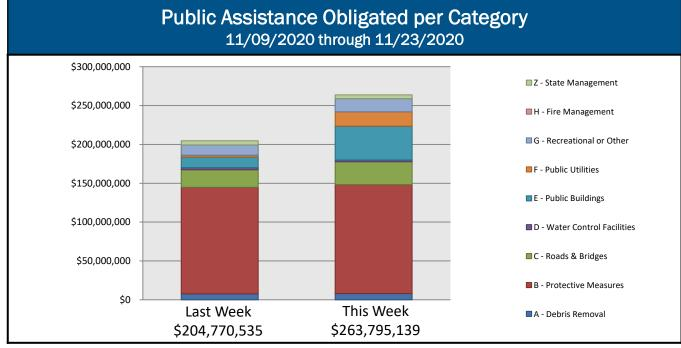


FEMA Common Operating Picture



Public Assistance Grant Program

	PA Project Worksheets Obligated in past week, as of 11/23/2020 at 1500 ET									
	Emergei	ncy Work		Permanent Work						
PA Category	A - Debris Removal	B - Protective Measures	C - Roads & Bridges	D - Water Control Facilities	E - Public Buildings	F - Public Utilities	G - Recreational or Other	H - Fire Management	Z - State Management	Total
Number Of PWs Obligated	32	143	168	7	57	25	37	0	60	529
Federal Share Obligated	\$8,020,581	\$140,193,062	\$29,561,575	\$2,309,471	\$43,462,509	\$18,396,206	\$16,929,378	\$0	\$4,922,356.82	\$263,795,138.67



COVID-19 for 2020 as of 11/23/20

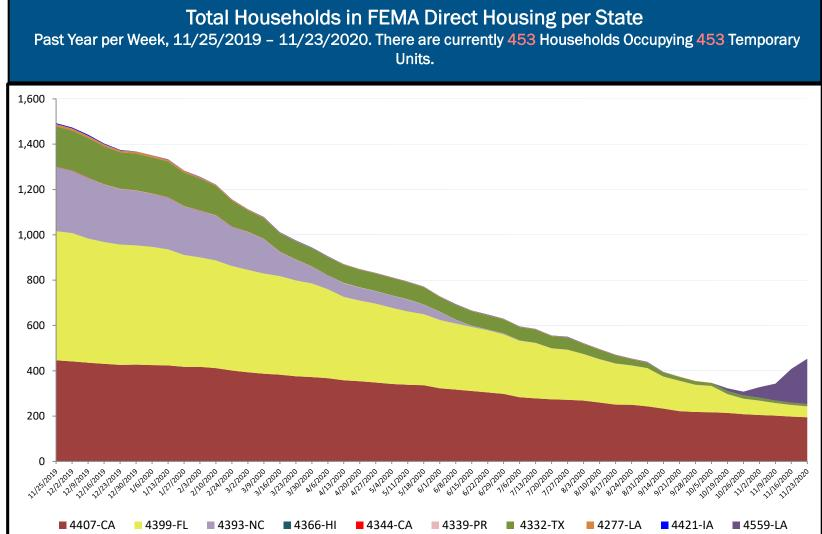
Total Public Assistance Obligated: \$6,728,635,781.00

This weeks PA Highlights

- In 4485-TX
 - \$44 Million obligated for Category B Protective Measures
- In 4339-PR
 - \$31 Million obligated for Category E Public Buildings
- In 4480-NY
 - \$23 Million obligated for Category B Protective Measures



Direct Housing



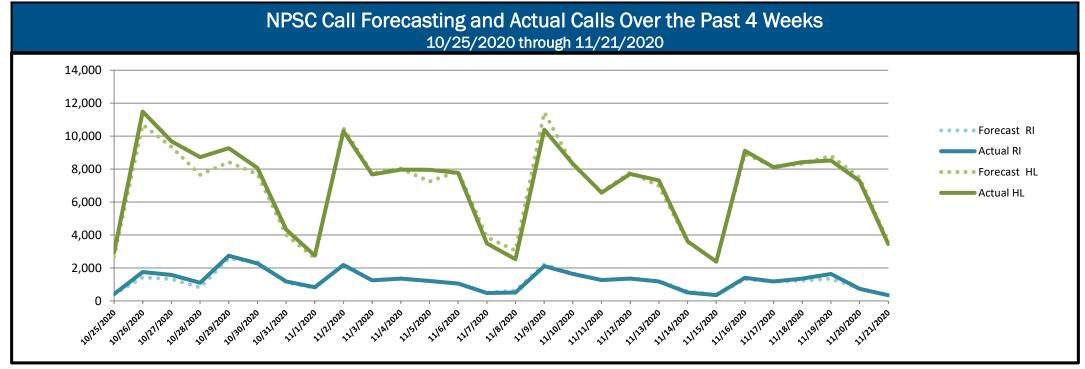
DR	IA Declaration Date	Program End Date	Current # of Households in Direct Housing	
			(Weekly	
			Change)	
4559-LA	8/28/2020	2/28/2022	200 (+51)	
4407-CA	11/12/2018	5/12/2020	195 (-3)	
4399-FL	10/11/2018	4/11/2020	47 (-3)	
4339-PR	9/20/2017	9/20/2019	1 (0)	
4332-TX	8/25/2017	8/25/2019	10 (0)	





NPSC Call Activity

NPSC Call Activity in the Past Week 11/15/2020 through 11/21/2020						
Call Type	Projected Calls	Actual Calls				
Registration Intake:	6,547	7,027				
Helpline:	47,661	47,296				
Combined:	54,208	54,323				






Individual Assistance Activity

IHP Approved per Category in the Past 2 Weeks – 11/09/2020 through 11/23/2020







Helping people before, during, and after disasters.