FEMA National Watch Center Daily Operations Briefing Tuesday, December 20, 2020

Tuesday, December 29, 2020 8:30 a.m. ET

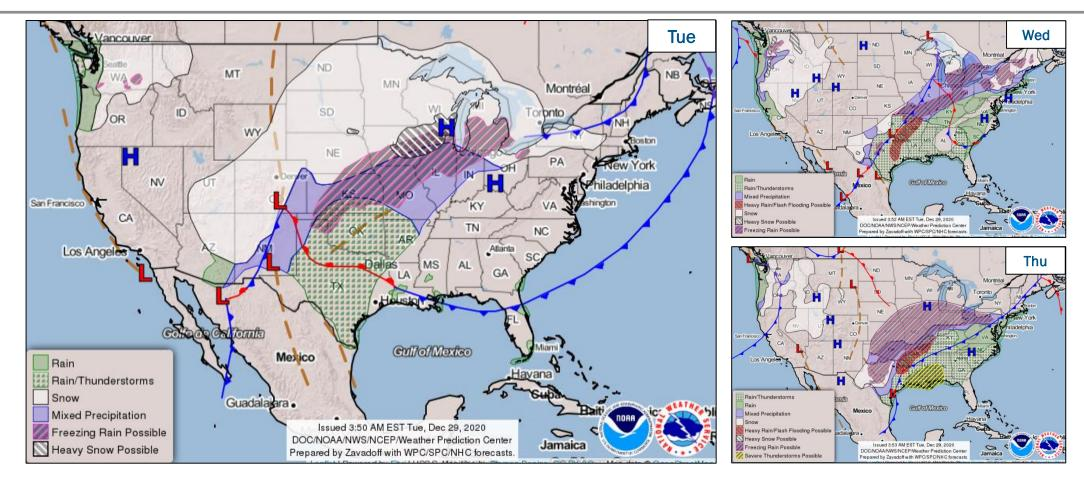


National Current Ops / Monitoring

New Significant Incidents/Ongoing Ops: - COVID-19	 Hazard Monitoring: Heavy snow - IA, WI, and MI Rain/freezing rain - Central Plains into Midwest Heavy snow - Cascades and Northern Intermountain Region
 Disaster Declaration Activity: No activity this period 	 Event Monitoring: Nothing significant to report

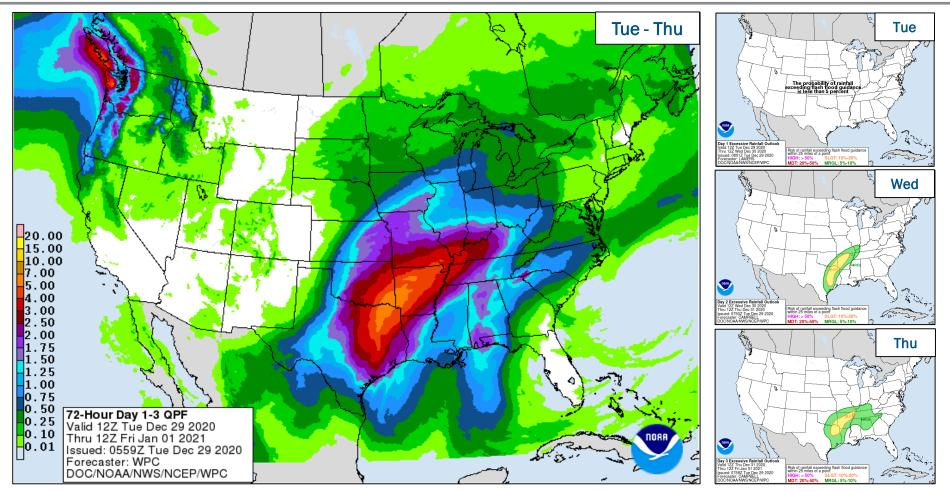


National Weather Forecast



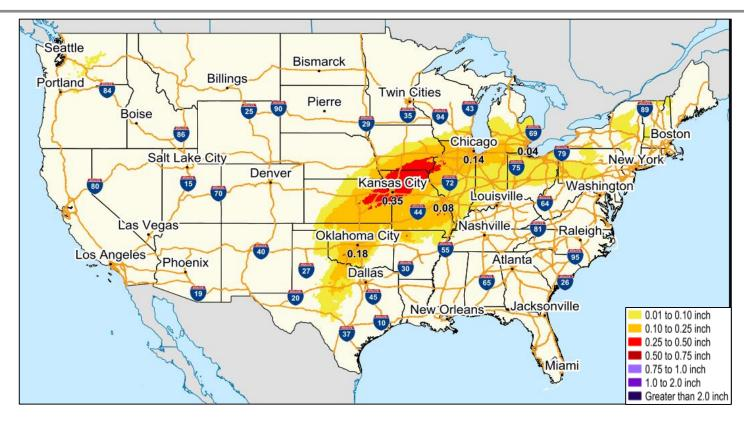


Precipitation & Excessive Rainfall



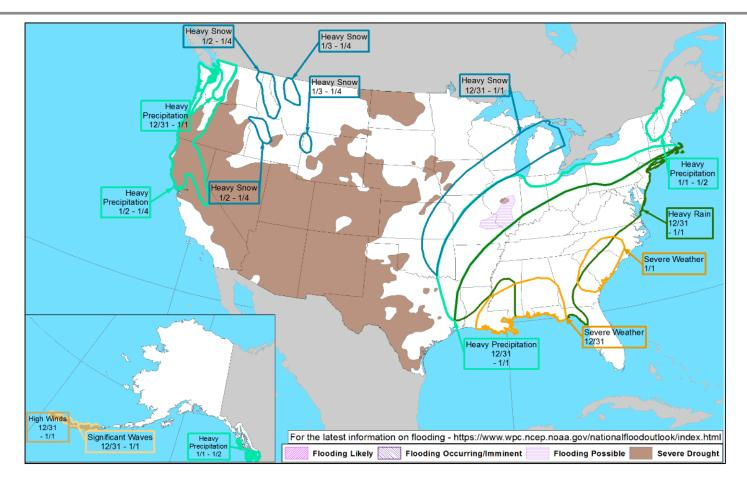


Ice Accumulation Forecast





Hazards Outlook – Dec 31–Jan 4




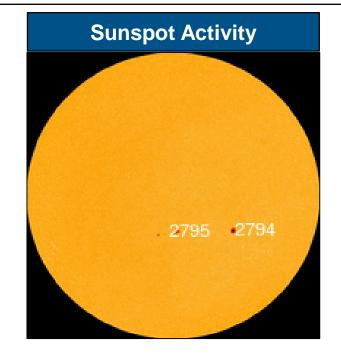


Space Weather Outlook

	Space Weather Activity	Geomagnetic Storms	Solar Radiation	Radio Blackouts			
Past 24 Hours	None	None	None	None			
Next 24 Hours	None	None	None	None			
For further information on NOAA Space Weather Scales refer to: http://www.swpc.noaa.gov/noaa-scales-explanation							

For further information on Sunspot Activity refer to: https://www.swpc.noaa.gov/phenomena/sunspotssolar-cycle







Joint Preliminary Damage Assessments

Region	State / Location	Event	IA	Number of	Stort End	
			PA	Requested	Complete	Start – End
IV	NC	Tropical Cyclone Eta	IA	0	0	N/A
IV NC	NC	Nov 12-19	PA	15	0	12/9 - TBD

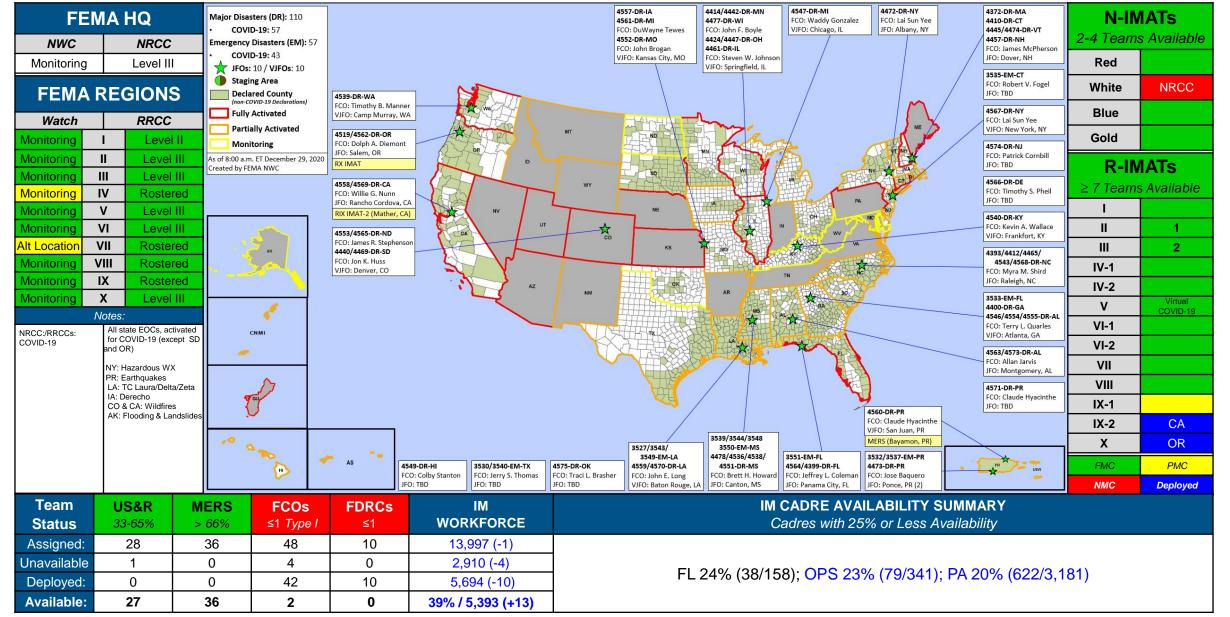


Declaration Requests in Process – 12

State / Tribe / Territory – Incident Description	Туре	IA	PA	HM	Requested
Poarch Band of Creek Indians – COVID-19 Pandemic	DR	Х	Х		5/15
WA – Wildfires and Straight-Line Winds	DR	Х	X	Х	9/16
CT – Tropical Storm Isaias	DR		X	Х	9/30
TX – Hurricane Hanna	DR		X	Х	9/30
UT – Severe Storm and Straight-line Winds	DR		X	Х	10/7
MD – Tropical Storm Isaias (Appeal)	DR		X	Х	11/12
LA – Hurricane Zeta	DR	Х	X	Х	11/24
MS – Hurricane Zeta	DR	Х	X	Х	11/24
GA – Hurricane Zeta	DR		X	Х	11/18
Navajo Nation – COVID-19 Pandemic	DR	Х	Х	Х	12/3
CO – Wildfires	DR	Х	Х	Х	12/21
TN – Explosion	EM		Х		12/26



FEMA Common Operating Picture

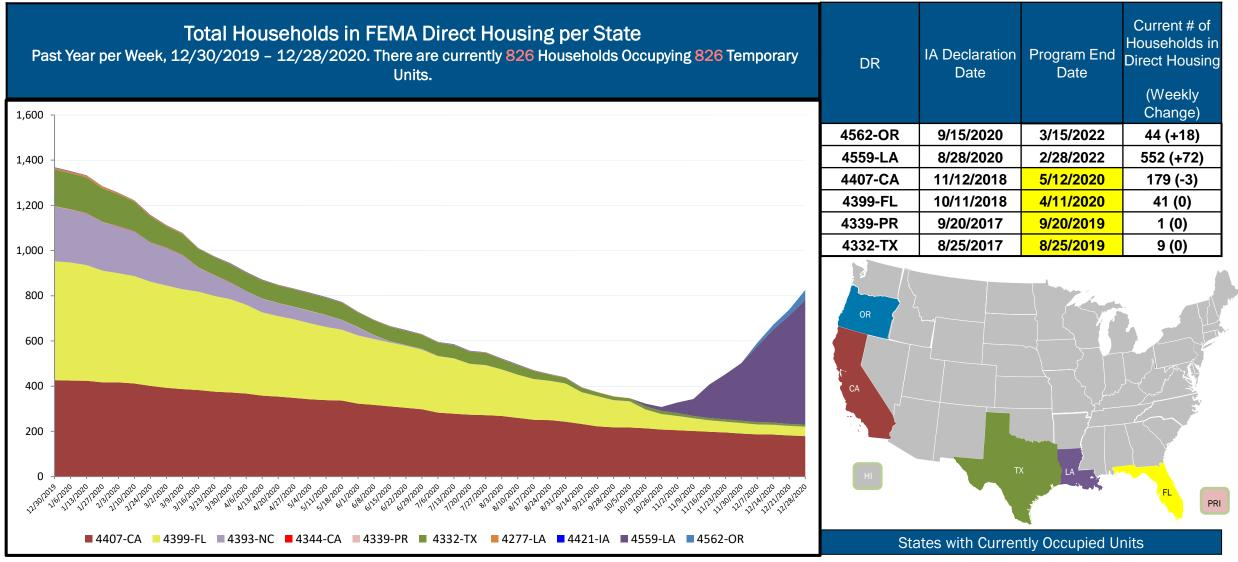


Public Assistance Grant Program

					A Project Wo	of 12/2	_					
	Emergei	ncy Work		Permanent Work								
PA Category	A - Debris Removal	B - Protective Measures	C - Roads & Bridges	D - Water Control Facilities	E - Public Buildings	F-P	ublic Utilities	G - Recreational or Other	H - Fire Management	Z - State Management	Total	
Number Of PWs Obligated	13	115	137	4	29		15	20	0	30	363	
Federal Share Obligated	\$2,875,555	\$64,047,920	\$35,050,052	\$296,598	\$28,347,355		\$758,440	\$9,975,123	\$0	\$9,175,631.95	\$150,526,675.94	
Public Assistance Obligated per Category 12/14/2020 through 12/28/2020						COVID-19 for 2020 as of 12/28/20						
\$250,000,000				7 - State	Management	Total Public Assistance Obligated: \$7,127,572,519.00					9.00	
\$200,000,000				Z - State Management				This weeks PA Highlights				
\$150,000,000				G - Recreational or Other			 In 4339-PR \$28 Million obligated for Category E – Public Building In 4480-NY 					
\$100,000,000				E - Public	r Buildings r Control Facilities	 \$19 Million obligated for Category B – Protectiv Measures 					tive	
\$50,000,000				C - Roads	s & Bridges		 In 4332-TX \$9 Million obligated for Category B – Protect 					
\$0				B - Prote	ctive Measures			59 Million obligat	ted for Catego	ry B – Protect	ive Measures	
	Last We \$237,183,		his Week 50,526,676	A - Debri	is Removal							



Direct Housing

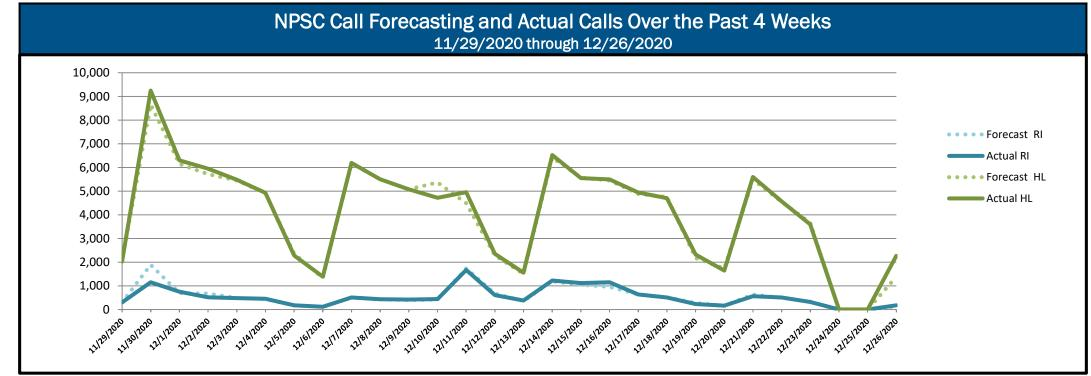




National Watch Center

NPSC Call Activity

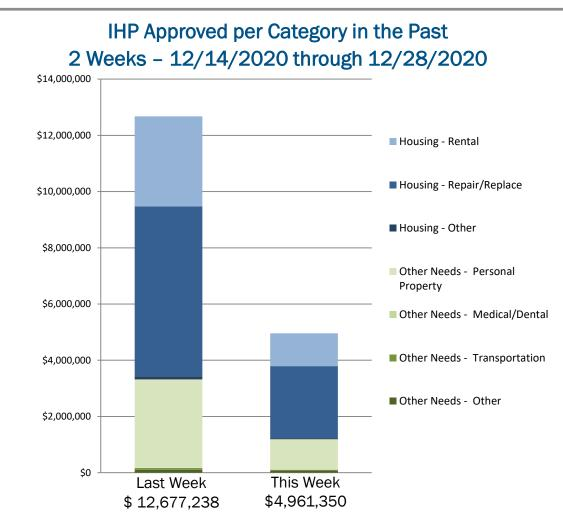
NPSC Call Activity in the Past Week 12/20/2020 through 12/26/2020						
Call Type	Projected Calls	Actual Calls				
Registration Intake:	1,731	1,722				
Helpline:	16,816	17,656				
Combined:	18,547	19,378				





National Watch Center

Individual Assistance Activity





National Watch Center



Helping people before, during, and after disasters.

Click here to subscribe to this briefing