FEMA National Watch Center

Daily Operations Briefing

Monday, April 5, 2021 8:30 a.m. ET

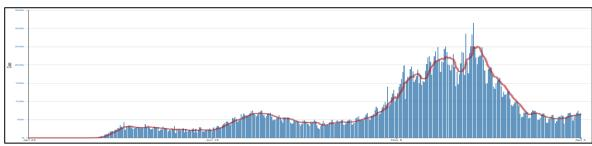


National Current Ops / Monitoring

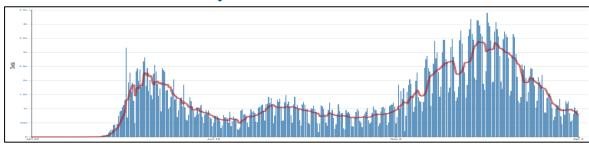
New Significant Incidents / Ongoing Ops: COVID-19	Hazard Monitoring: Severe Thunderstorms possible – Upper Mississippi Valley Critical Fire Weather – Arizona
Disaster Declaration Activity: None	 Event Monitoring: No significant scheduled activities



COVID-19 Weekly Update (CDC data, as of April 4)



Daily Trends of COVID-19 Cases



Daily Trends of COVID-19 Deaths

INPATIENT Beds Osed for COVID-19 Mattents

120K

120K

100K

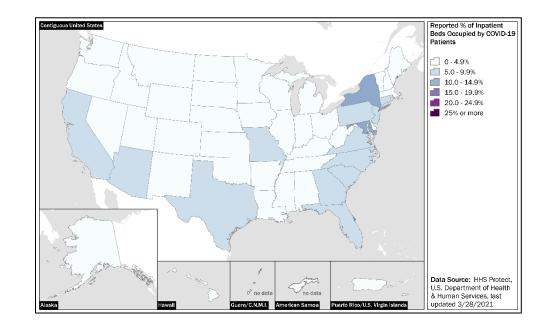
10

National Inpatient Beds Used - COVID-19 Patients

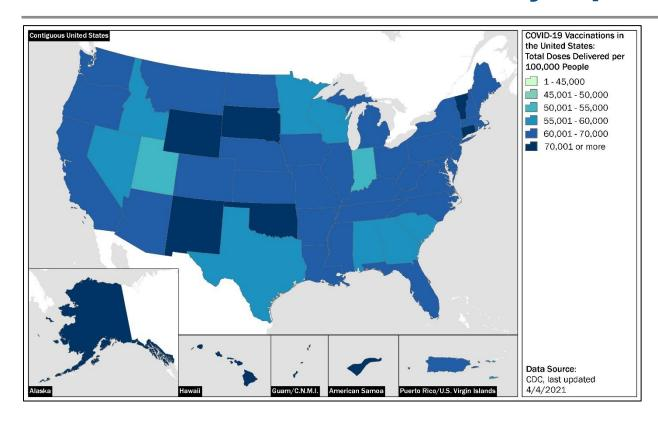


Key Updates:

- U.S. COVID-19 totals:
 - Confirmed Cases: 30,492,334 (+453,971)
 - Confirmed Deaths: 553,681 (+7,537)
- Major Disaster Declarations: 59 Emergency Declarations: 43
- Public Assistance obligated for COVID-19 Response: \$20.8 billion
- FEMA NRCC activated to Level I in support of COVID-19 operations

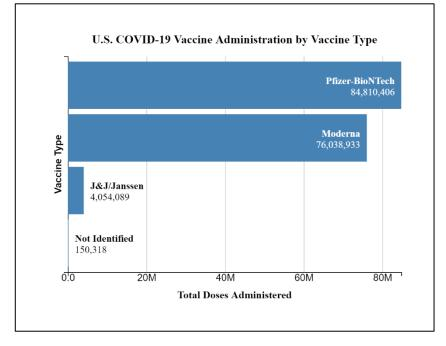


COVID-19 Vaccine Weekly Update (CDC data, as of April 4)



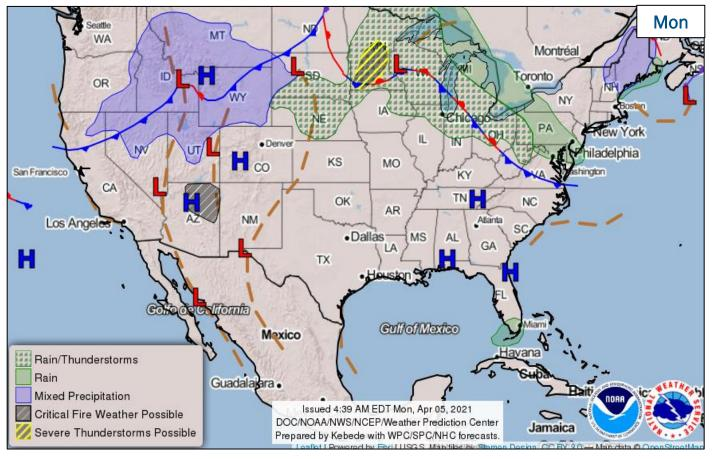
Key Updates:

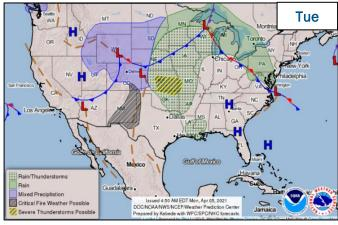
- Total Doses:
 - Delivered: 207,891,295 (+27,244,830)
 - Administered: 165,053,746 (+21,591,055)
 - People Receiving 1 Dose: 106,214,924 (+12,583,761)
 - People Fully Vaccinated: 61,416,536 (+9,822,972)
 - Doses Administered in Long-Term Care Facilities:
 - 7,742,126 (+26,203)
- Federally-Supported Sites (CVCs): 1,379 (+313)

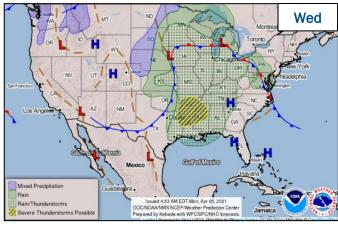




National Weather Forecast

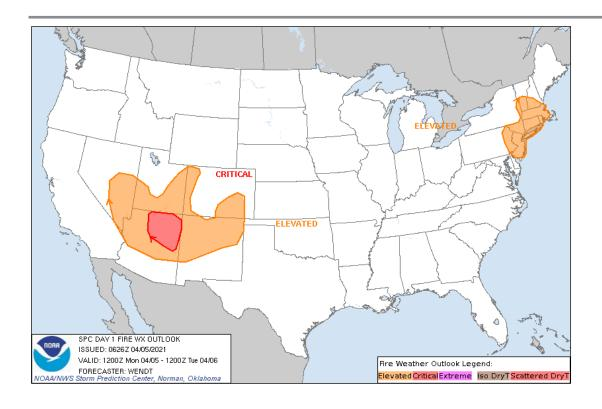


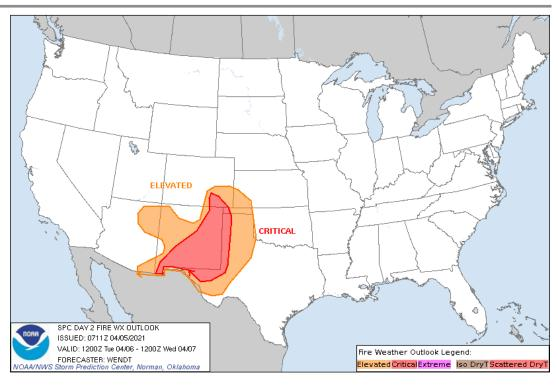






Fire Weather Outlook

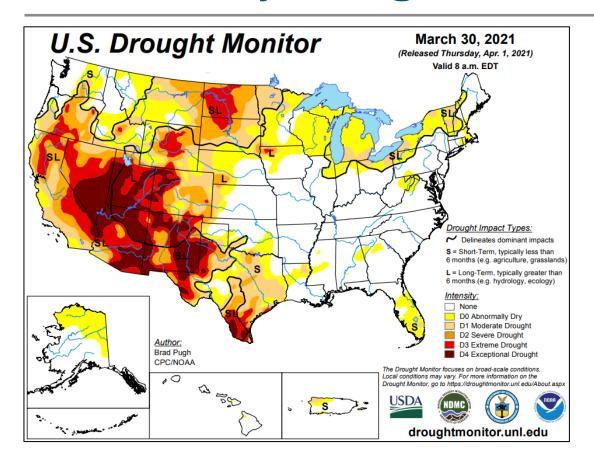


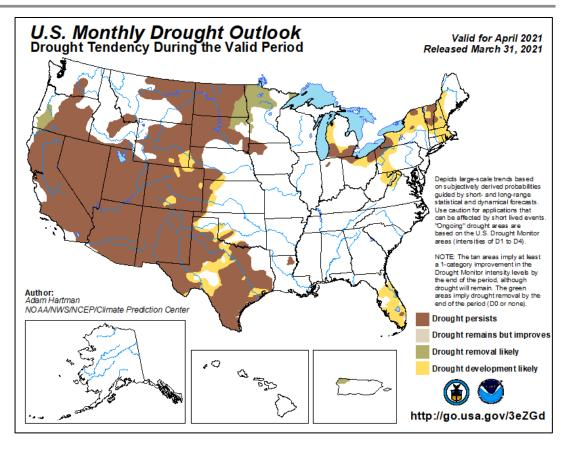


Today



U.S. Monthly Drought Outlook







Joint Preliminary Damage Assessments

Region State / Location	Frank	IA	Number of C	Chaut Fund		
	Location	Event		Requested	Complete	Start – End
VA		Severe Winter Storms	IA	N/A	N/A	N/A
		Feb 8-20	PA	40	4	3/22 - TBD
		Severe Winter Storms	IA	N/A	N/A	N/A
WV	Feb 11-14	PA	5	1	3/24 – TBD	
MS	Severe Winter Weather	IA	N/A	N/A	N/A	
	Feb 11-19	PA	33 & 1 Tribe	20 & 1Tribe	3/9 – TBD	
IV	Severe Flooding		IA	9	9	3/6 - 3/21
IV KY	Feb 26 and continuing	PA	42	21	3/22 – TBD	
GA	Severe Storms and Tornadoes	IA	1	0	4/6 – TBD	
	Mar 25-26	PA	8	0	4/6 – TBD	
IX	IV III	Severe Weather, Flooding, and Landslides	IA	2	2	3/22 - 3/23
	ПІ	HI Mar 8-15	PA	3	0	TBD

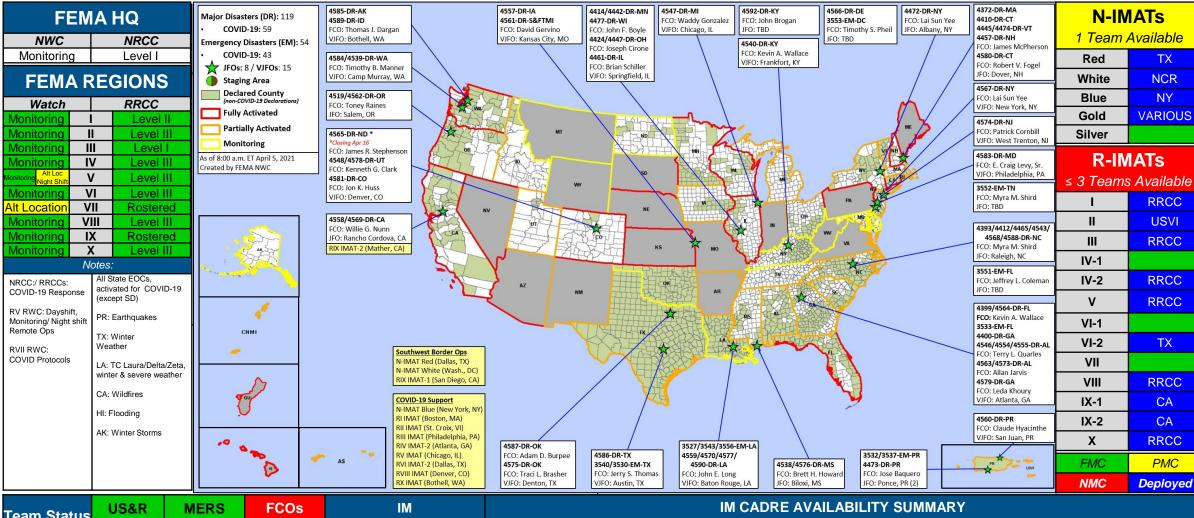


Declaration Requests in Process - 3

State / Tribe / Territory - Incident Description	Туре	IA	PA	НМ	Requested
WA – Severe Storms, Straight-Line Winds, Flooding, Landslides, and Mudslides	DR		Х	Х	3/12
NJ – Severe Winter Storm and Snowstorm	DR		Х	Х	3/29
TN - Severe Winter Storm	DR		Х	X	4/1



FEMA Common Operating Picture



Team Status	US&R >66%	MERS > 66%	FCOs ≤1 <i>Type I</i>	IM WORKFORCE
Assigned:	28	36	52	13,705
Unavailable	1	0	0	2,826 (-26)
Deployed:	0	0	51	8,061 (-1)
Available:	27	36	1	21% / 2,821 (-33)

Cadres with 25% or Less Availability

CVR 3% (3/92); DFTO 22% (26/121); DI 6% (4/63); EA 19% (85/458); EHP 15% (110/712); FL 16% (26/165); HM 18% (218/1,229); HR 14% (28/206); IA 22% (539/2,444); IT 18% (111/613); LOG 17% (238/1,429); NDRS 21% (54/257); OPS 11% (37/350); PA 15% (430/2,809); PLAN 11% (50/460); SAF 16% (10/62); SEC 11% (13/119)



Helping people before, during, and after disasters.