FEMA National Watch Center

Daily Operations Briefing

Friday, April 16, 2021 8:30 a.m. ET

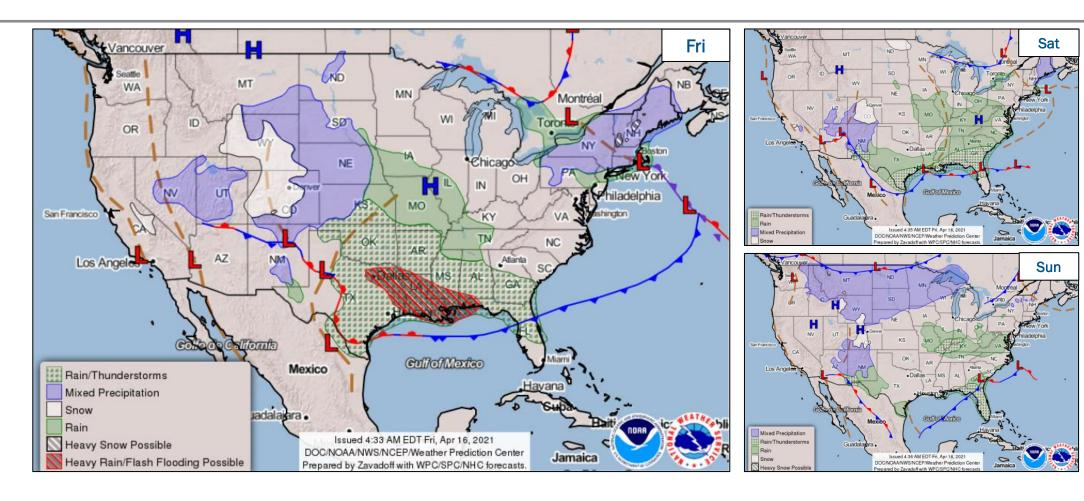


National Current Ops / Monitoring

New Significant Incidents / Ongoing Ops: COVID-19	Hazard Monitoring: Heavy rain and flash flooding possible – Southern Plains to Lower Mississippi Valley
Disaster Declaration Activity: Request: Major Disaster Declaration – AL	Event Monitoring: Presidential Address to Joint Session of Congress

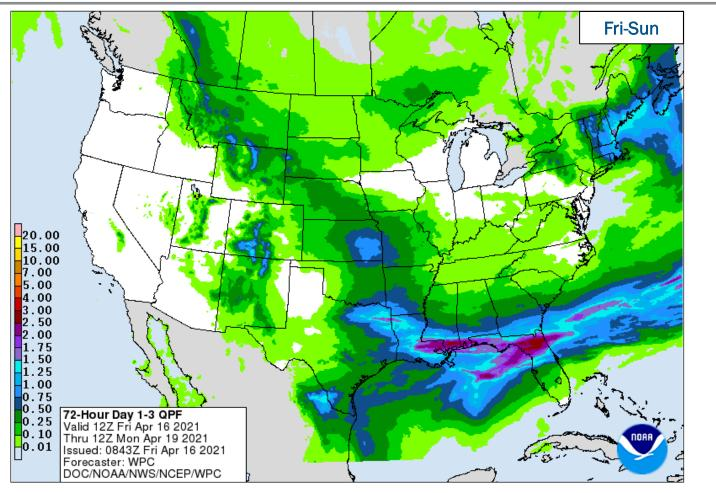


National Weather Forecast

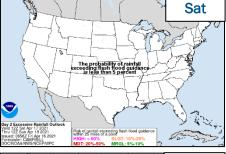


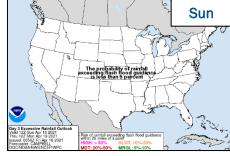


Precipitation & Excessive Rainfall



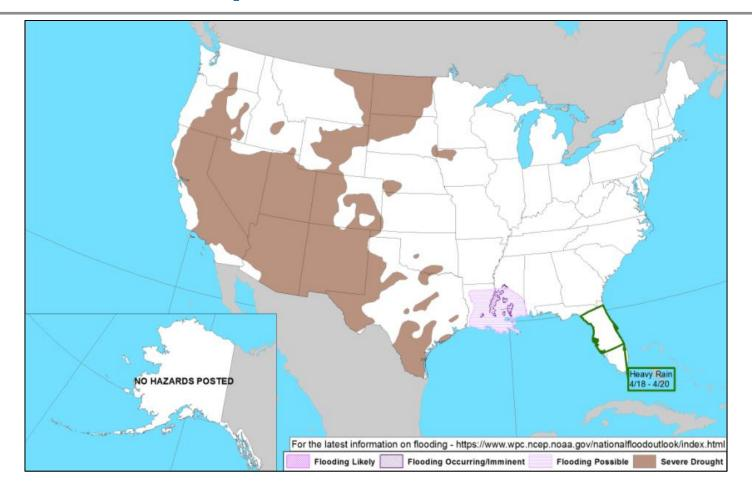








Hazards Outlook – Apr 18-22





Joint Preliminary Damage Assessments

Region State / Location	State /	Event	IA	Number of C	ounties	Chart Fad
	Location		PA	Requested	Complete	Start – End
III VA	Severe Winter Storms	IA	0	0	N/A	
	VA	Feb 8-20	PA	41	37	3/22 – TBD
	WV	Flooding Event	IA	4	0	4/14- TBD
		Feb 27 – Mar 4	PA	6	1 (+1)	4/12 - TBD
IV TN	Severe Flooding	IA	9	9	3/6 - 3/19	
	Νĭ	Feb 26 and continuing	PA	47	25	3/22 - TBD
	TN Severe Storms, Tornadoes, Wind, Flash Flooding, and River Flooding Mar 27-28	Severe Storms, Tornadoes, Wind, Flash Flooding, and River Flooding	IA	2	0	4/12 - TBD
		PA	16	0	4/12 - TBD	



Declaration Request - Alabama

Declaration Type: Major Disaster Declaration Request – AL

Date Requested: April 15

Incident: Severe Storm, Straight-line Winds, and Tornadoes

Incident Period: March 25-26

Requesting:

IA: 8 counties

Hazard Mitigation: Statewide





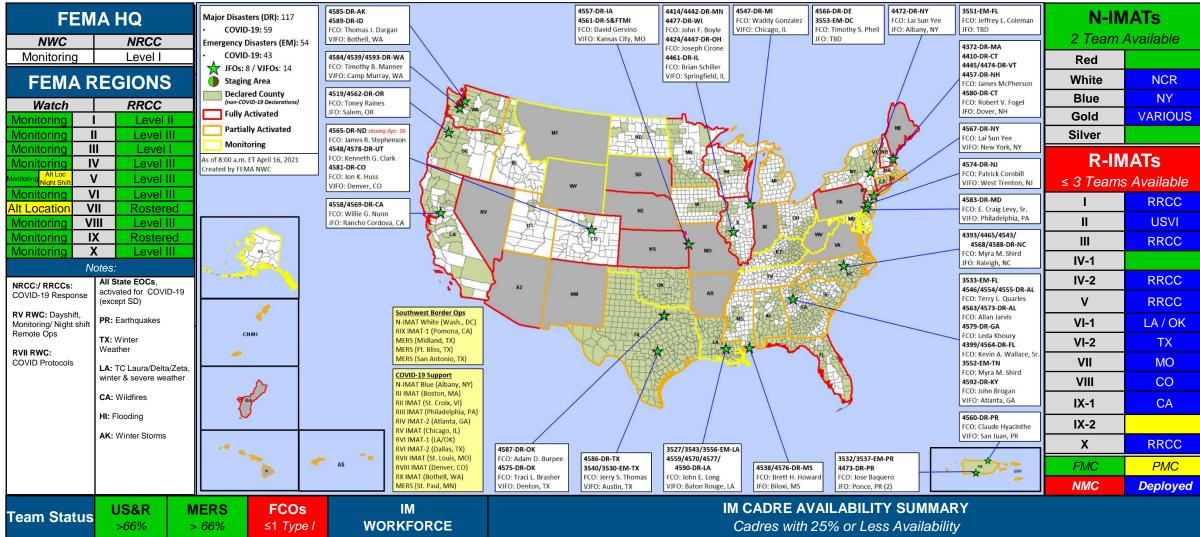


Declaration Requests in Process - 7

State / Tribe / Territory - Incident Description		IA	PA	НМ	Requested
NJ - Severe Winter Storm and Snowstorm	DR		Х	Х	3/29
TN - Severe Winter Storm	DR		Х	Х	4/1
KY – Severe Storms, Flooding, Landslides, and Mudslides	DR	Χ	Х	Х	4/6
OR – Severe Winter Storm	DR		Х	Х	4/7
WV - Severe Winter Storm	DR		Х	Х	4/12
MS – Severe Winter Storm	DR		Χ	Х	4/13
AL – Severe Storm, Straight-line Winds, and Tornadoes	DR	X		X	4/15



FEMA Common Operating Picture



Team Status	US&R >66%	MERS > 66%	FCOs ≤1 <i>Type I</i>	IM Workforce
Assigned:	28	36	52	13,635 (-9)
Unavailable	1	0	0	2,743 (-17)
Deployed:	0	1	51	7,993 (+46)
Available:	27	35	1	21% / 2,899 (-38)

CVR 4% (4/93); DFTO 19% (23/120); DI 13% (8/63); EA 19% (88/457); EHP 18% (126/698); FL 14% (22/152); HM 18% (218/1,223); HR 16% (33/206); IA 25% (608/2,454); IT 20% (125/612); LOG 18% (252/1,428); NDRS 20% (53/259); OPS 9% (31/357); PA 14% (399/2,769); PLAN 12% (54/458); SAF 13% (8/62); SEC 14% (17/118)



Helping people before, during, and after disasters.