#### **FEMA National Watch Center**

# Daily Operations Briefing

Sunday, April 18, 2021 8:30 a.m. ET

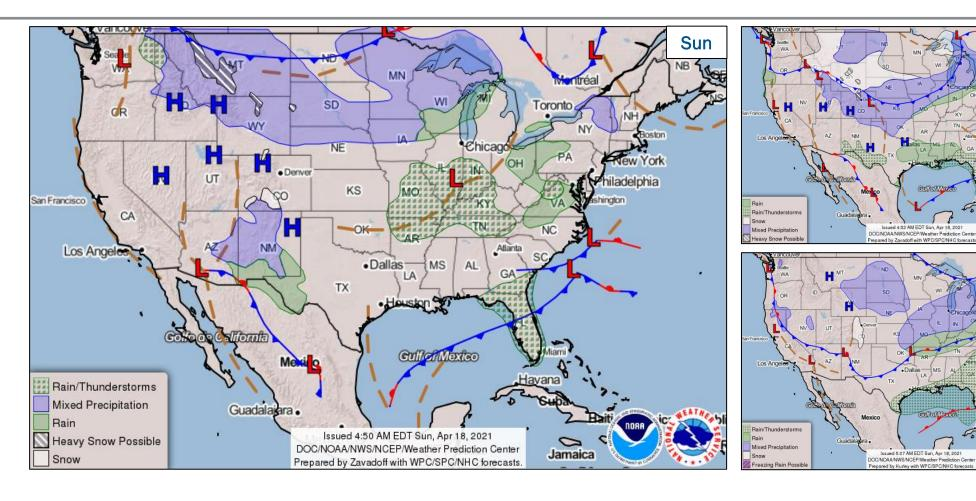


## **National Current Ops / Monitoring**

New Significant Incidents / Ongoing Ops:  COVID-19	Hazard Monitoring:  Rain and Thunderstorms possible – Northern Rockies, Lower/Middle Mississippi, Ohio, Tennessee valleys, the Mid-Atlantic, and Southeast Heavy Snow possible – Northern and Central Rockies and Northern Plains
Disaster Declaration Activity:  None	Event Monitoring:  Presidential Address to Joint Session of Congress



#### **National Weather Forecast**

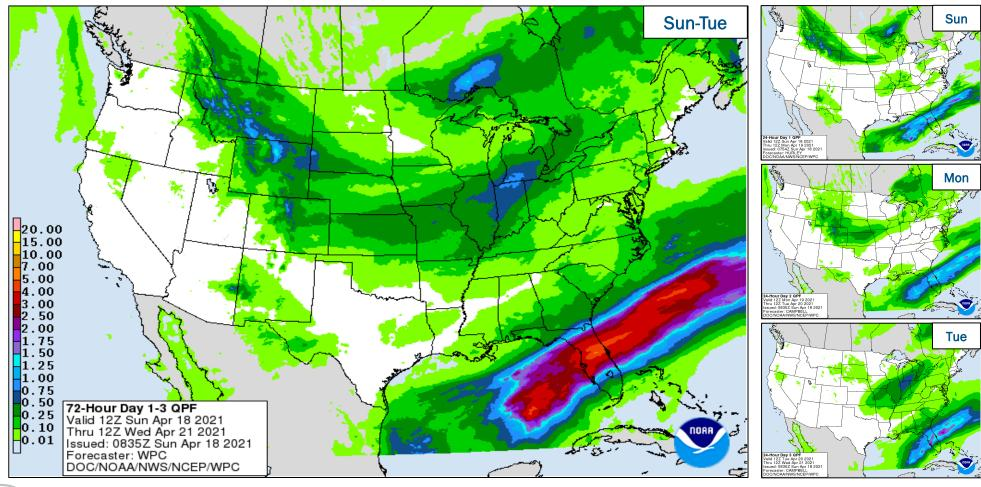




Mon

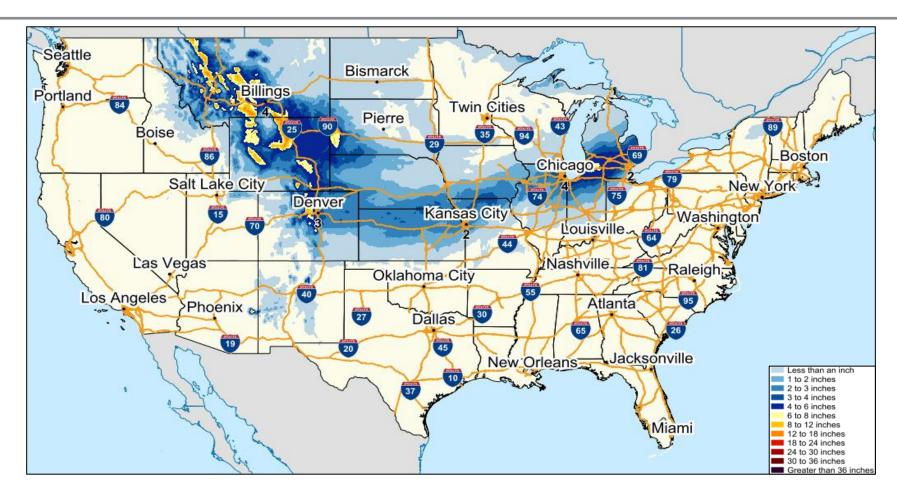
Tue

## **Precipitation Forecast**



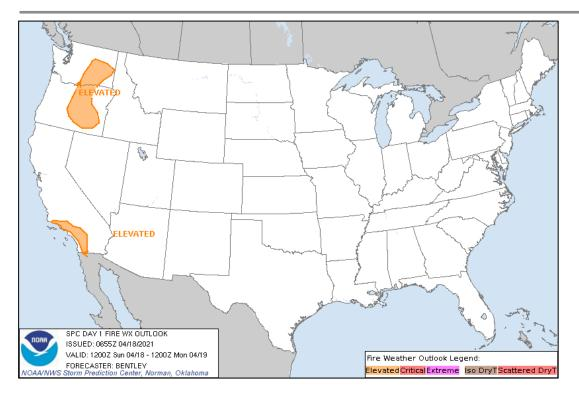


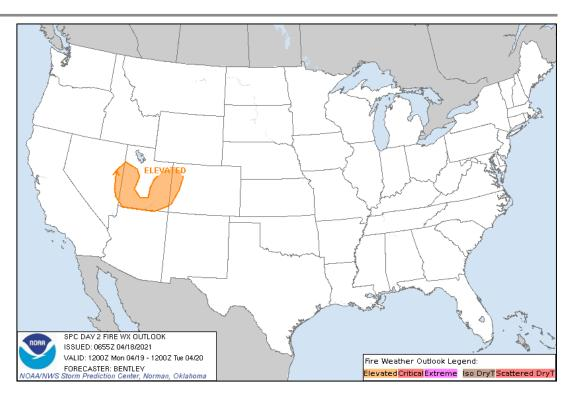
#### **Forecast Snowfall**





#### **Fire Weather Outlook**

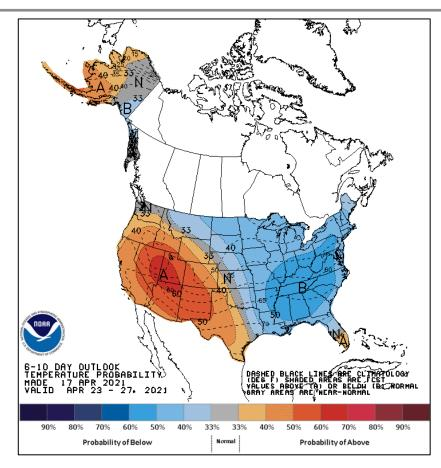




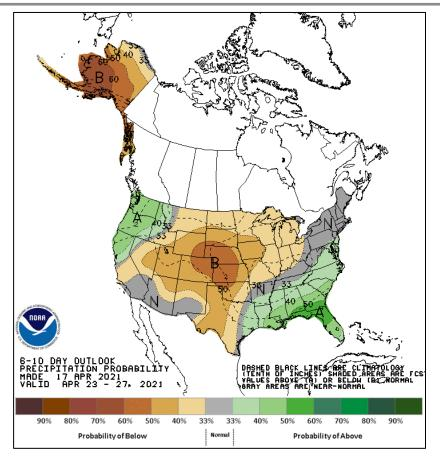
Today
Tomorrow



## Long Range Outlooks - Apr 23-27



6-10 Day Temperature Probability



6-10 Day Precipitation Probability



## **Joint Preliminary Damage Assessments**

RAGION	State /	Event	IA	Number of Counties		Ctort End
	Location		PA	Requested	Complete	Start – End
III WV	Severe Winter Storms	IA	0	0	N/A	
	VA	Feb 8-20	PA	41	37	3/22 - TBD
	\A/\ /	Flooding Event	IA	4	0	4/14 - TBD
	VVV	Feb 27 – Mar 4	PA	6	1	4/12 - TBD
IV	TN	Severe Storms, Tornadoes, Wind, Flash Flooding, and River Flooding		3	0	4/12 - TBD
		Mar 27-28	PA	16	0	4/12 - TBD

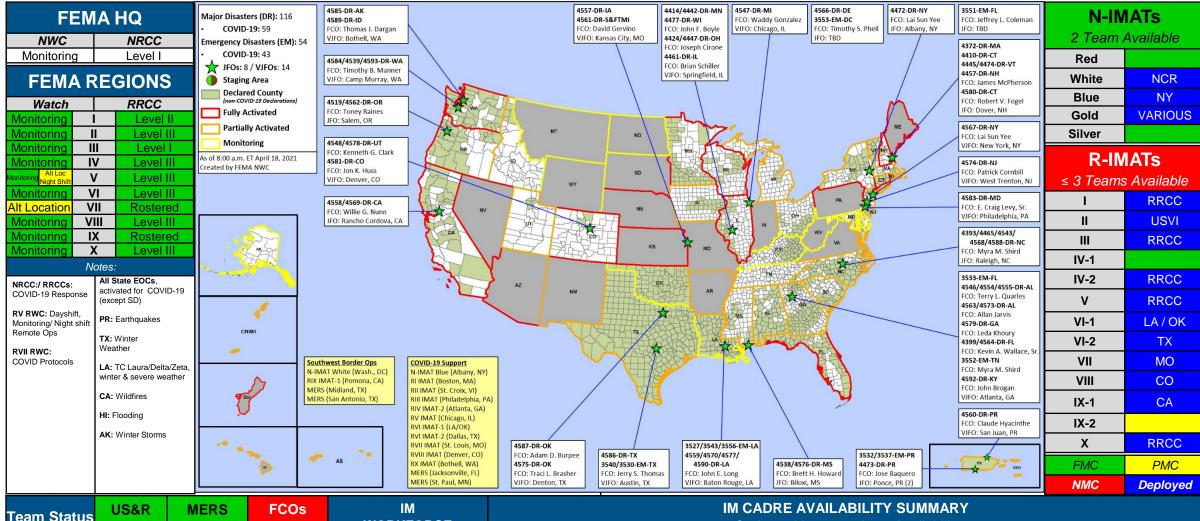


## **Declaration Requests in Process - 9**

State / Tribe / Territory - Incident Description	Туре	IA	PA	НМ	Requested
NJ - Severe Winter Storm and Snowstorm	DR		Х	Х	3/29
TN - Severe Winter Storm	DR		Х	Х	4/1
KY – Severe Storms, Flooding, Landslides, and Mudslides	DR	Χ	Х	Х	4/6
OR - Severe Winter Storm	DR		Х	Х	4/7
WV - Severe Winter Storm	DR		Х	Х	4/12
MS – Severe Winter Storm	DR		Χ	Х	4/13
AL – Severe Storm, Straight-line Winds, and Tornadoes	DR	Χ		Х	4/15
VA - Severe Ice Storms	DR		Х	Х	4/15
GA – Severe Storm and Tornadoes	DR	Χ	Х	Х	4/16



### **FEMA Common Operating Picture**



Team Status	US&R >66%	MERS > 66%	<b>FCOs</b> ≤1 <i>Type I</i>	IM Workforce
Assigned:	28	36	52	13,639
Unavailable	1	0	0	2,746 (+2)
Deployed:	0	1	51	7,945 (-25)
Available:	27	35	1	22% (+1%) / 2,948 (+23)

Cadres with 25% or Less Availability

CVR 9% (8/93); DFTO 19% (23/120); DI 10% (6/63); EA 21% (96/457); EHP 18% (127/699); FL 15% (23/152); HM 18% (220/1,222); HR 17% (36/206); IT 21% (129/612); LOG 18% (261/1,427); NDRS 21% (55/258); OPS 10% (36/357); PA 14% (398/2,774); PLAN 11% (53/462); SAF 18% (11/62); SEC 15% (18/118)



Helping people before, during, and after disasters.