#### **FEMA National Watch Center**

# Daily Operations Briefing

Thursday, April 22, 2021 8:30 a.m. ET

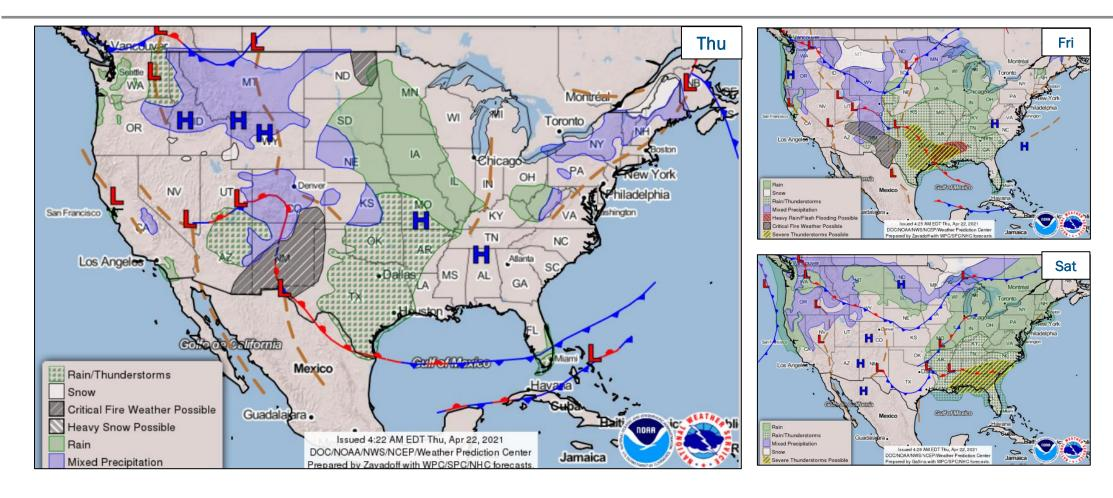


### **National Current Ops / Monitoring**

| New Significant Incidents / Ongoing Ops:  COVID-19                        | <ul> <li>Hazard Monitoring:</li> <li>Critical fire weather – SW to Southern/Central Plains; Northern Plains</li> </ul> |
|---|--|
| Disaster Declaration Activity:  Approval: Major Disaster Declaration - TN | Event Monitoring:  Presidential Address to Joint Session of Congress   |

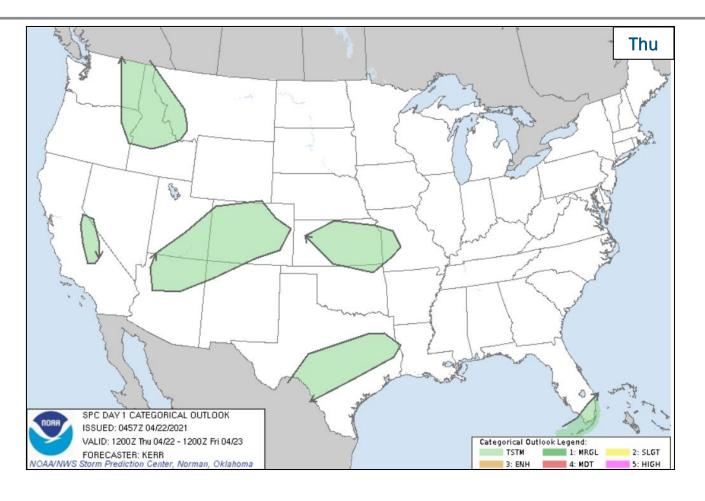


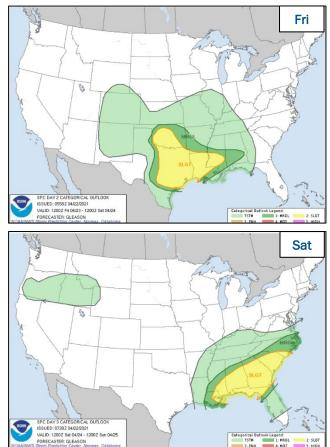
#### **National Weather Forecast**





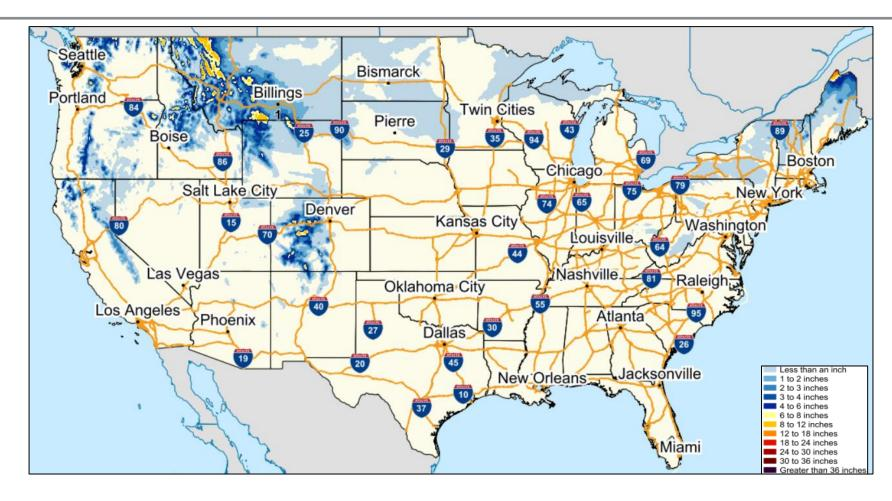
### **Severe Weather Outlook**





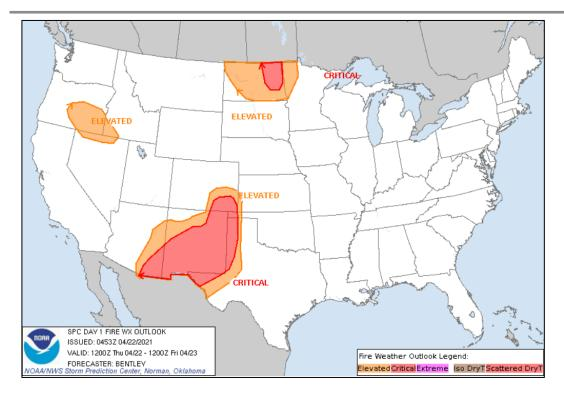


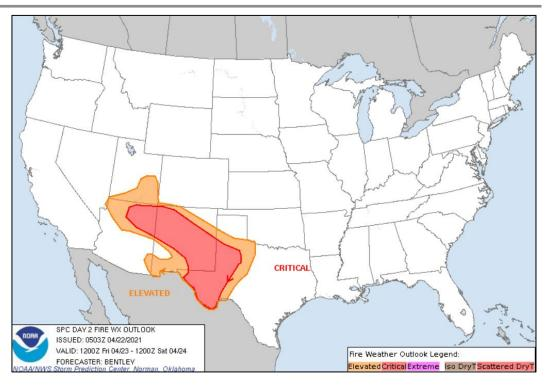
#### **Forecast Snowfall**





### **Fire Weather Outlook**

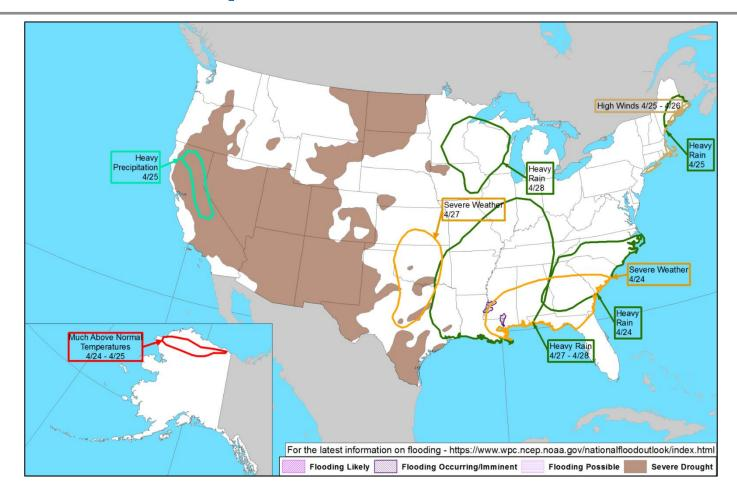




Today
Tomorrow



## Hazards Outlook – Apr 24-28





### **Joint Preliminary Damage Assessments**

| RAGION I | State /  | Event          | IA | Number of C | ounties     | Ctout Food  |
|----------|--|----------------|----|-------------|-------------|-------------|
|          | Location   |                | PA | Requested   | Complete    | Start – End |
| III WV   | Severe Winter Storms   | IA             | 0  | 0           | N/A         |             |
|          | VA   | Feb 8-20       | PA | 41          | 37          | 3/22 - TBD  |
|          | <b>NA/N</b> /  | Flooding Event | IA | 4           | 0           | 4/17 - TBD  |
|          | VV V   | Feb 27 – Mar 4 | PA | 6           | 4           | 4/12 - TBD  |
| IV TN    | Severe Storms, Tornadoes, Wind, Flash Flooding, and River Flooding | IA             | 3  | 3 (+1)      | 4/12 - 4/20 |             |
|          | IIN  | Mar 27-28      | PA | 24 (+1)     | 6 (+6)      | 4/12 - TBD  |
| VIII     | WY   | Winter Storm   | IA | 0           | 0           | N/A         |
|          |  | Mar 13 & 15    | PA | 8           | 0           | 4/15 - TBD  |



### **Declaration Approval – Tennessee**

**Declaration:** Major Disaster Declaration FEMA-4594-DR-TN

Date Requested: April 1

Date Approved: April 21

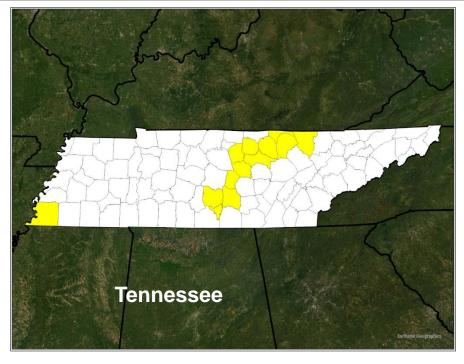
Incident: Severe Winter Storms
Incident Period: Feb 11–19, 2021

#### Provides:

PA: 13 counties

Hazard Mitigation: Statewide

FCO: Myra M. Shird



PA

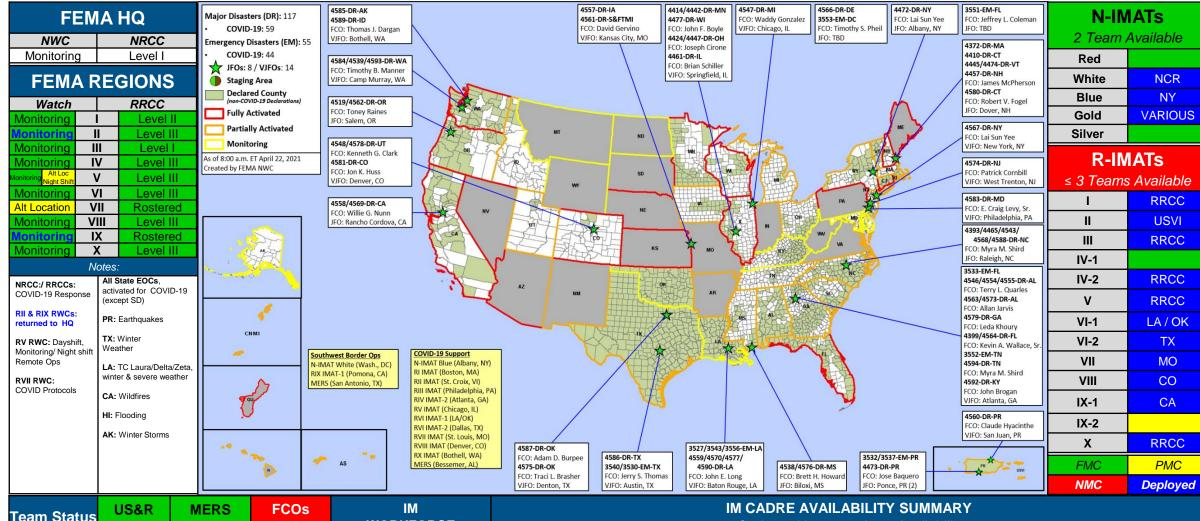


### **Declaration Requests in Process – 9**

| State / Tribe / Territory - Incident Description        | Туре | IA | PA | НМ | Requested |
|---|------|----|----|----|-----------|
| NJ – Severe Winter Storm and Snowstorm                  | DR   |    | Х  | Х  | 3/29      |
| TN – Severe Winter Storm - Approved                     | DR   |    | Х  | Х  | 4/1       |
| KY – Severe Storms, Flooding, Landslides, and Mudslides | DR   | Χ  | Х  | Х  | 4/6       |
| OR – Severe Winter Storm                                | DR   |    | Х  | Х  | 4/7       |
| WV - Severe Winter Storm                                | DR   |    | Х  | Х  | 4/12      |
| MS – Severe Winter Storm                                | DR   |    | Х  | Х  | 4/13      |
| AL – Severe Storm, Straight-line Winds, and Tornadoes   | DR   | Χ  |    | Х  | 4/15      |
| VA - Severe Ice Storm                                   | DR   |    | Х  | Х  | 4/15      |
| GA - Severe Storm and Tornadoes                         | DR   | Х  | Х  | Х  | 4/16      |
| HI - Severe Storms, Flooding, Landslides, and Mudslides | DR   |    | Х  | Х  | 4/19      |



### **FEMA Common Operating Picture**



| Team Status | US&R<br>>66% | <b>MERS</b> > 66% | FCOs<br>≤1 <i>Type I</i> | IM<br>Workforce   |
|-------------|--------------|-------------------|--------------------------|-------------------|
| Assigned:   | 28           | 36                | 52                       | 13,660 (+4)       |
| Unavailable | 1            | 0                 | 0                        | 2,764 (+5)        |
| Deployed:   | 0            | 1                 | 49                       | 7,844 (-22)       |
| Available:  | 27           | 35                | 3                        | 22% / 3,052 (+21) |

Cadres with 25% or Less Availability

CVR 8% (7/93); DFTO 19% (23/120); DI 10% (6/63); EA 21% (94/455); EHP 18% (126/701); FL 15% (23/152) HM 18% (223/1,230); HR 17% (35/207); IT 22% (132/613); LOG 20% (285/1,422); NDRS 19% (50/257); OPS 12% (44/359); PA 15% (406/2,768); PLAN 13% (59/457); SAF 8% (5/62); SEC 15% (18/118)



Helping people before, during, and after disasters.