#### **FEMA National Watch Center**

# Daily Operations Briefing

Friday, May 21, 2021 8:30 a.m. ET



# **National Current Ops / Monitoring**

#### **Hazard Monitoring** New Significant Incidents / Ongoing Ops **Tropical Activity:** COVID-19 Atlantic: Disturbance 1: High (90%) Atlantic: Disturbance 2: Low (40%) Slight Risk of Excessive Rainfall - SE TX and SW LA Critical Fire Weather - Great Basin and Southwest **Disaster Declaration Activity Event Monitoring** None None

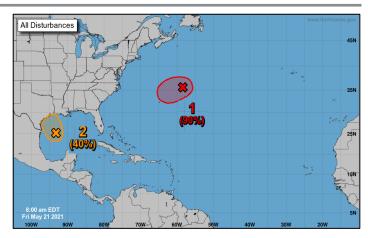


## **Tropical Outlook - Five Day**

Central Pacific Eastern Pacific Atlantic







#### Disturbance #1 (as of 8:00 a.m. ET)

- 450 miles ENE of Bermuda
- Forecast to strengthen
- 48-hour formation chance: High (90%)
- 5-day formation chance: High (90%)

#### Disturbance #2 (as of 8:00 a.m. ET)

- Located over the western Gulf of Mexico
- Conditions are expected to be marginally conductive for some development before moving inland over the northwestern Gulf
- 48-hour formation chance: Low (40%)
- 5-day formation chance: Low (40%)



#### **NOAA** Hurricane Season Outlook

ATLANTIC		I		
AILAIIIIV	AVERAGE	MAY OUTLOOK	AUG OUTLOOK	ACTUAL*
NAMED STORMS	14	13-20		0
HURRICANES	7	6-10		0
MAJOR HURRICANES	3	3-5		0

\*through 20 May



## **NOAA** Hurricane Season Outlook

EAST PACIFIC			
	AVERAGE	MAY OUTLOOK	ACTUAL*
NAMED STORMS	15	12-18	1
HURRICANES	8	5-10	0
MAJOR HURRICANES	4	2-5	0

\*through 20 May



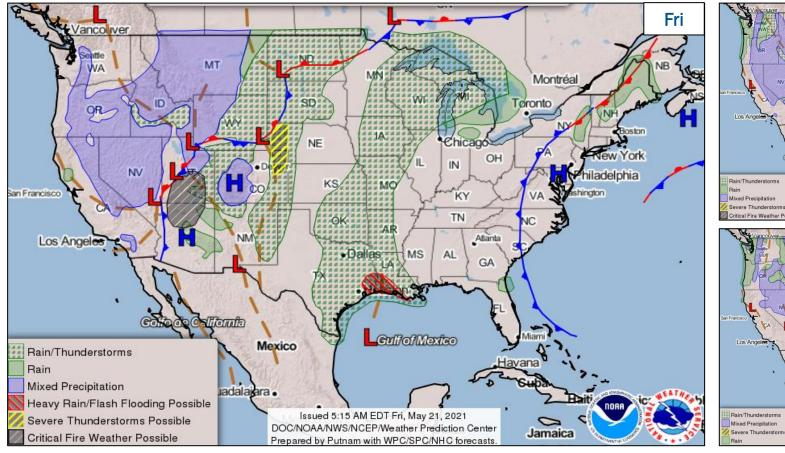
### **NOAA** Hurricane Season Outlook

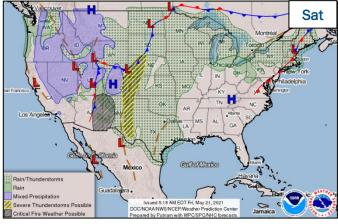
CENTRAL PACIFIC			
CENTRAL PACIFIC	AVERAGE	MAY OUTLOOK	ACTUAL*
NAMED STORMS	4-5	2-5	0

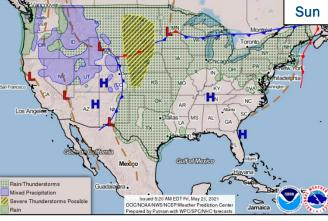
\*through 20 May



#### **National Weather Forecast**

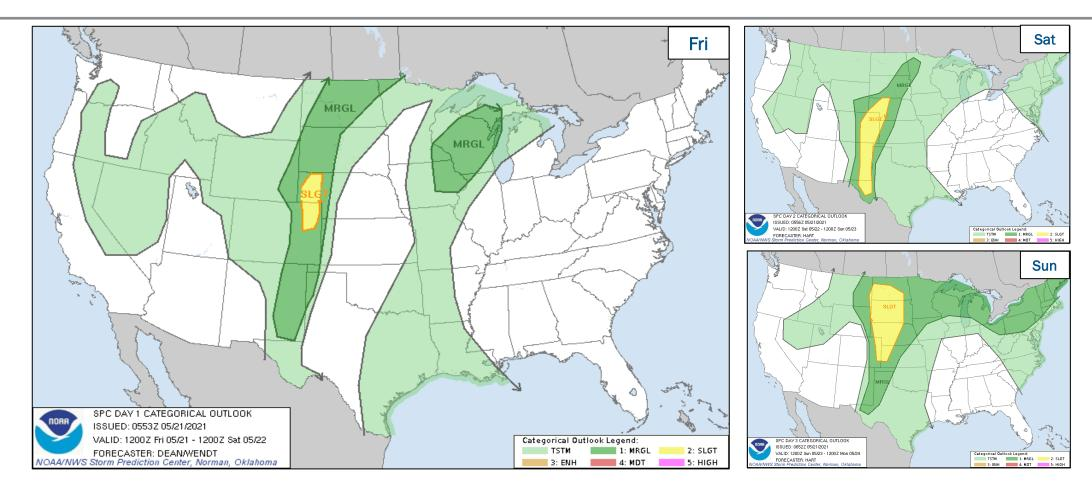






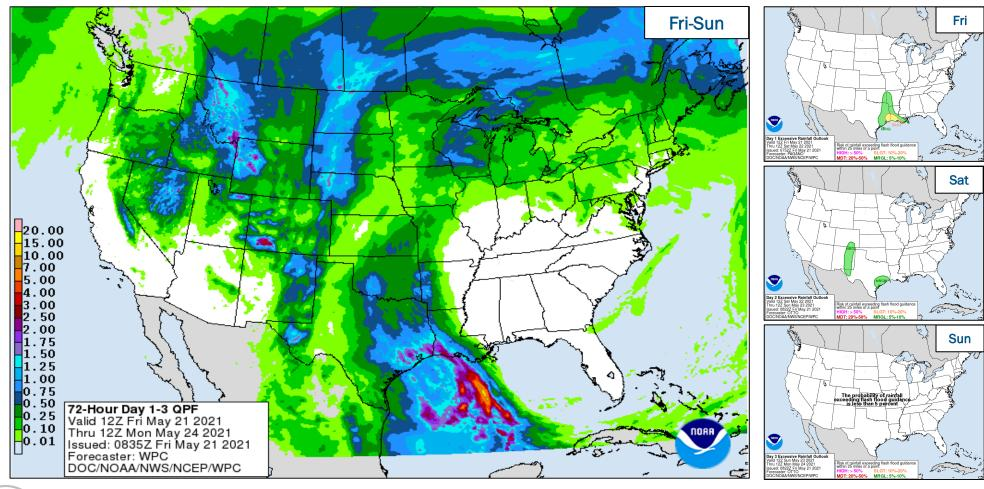


#### **Severe Weather Outlook**



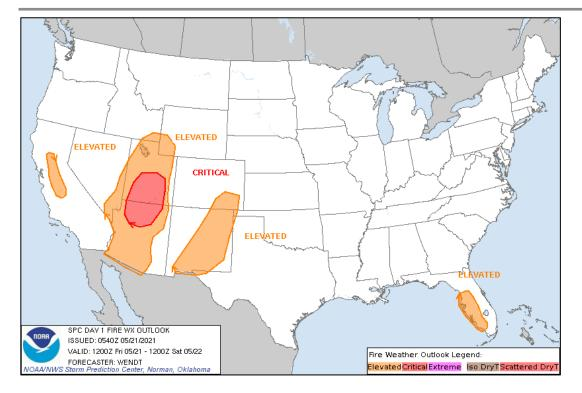


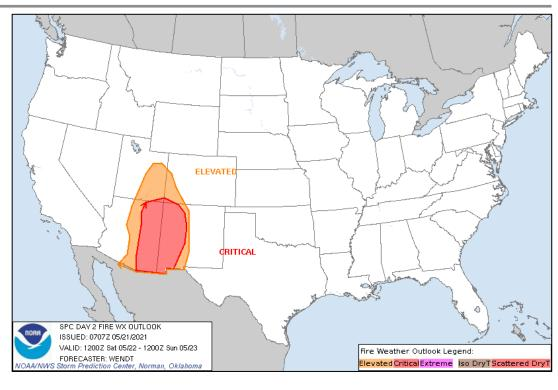
# **Precipitation & Excessive Rainfall**





#### **Fire Weather Outlook**

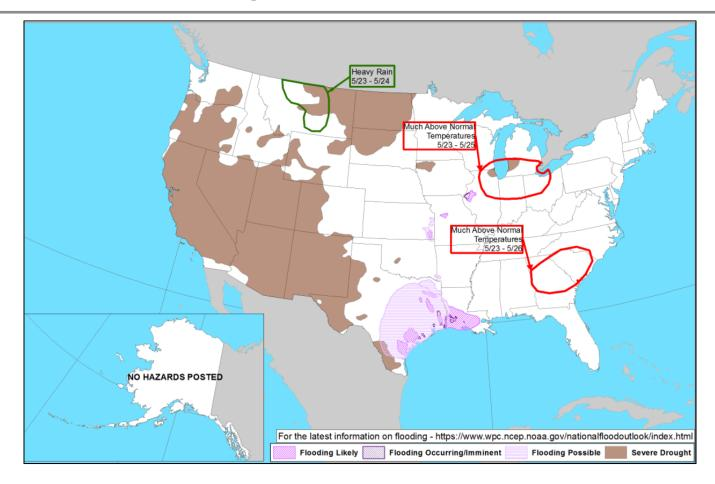




Today
Tomorrow



# Hazards Outlook - May 23-27





# **Joint Preliminary Damage Assessments**

Dogion	Bogion State / Event		IA	Number of Counties		Start – End
Region Location		Event		Requested	Complete	Start - End
	۸D	Severe Winter Weather	IA	0	0	N/A
VI AR		Feb 10-20	PA	17	8	4/20 – TBD
AR	Severe Weather, Tornadoes, and Flooding	IA	0	0	N/A	
	Apr 28-29	PA	13	0	5/19 - TBD	

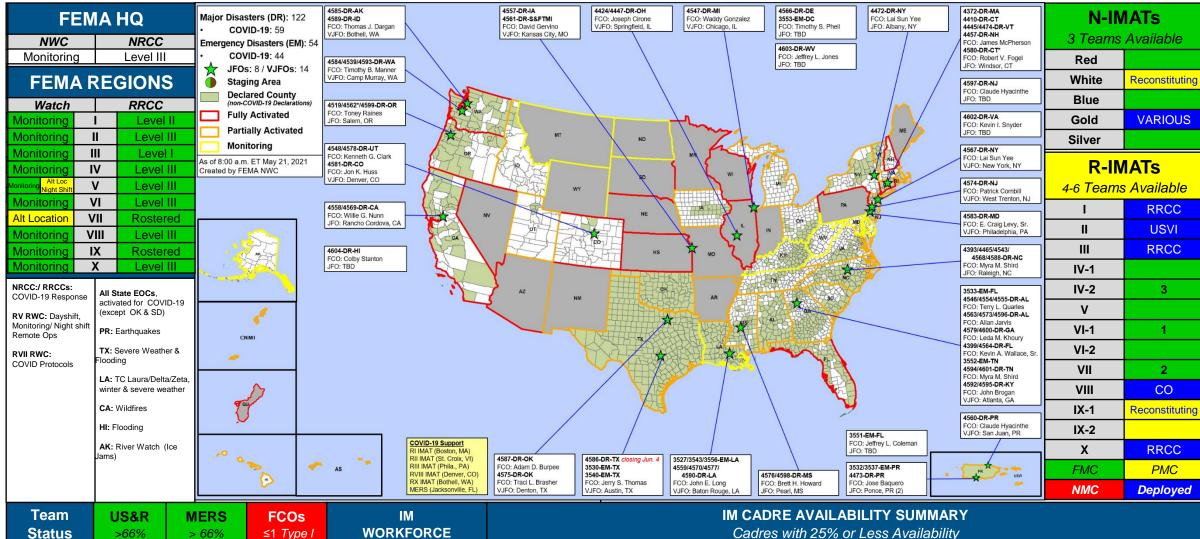


# **Declaration Requests in Process -3**

State / Tribe / Territory – Incident Description	Туре	IA	PA	НМ	Requested
WV – Severe Storms and Flooding	DR	Χ	Х	Х	4/30
WY - Severe Winter Storm and Snowstorm	DR		Х	Х	5/7
TX - Hurricane Hanna - Appeal	DR		Х	Х	5/12



#### **FEMA Common Operating Picture**



Team Status	US&R >66%	<b>MERS</b> > 66%	<b>FCOs</b> ≤1 <i>Type I</i>	IM Workforce
Assigned:	28	36	53	13,720 (+)
Unavailable	1	0	1	2,881 (-2)
Deployed:	0	0	49	7,016 (-10)
Available:	27	36	3	28% / 3.823 (+12)

CVR 13% (12/93); DFTO 25% (30/121); DI 8% (5/63); EA 19% (88/457); EHP 21% (151/725); FL 13% (20/154); FM 25% (57/227); HM 23% (282/1,247); HR 16% (32/205); NDRS 24% (61/255); OPS 13% (45/360); PA 16% (438/2,786); PLAN 13% (59/453); SAF 16% (10/64)



Helping people before, during, and after disasters.