### **FEMA National Watch Center**

# Daily Operations Briefing

Wednesday, May 26, 2021 8:30 a.m. ET



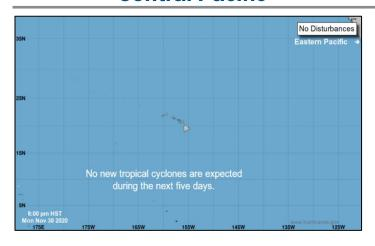
# **National Current Ops / Monitoring**

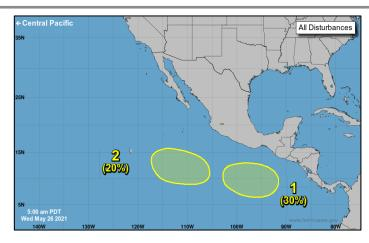
New Significant Incidents / Ongoing Ops  COVID-19	<ul> <li>Hazard Monitoring</li> <li>Tropical Activity:         <ul> <li>Eastern Pacific: Disturbance 1: Low (30%); Disturbance 2: Low (20%)</li> </ul> </li> <li>Severe Thunderstorms – Plains, Central Appalachians to the Northeast</li> <li>Heavy Rains/Flash Flooding – Central Plains</li> </ul>
Disaster Declaration Activity None	Event Monitoring None



## **Tropical Outlook - Five Day**

#### Central Pacific Eastern Pacific







#### Disturbance 1 (as of 8:00 a.m. ET)

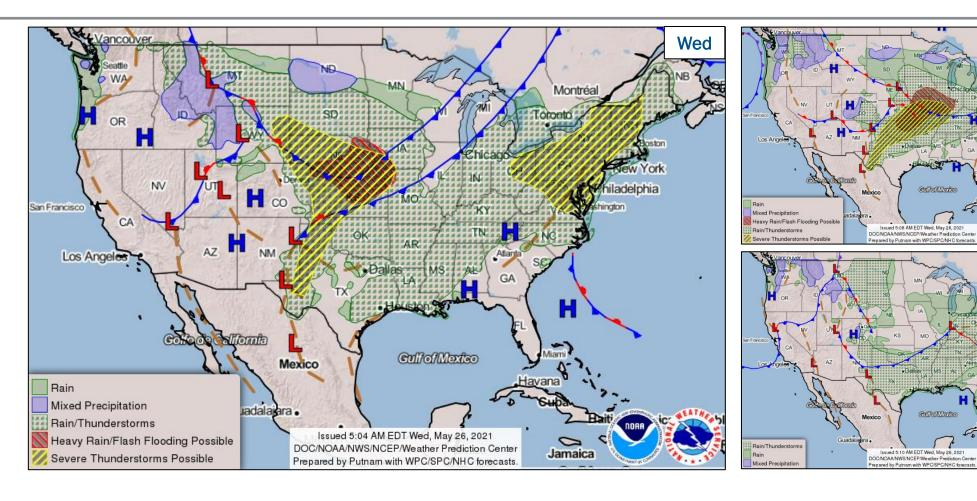
- Expected to form several hundred miles S of coasts of Guatemala and Mexico by the weekend
- Moving W at 5-10 mph
- Conditions favorable for gradual development
- 48-hour formation chance: Low (near 0%)
- 5-day formation chance: Low (30%)

#### Disturbance 2 (as of 8:00 a.m. ET)

- Expected to form several hundred miles SW of coast Mexico later this week
- Moving W to WNW at 5-10 mph
- Gradual development possible next week
- 48-hour formation chance: Low (near 0%)
- 5-day formation chance: Low (20%)



### **National Weather Forecast**

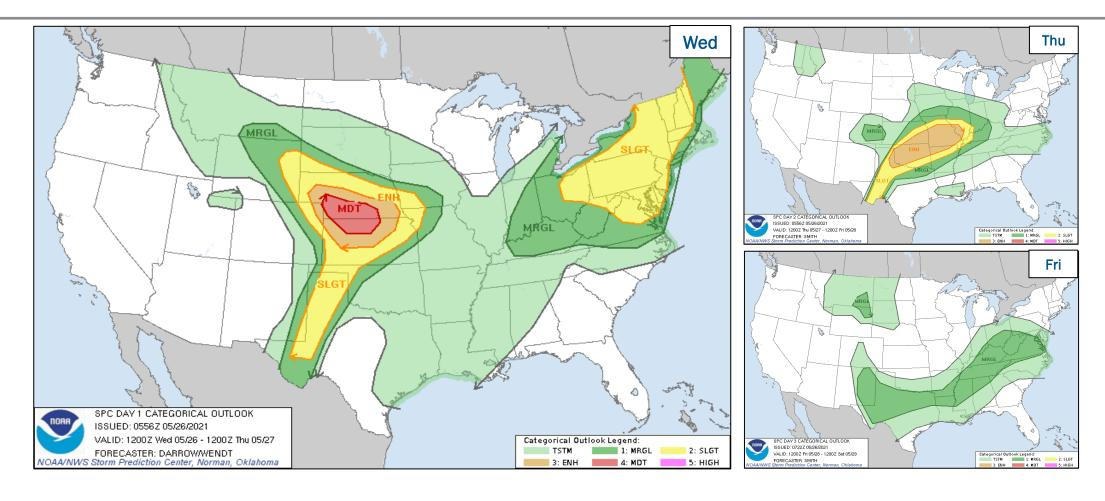




Thu

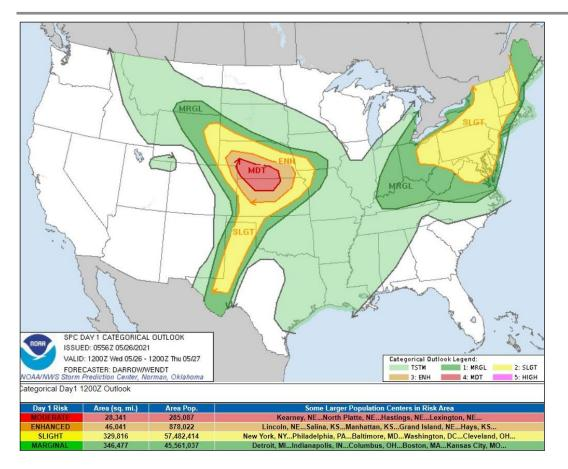
Fri

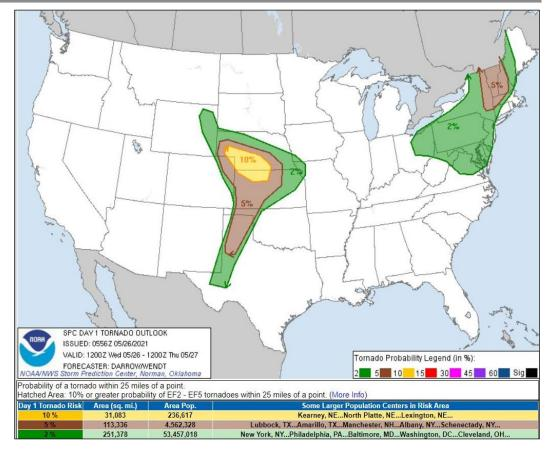
### **Severe Weather Outlook**





### **Severe Weather Outlook - Moderate Risk**



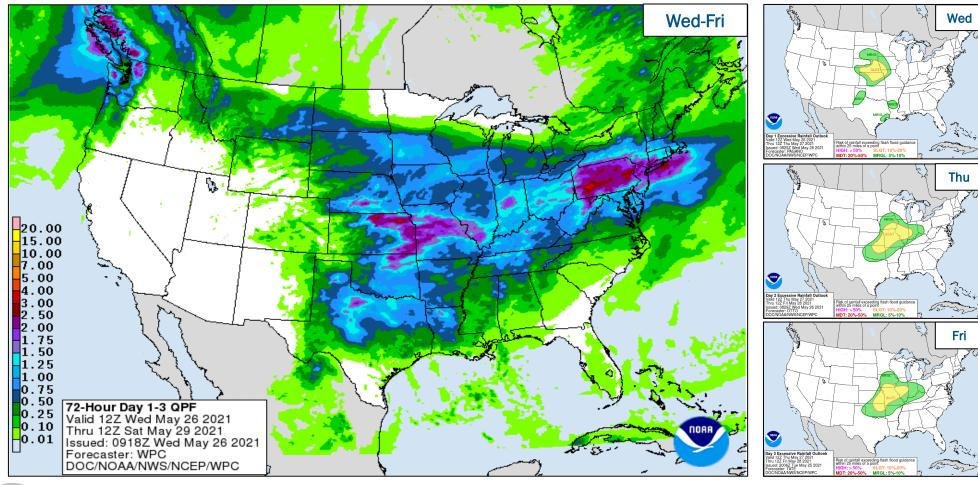


**Categorical Outlook** 



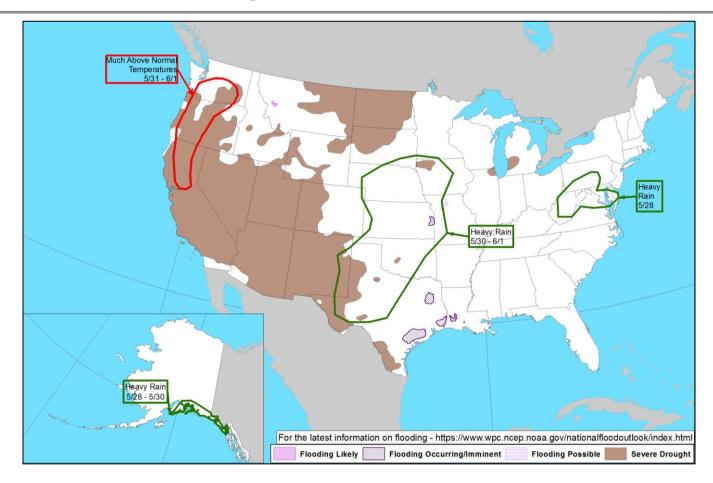
### **Tornado Outlook**

# **Precipitation & Excessive Rainfall**





# Hazards Outlook - May 28 - Jun 1





# **Joint Preliminary Damage Assessments**

Region	State / Location	Event	IA	Number of Counties		Stort End
			PA	Requested	Complete	Start – End
AD		Severe Winter Weather	IA	0	0	N/A
AR VI	Feb 10-20	PA	17	17 (+5)	4/20 - <mark>5/26</mark>	
VI	AR	Severe Weather, Tornadoes, and Flooding	IA	0	0	N/A
		Apr 28-29	PA	13	0	5/19 - TBD

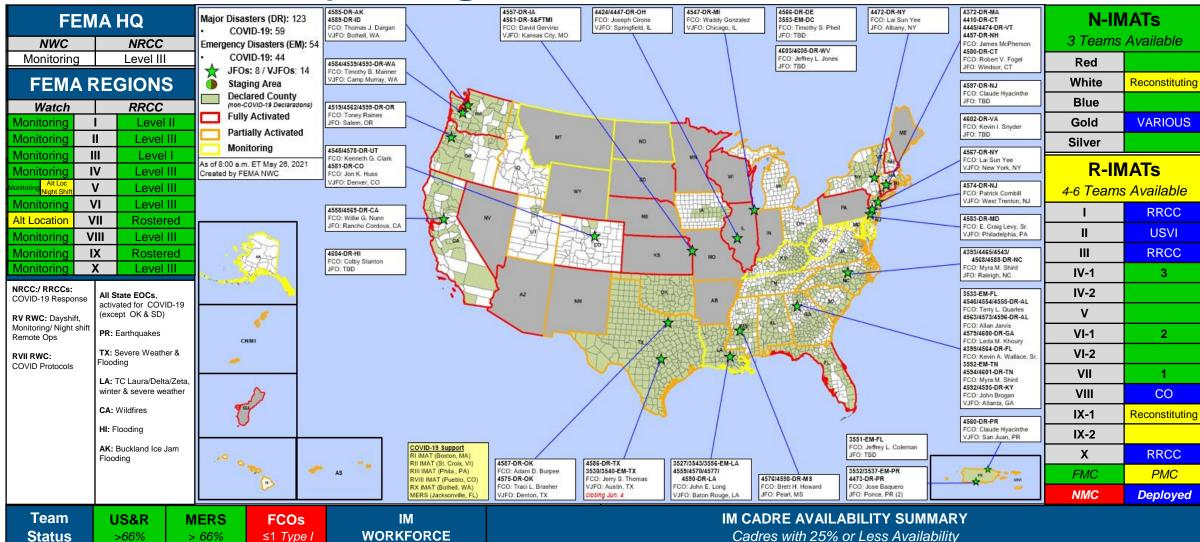


# **Declaration Requests in Process – 2**

State / Tribe / Territory - Incident Description	Туре	IA	PA	НМ	Requested
WY - Severe Winter Storm and Snowstorm	DR		Х	Χ	5/7
TX - Hurricane Hanna - Appeal	DR		X	X	5/12



# **FEMA Common Operating Picture**



Team Status	US&R >66%	MERS > 66%	<b>FCOs</b> ≤1 <i>Type I</i>	IM WORKFORCE
Assigned:	28	36	53	13,779 (+56)
Unavailable	1	0	2	3,108 (+57)
Deployed:	0	0	49	6,914 (+52)
Available:	27	36	2	27% (-1) / 3,757 (-58)

CVR 15% (15/97); DFTO 25% (30/121); DI 11% (7/63); EA 20% (95/474); EHP 22% (157/726); FL 15% (24/155); HM 23% (287/1,245); HR 17% (35/205); NDRS 20% (51/255); OPS 13% (47/360); PA 15% (409/2,788); PLAN 15% (67/451); SAF 14% (9/64)



Helping people before, during, and after disasters.