FEMA National Watch Center

Daily Operations Briefing

Sunday, October 3, 2021 8:30 a.m. ET



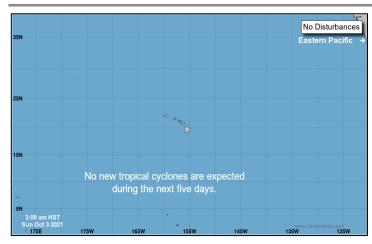
National Current Ops / Monitoring

New Significant Incidents / Ongoing Ops None	Hazard Monitoring Excessive rain and flash flooding possible – Michigan Tropical Activity: Atlantic: Hurricane Sam (CAT 2) Tropical Depression Victor Disturbance 1: Low (20%)
Disaster Declaration Activity None	Event Monitoring None

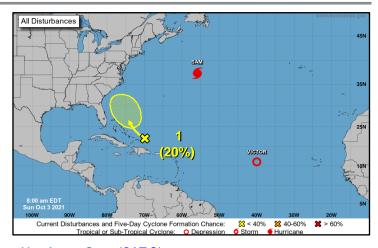


Tropical Outlook - Five Day

Central Pacific Eastern Pacific Atlantic







Hurricane Sam (CAT 2) (Advisory #43 as of 5:00 a.m. ET)

- 665 miles SSW of Cape Race, Newfoundland
- Maximum sustained winds 105 mph
- Moving NE at 17 mph
- Expected to weaken into a post-tropical storm Monday

Tropical Depression Victor (Advisory #16 as of 5:00 a.m. ET)

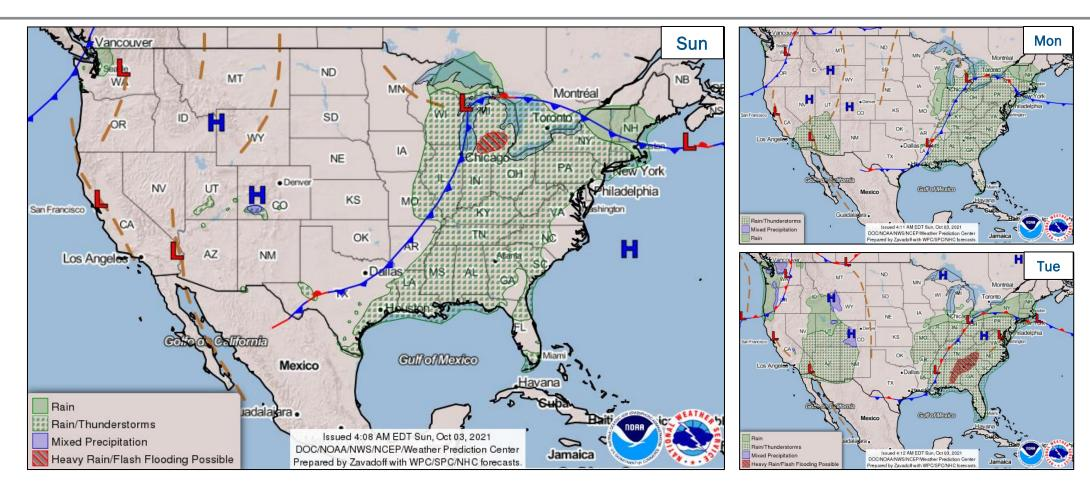
- 1055 miles W of Cabo Verde Islands
- Moving NW at 16 mph
- Forecast to dissipate by Tuesday

Disturbance 1 (as of 8:00 a.m. ET)

- Located over the southeastern Bahamas
- Formation chance through 48 hours: Low (10%); 5 days: Low (20%)

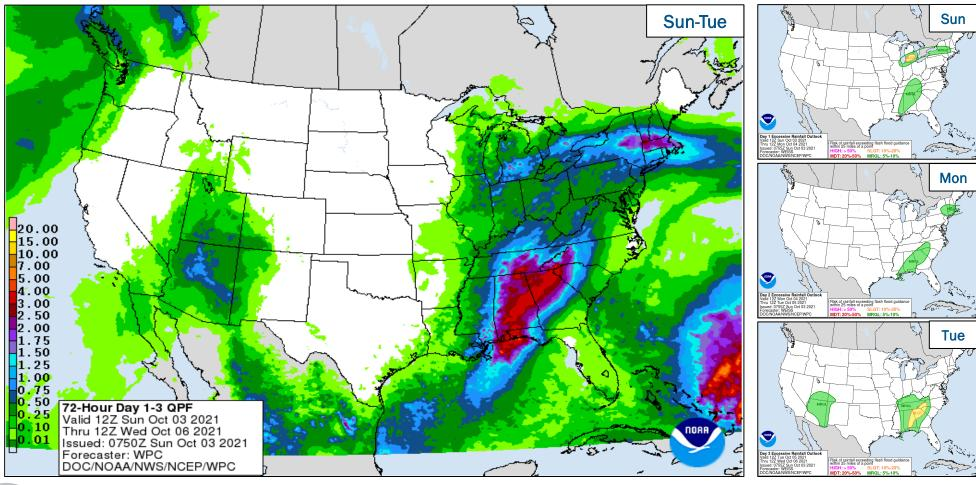


National Weather Forecast



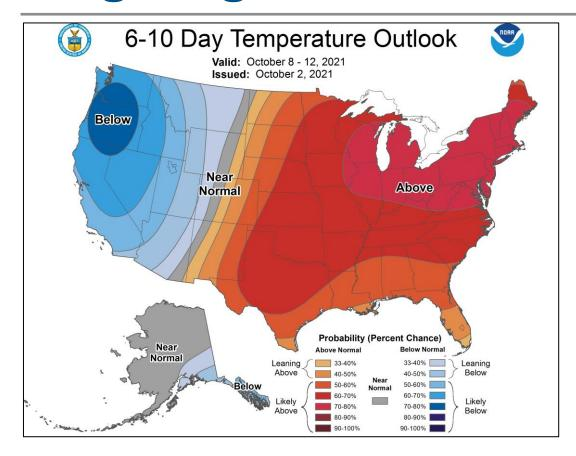


Precipitation & Excessive Rainfall





Long Range Outlooks – Oct 8-12



6-10 Day Precipitation Outlook Valid: October 8 - 12, 2021 Issued: October 2, 2021 Near Normal Above Above Above Near Normal Below Probability (Percent Chance) Likely Below 80-90%

6-10 Day Temperature Probability

6-10 Day Precipitation Probability



Joint Preliminary Damage Assessments

Region	State / Location	Incident	IA	Number of C	Ctout End	
			PA	Requested	Complete	Start – End
	MA	Severe Storms and Flooding	IA	0	0	N/A
		Jul 16-21	PA	5	4	8/10 - TBD
	СТ	Tropical Cyclone Ida Sep 1	IA	8	0	9/27 – TBD
			PA	8	0	9/27 - TBD
	RI	Tropical Cyclone Henri Aug 20-24	IA	0	0	N/A
			PA	2	0	9/23 - TBD
	RI Ida Sep 1-2	IA	0	0	N/A	
		Sep 1-2	PA	2	0	TBD
III	DE Tropical Cyclone Ida Sep 1	IA	1	1	9/9 - 9/9	
		Sep 1	PA	1	0	10/5 - TBD

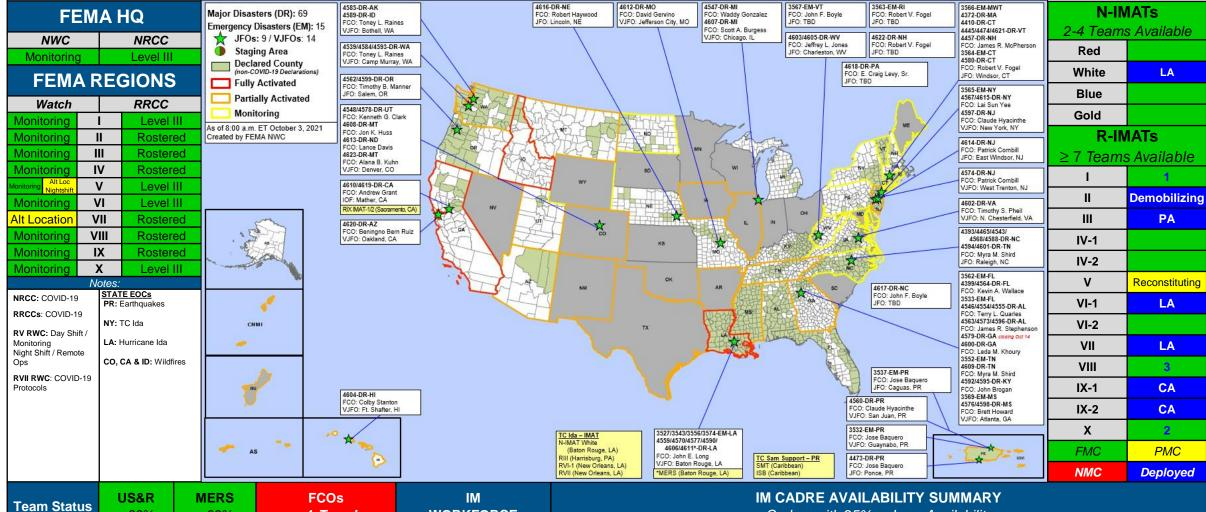


Declaration Requests in Process - 7

State / Tribe / Territory - Incident Description	Туре	IA	PA	НМ	Requested
KY – Severe Storms and Flooding (Appeal)	DR	Χ		Х	Sep 9
DE – Remnants of Hurricane Ida	DR	Χ	Х	Х	Sep 17
NY - Remnants of Tropical Storm Fred	DR	Χ	Х	Х	Sep 17
NH – Severe Storms and Flooding	DR		Х	Х	Sep 20
MD - Remnants of Hurricane Ida	DR	Χ		Х	Sep 27
MS - Hurricane Ida	DR	Χ	Х	Х	Sep 29
VA – Flooding, Landslides, and Mudslides	DR	Χ	Х	Х	Sep 30



FEMA Common Operating Picture



Team Status	US&R >66%	MERS >66%	FCOs <u><</u> 1 <i>Type I</i>	IM Workforce		
Assigned:	28	36	58	14,378		
Unavailable	9	0	1	3,261 (-1)		
Deployed:	0	2	54 (28 FCOR)	7,569 (-35)		
Available:	19	34	3	25% (+1) / 3,548 (+36)		

Cadres with 25% or Less Availability

Civil Rights: 15% (17/113); Disability Integration: 18% (11/61); External Affairs: 18% (95/528); Field Leadership: 13% (20/153); Hazard Mitigation: 14% (180/1,331); Human Resources: 16% (32/194); Information Technology: 13% (79/613); Operations: 15% (56/374); Public Assistance: 22% (612/2,843);

Planning: 9% (43/455); Safety: 11% (10/88); Security: 20% (27/135)



Helping people before, during, and after disasters.



Scan to subscribe to this briefing.