FEMA National Watch Center

Daily Operations Briefing

Friday, October 8, 2021 8:30 a.m. ET



National Current Ops / Monitoring

New Significant Incidents / Ongoing Ops

None

Hazard Monitoring

- Heavy Rain and Flash Flooding Southeast and Mid-Atlantic
- Tropical Activity:
 - Atlantic:
 - Disturbance 1: Low (30%)
 - Eastern Pacific:
 - Disturbance 1: High (80%)

Disaster Declaration Activity

- Request: Major Disaster Declaration New Mexico
- Amendment No. 4 to FEMA-4614-DR-NJ

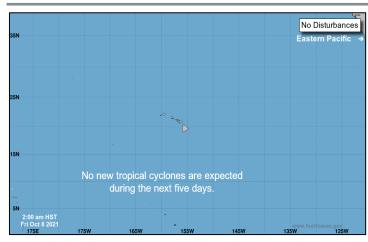
Event Monitoring

None

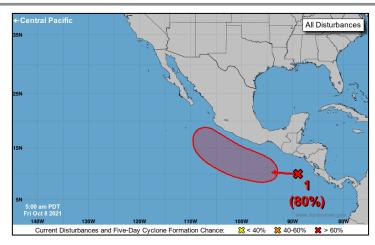


Tropical Outlook - Five Day

Central Pacific Eastern Pacific Atlantic

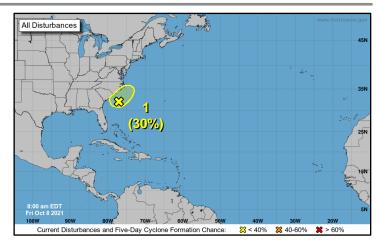


 No new tropical cyclones are expected during the next five days



Disturbance 1 (as of 8:00 a.m. ET)

- Located a few hundred miles S of the coast of southern Mexico
- Tropical depression is likely to form over the weekend or early next week
- Formation chance: 48 hours: Med (40%); 5 days: High (80%)

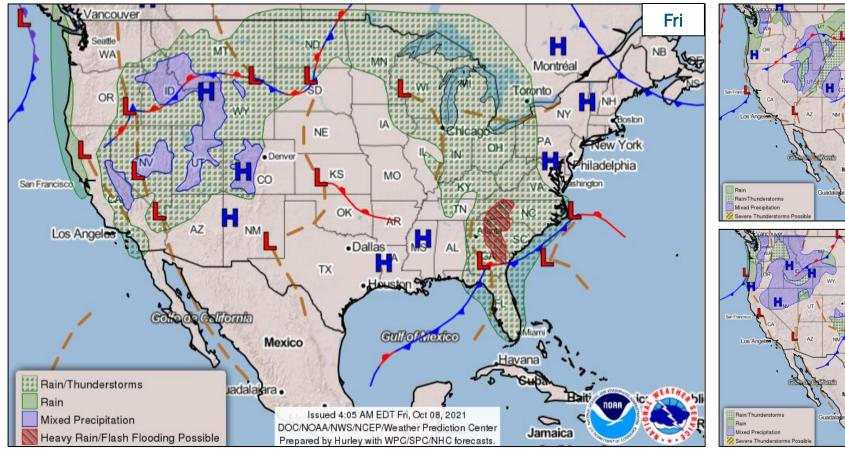


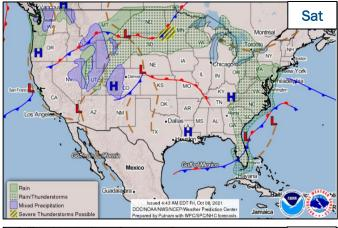
Disturbance 1 (as of 8:00 a.m. ET)

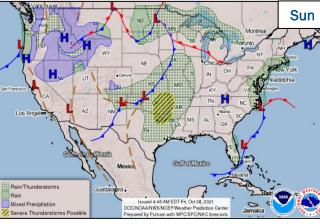
- 150 miles off the coast of South Carolina
- Regardless of development, the system could bring gusty winds and locally heavy rain to eastern portions of the Carolinas through the weekend
- Formation chance: 48 hours: Low (30%); 5 days: Low (30%)



National Weather Forecast

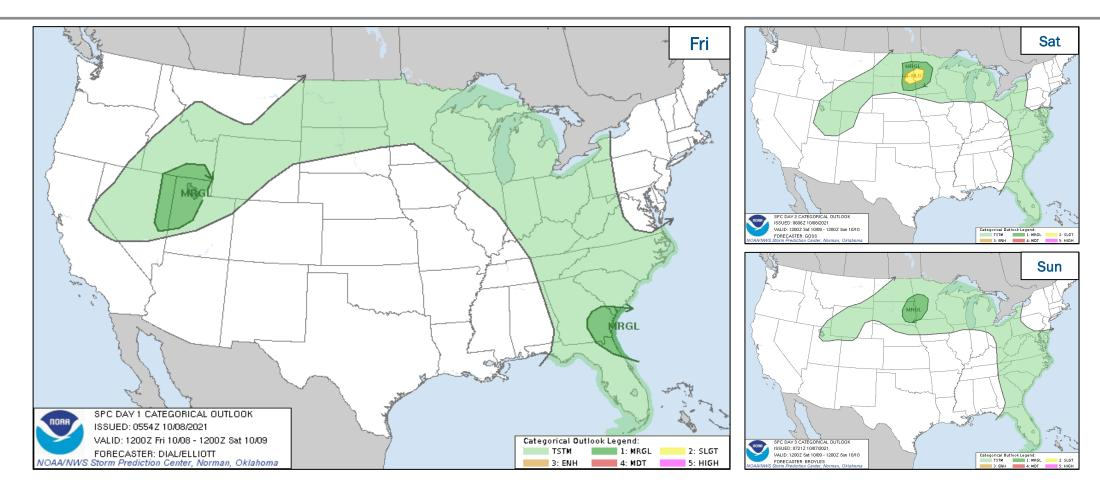






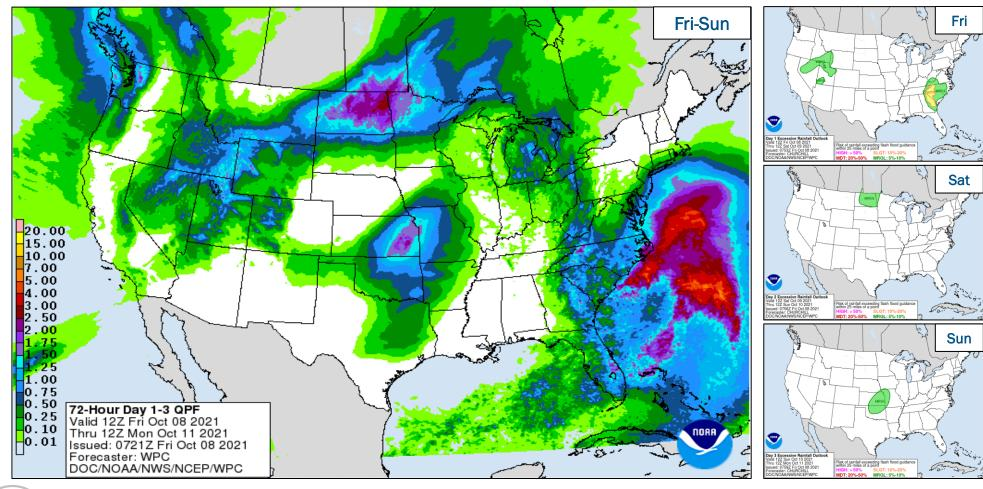


Severe Weather Outlook



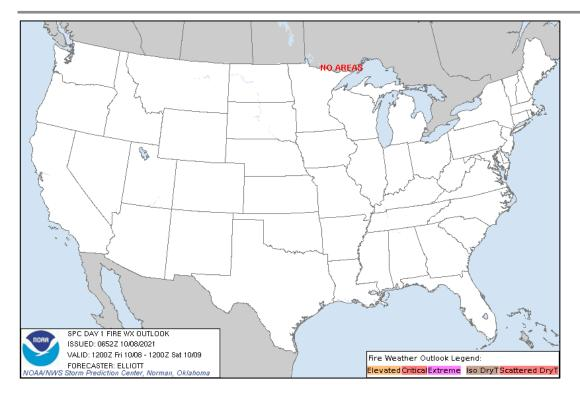


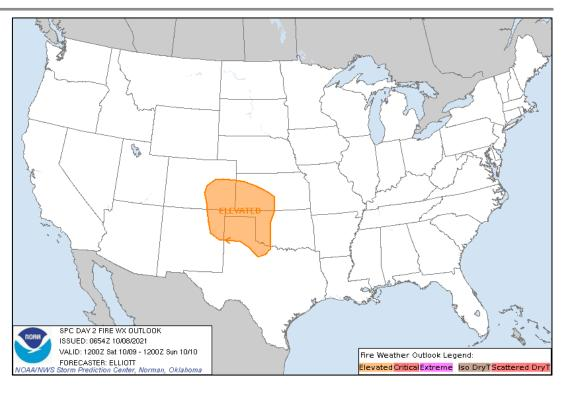
Precipitation & Excessive Rainfall





Fire Weather Outlook

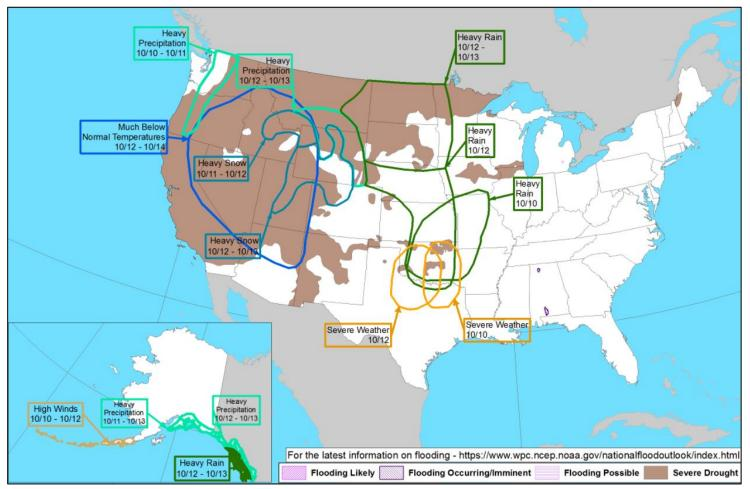




Today Tomorrow



Hazards Outlook - Oct 10 - 14





Joint Preliminary Damage Assessments

Pogion	State / Location	Incident	IA	Number of (Start – End	
Region		illoident	PA	Requested	Complete	Start - Enu
	СТ	Tropical Cyclone Ida	IA	8	0	9/27 – TBD
		Sep 1	PA	8	0	9/27 – TBD
	RI	Tropical Cyclone Henri Aug 20-24	IA	0	0	N/A
'			PA	2	0	9/23 - TBD
	RI	lda	IA	0	0	N/A
		Sep 1-2	PA	2	0	10/12 - TBD
	DE	Tropical Cyclone Ida	IA	1	1	9/9 - 9/9
III		Sep 1	PA	1	0	10/7 – TBD
\/I	NIM	NM Severe Storms and Flooding Aug 12-16	IA	0	0	N/A
VI	INIVI		PA	1	0	10/6 - TBD



Declaration Request - New Mexico

Declaration Type: Major Disaster Declaration

Requested: Oct 6

Incident: Severe Storms and Flooding Incident Period: Aug 12-16, 2021

Requested:

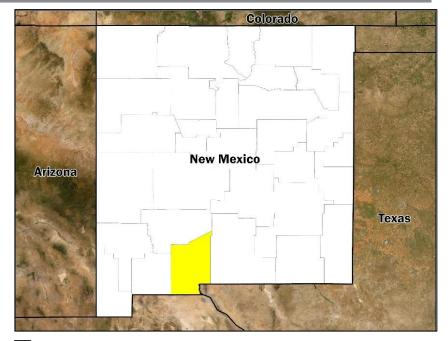
IA: Individuals and Households Program for 1 county

PA: 1 county

Hazard Mitigation: Statewide

Waiver of cost-sharing requirements

Increase of the federal cost-share to 100% for emergency work



☐ IA & PA



Declaration Requests in Process - 9

State / Tribe / Territory - Incident Description	Туре	IA	PA	НМ	Requested
KY – Severe Storms and Flooding (Appeal)	DR	Х		Х	Sep 9
DE – Remnants of Hurricane Ida	DR	Χ	Х	Х	Sep 17
NY – Remnants of Tropical Storm Fred	DR	Χ	Х	Х	Sep 17
MD - Remnants of Hurricane Ida	DR	Χ		Х	Sep 27
MS - Hurricane Ida	DR	Χ	Х	Х	Sep 29
VA – Severe Storm, Flooding, Landslides, and Mudslides	DR	Χ	Х	Х	Sep 30
RLBCI* - Severe Storm, Straight-line Winds, and Tornadoes	DR	Χ	Х	Х	Sep 30
NM - Severe Storms and Flooding	DR	X	X	X	Oct 6
TX - Ongoing Border Crisis - (Appeal)	EM		X	X	Oct 7

^{*}Red Lake Band of Chippewa Indians

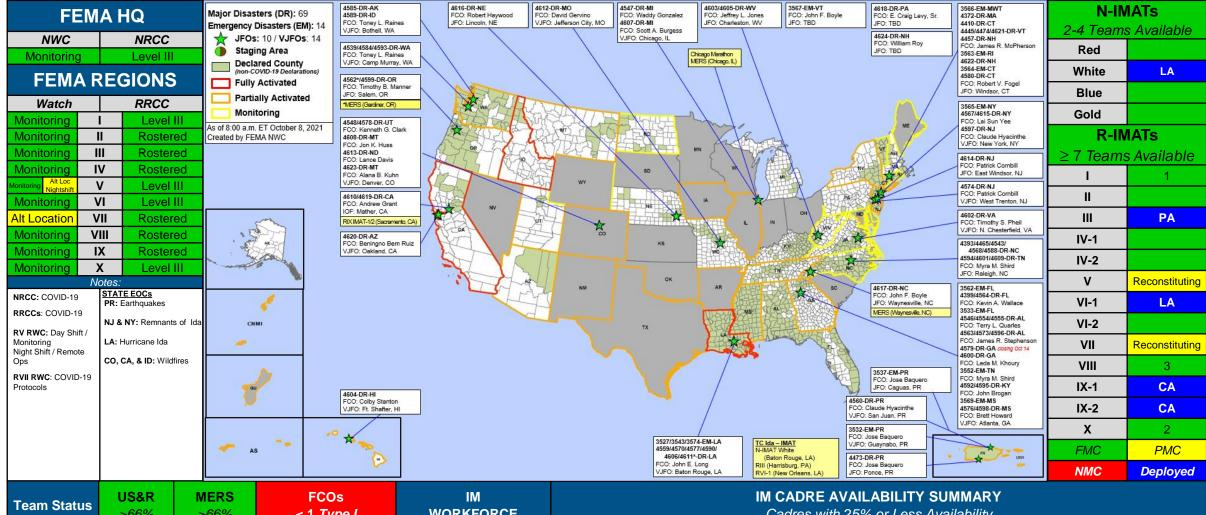


Declaration Amendments

Declaration	Number	Issued	Action
FEMA-4614-DR-NJ	4	Oct 7	Adds one county for Public Assistance Adds 9 counties for emergency protective measures (Category B), limited to direct Federal assistance and reimbursement for mass care including evacuation and shelter support



FEMA Common Operating Picture



Team Status	US&R >66%	MERS >66%	FCOs <u><</u> 1 Type I	IM Workforce	
Assigned:	28	36	58	14,356 (-15)	
Unavailable	9	0	0 (-1)	3,163 (-50)	
Deployed:	0	0	52 (+1) (29 FCOR)	7,546 (+2)	
Available:	19	36	6	25% / 3,647 (+33)	

Cadres with 25% or Less Availability

Civil Rights: 14% (16/113); Disaster Field Training Operations 24% (30/126); Disability Integration: 21% (13/61); External Affairs: 16% (86/525); Environmental Planning and Historic Preservation 25% (212/844); Field Leadership: 12% (18/153); Hazard Mitigation: 14% (186/1,332); Human Resources: 14% (27/194); Information Technology: 17% (107/613); Operations: 17% (64/375); Public Assistance: 21% (611/2,845); - Planning: 11% (51/461); Safety 23% (20/88); Security 16% (21/135)



Helping people before, during, and after disasters.



Scan to subscribe to this briefing.