FEMA National Watch Center

Daily Operations Briefing

Wednesday, January 25, 2023 8:30 a.m. ET



National Current Ops / Monitoring

New Significant Incidents / Ongoing Ops Severe weather – Gulf Coast	 Hazard Monitoring Severe thunderstorms – Southeast to Mid-Atlantic Heavy snow – Lower Mississippi Valley to Great Lakes; Northeast Freezing rain – Mid-Atlantic to Northeast

Disaster Declaration Activity

No new declaration activity

Event Monitoring

2023 State of the Union – Washington DC – Feb 7



Severe Weather - Gulf Coast

<u>Situation:</u> Severe weather moved through the Gulf Coast last night. Preliminary reports of 17 tornadoes (10 in TX, 7 in LA) and 20 wind reports. There was a possible EF-3 tornado in Harris County, TX. Damaged structures and multiple trees and power lines downed. No reports of fatalities but there are reports of several injuries.

Lifeline Impacts:

Safety and Security

- TX: Significant damage reported in Deer Park and Pasadena (Harris County) apartment complex, nursing home, animal shelter, learning center, oil refinery, single-family homes, and commercial buildings damaged (social media and NWS)
- LA: Several homes damaged in Beauregard and Lafourche parishes

Food, Water, Shelter:

TX: 1 shelter open with 16 occupants (ARC Midnight Shelter Count as of 6:52 a.m. ET)

Health and Medical

- LA: 3 injuries in Pointe Coupee Parish
- TX: 1 injury in Pasadena (Harris County)

Energy: (DOE Eagle-I, as of 7:00 a.m. ET)

- Approximately 157k power outages reported across the affected area
 - TX: 40k (0.3%) statewide; most impacted counties: Orange 14k (33%); Austin 1k (18%). Wharton 2k (11%), Brazoria 5k (3%); Harris 6k (0.3%)
 - o LA: 6k (0.3%) statewide; most impacted parishes: Beauregard 2k (7%); Calcasieu 1k (4%)
 - AR: 105k (7%) statewide; most impacted counties: Baxter 13k (46%), Washington 18k (12%), Sebastian 10k (13%), Carroll 9k (59%), Marion 7k (92%)

Transportation:

Over 30 secondary roads closed due to fallen trees and power lines





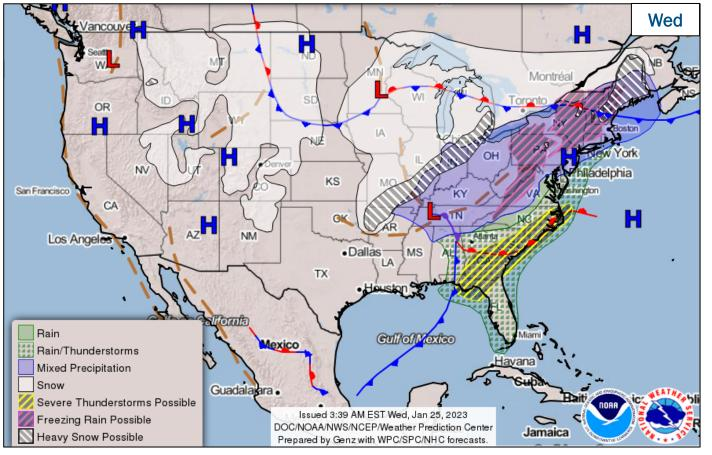
State / Local Response:

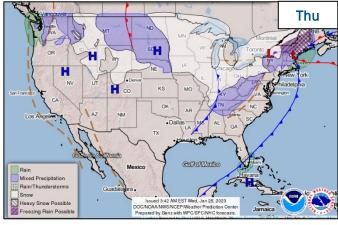
- TX EOC: Monitoring; state deployed US&R TX-TF-1
- LA and AR EOCs: Normal Operations

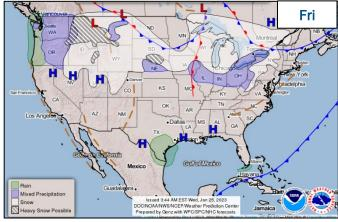
FEMA / Federal Response:

- Region VI RWC Enhanced Watch stood down but continues to monitor
- Region VI IMAT-1: Partially Mission Capable (personnel); IMAT-2: Available
- NWC continues to monitor
- No requests for FEMA assistance

National Weather Forecast

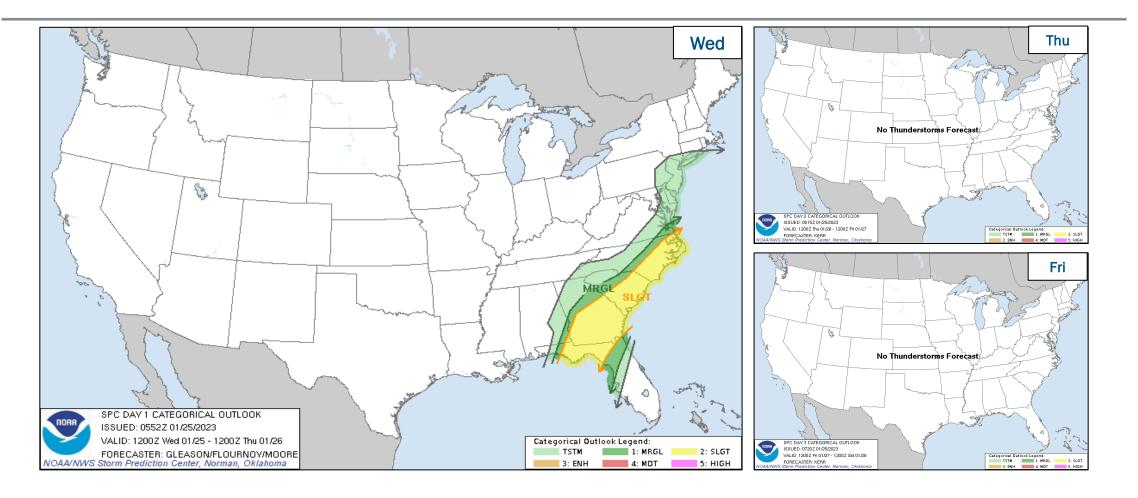






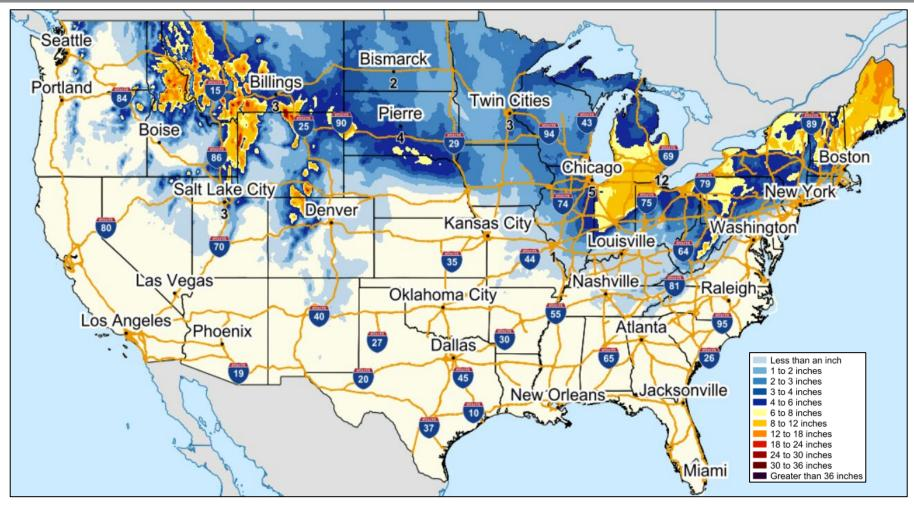


Severe Weather Outlook



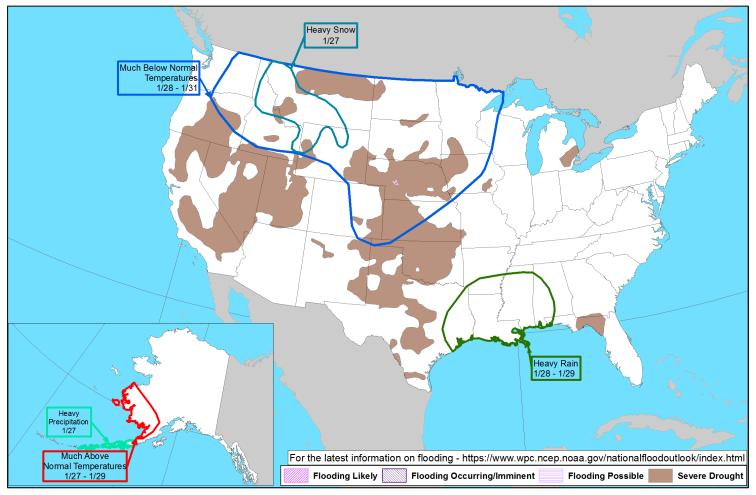


Snowfall Forecast





Hazards Outlook - Jan 27-31

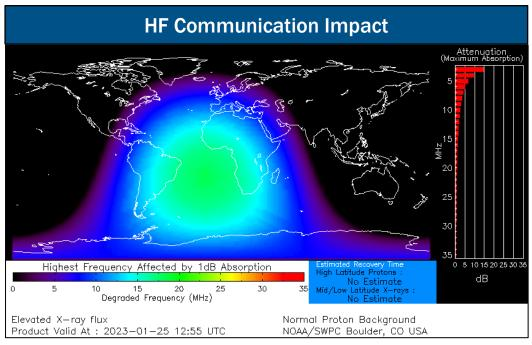





Space Weather Outlook

	Space Weather Activity	Geomagnetic Storms	Solar Radiation	Radio Blackouts
Past 24 Hours	Minor	None	None	R1
Next 24 Hours	None	None	None	None

For further information on NOAA Space Weather Scales refer to: http://www.swpc.noaa.gov/noaa-scales-explanation
For further information on Sunspot Activity refer to: https://www.swpc.noaa.gov/phenomena/sunspotssolar-cycle







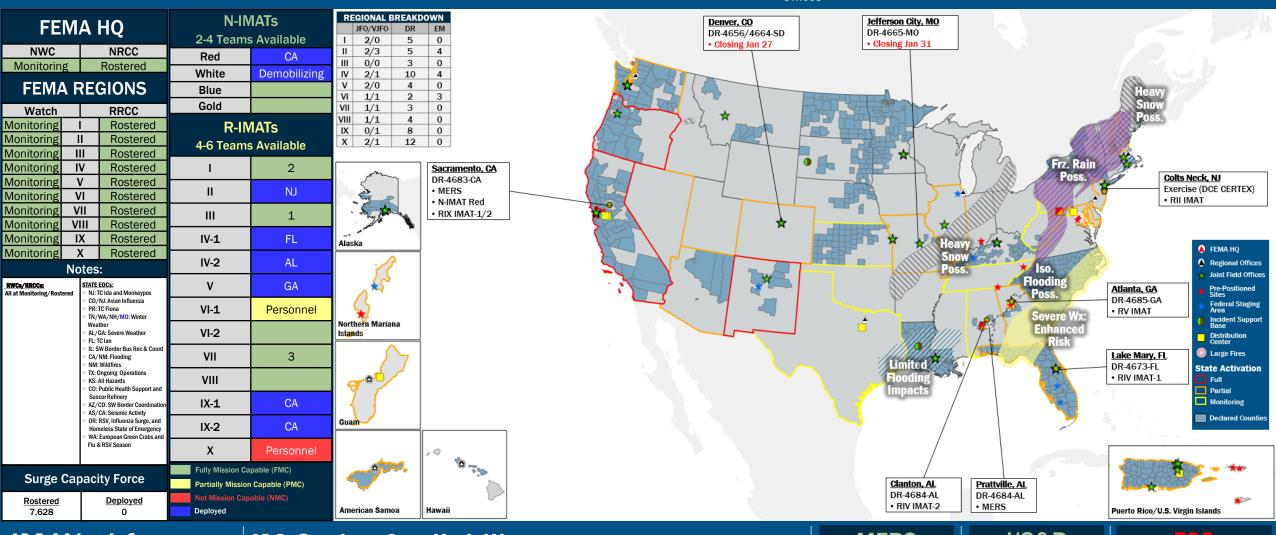
FEMA Common Operating Picture

Joint Field Offices

Virtual Joint
Field Offices

Major Disasters

Emergency Declarations Wednesday January 25, 2023 8:30 a.m. ET



IM Workforce

13,344 (+10) Assigned 3,987 (+207) Unavailable 6,116 (+35) Deployed

24% (-2) / 3,241 (-232) Available

IM Cadre Availability ≤ 25% Availability

Civil Rights: 10% (12/120); Disability Integration: 8% (5/64); External Affairs: 22% (109/493); Environmental Planning and Historic Preservation: 19% (163/836); Field Leadership: 20% (29/145); Hazard Mitigation: 13% (160/1,243); Human Resources: 19% (30/161); Individual Assistance: 24% (611/2,520); Logistics: 17% (237/1,398); Operations: 16% (58/372); Public Assistance: 17% (363/2,175); Planning: 16% (75/478); Safety: 12% (9/78); Security: 21% (30/144)

MERS

36 Assigned 0 Unavailable 3 Deployed

33 Available

US&R

28 Assigned 4 (+1) Unavailable 0 Deployed

24 (-1) Available

FCO

50 Assigned 3 (+1) Unavailable 41 (27 FCOR) Deployed

6 (-1) Available

Joint Preliminary Damage Assessments

Region State / Incident	lu cido ut	IA	Number	Number of Counties		
	PA	Requested	Complete	Start – End		
ME Winter Storm; Dec 23-24	ME	Winter Observe Day 02 04	IA	0	0	N/A
	Willier Storm, Dec 23-24	PA	8	1 (+1)	1/9 - TBD	
	I NH Winter Storm; Dec 23-25	Winter Oterway Base 00 05	IA	0	0	N/A
'		PA	8	0	1/17 - TBD	
		Winter Charges Dec 02	IA	0	0	N/A
VT Winter Storm; Dec 23	PA	9	0	1/13 - TBD		
		0 117 1 20 5 00	IA	0	0	N/A
II NY	Severe Winter Storm; Dec 23	PA	2	0	1/24 - TBD	
1)/	TNI	0 With W. H. D. 2007	IA	0	0	N/A
IV TN Severe Winter Weather; Dec 22-27	PA	13	8 (+8)	1/19 - TBD		
VIII Standing Rock Sioux Tribe Winter Storms and Snow Removal; Dec 12-24	Winter Otense and Ones Bereits Bee 40.04	IA	0	0	N/A	
	Winter Storms and Snow Removal; Dec 12-24	PA	1	0	1/23 - TBD	
CA	Severe Winter Storms, Flooding, Landslides, and Mudslides;	IA	6	4	1/15 - TBD	
	Dec 27 and continuing	PA	18	11	1/17 - TBD	
IX	Bear River Band	Ferndale Earthquake; Dec 20	IA	0	0	N/A
of the Rohnerville Rancheria	of the Rohnerville Rancheria		PA	1	1 (+1)	1/11 - 1/24



Declaration Requests in Process – 6

State / Tribe / Territory - Incident Description	Туре	IA	PA	НМ	Requested
CA - Heat Dome and Wildfires	DR	Χ	Х	Х	Oct 26
Choctaw Nation of Oklahoma - Tornadoes	DR		Х	Х	Jan 3
ND – Severe Winter Storms, Snowstorm, and Straight-line Winds	DR		Х	Х	Jan 10
Oglala Sioux Tribe - Severe Winter Storms and Snowstorms	DR		Х	Х	Jan 19
Rosebud Sioux Tribe - Severe Winter Storms	DR		Х	Х	Jan 13
HI - Mauna Loa Volcanic Eruption	DR		Х	Х	Jan 20





Helping people before, during, and after disasters.



Scan to subscribe to this briefing.