# FEMA National Watch Center Daily Operations Briefing

## Sunday, February 19, 2023 8:30 a.m. ET

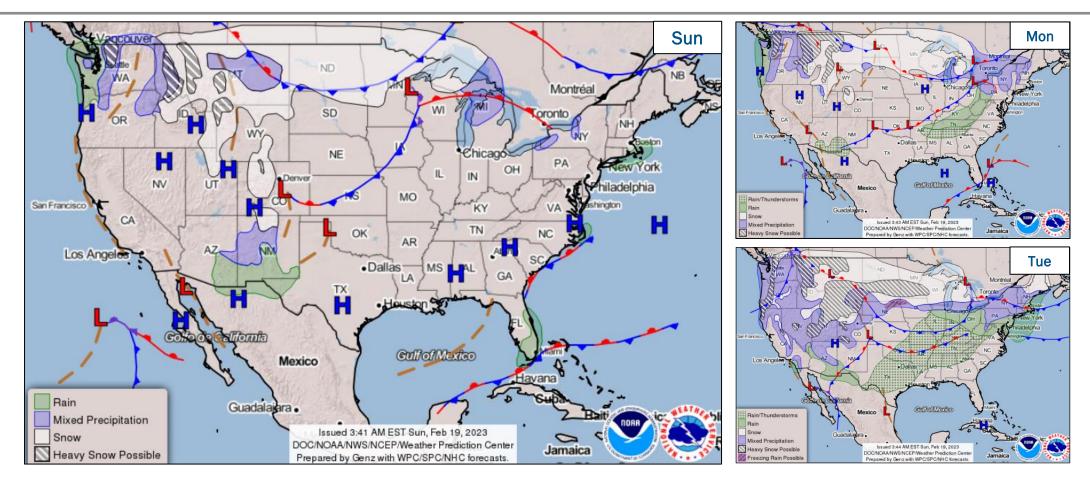


## **National Current Ops / Monitoring**

<ul> <li>New Significant Incidents / Ongoing Ops</li> <li>No significant incidents / operations</li> </ul>	<ul> <li>Hazard Monitoring</li> <li>Heavy snow- Northern Intermountain to Northern Plains</li> </ul>
<ul> <li>Disaster Declaration Activity</li> <li>No new declaration activity</li> </ul>	Event Monitoring No significant events

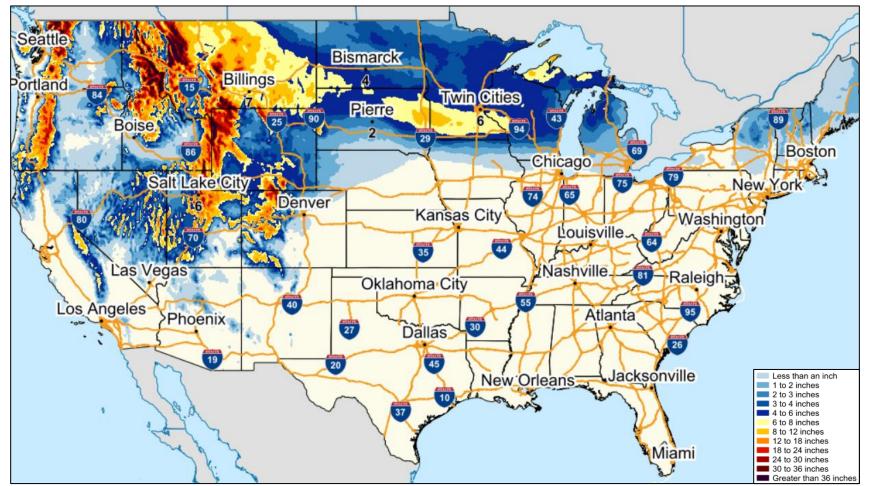


#### **National Weather Forecast**



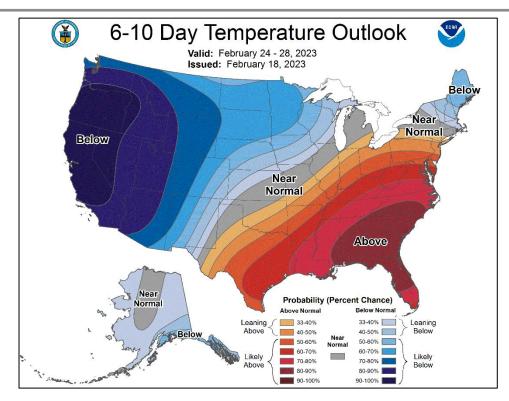


#### **Snowfall Forecast**

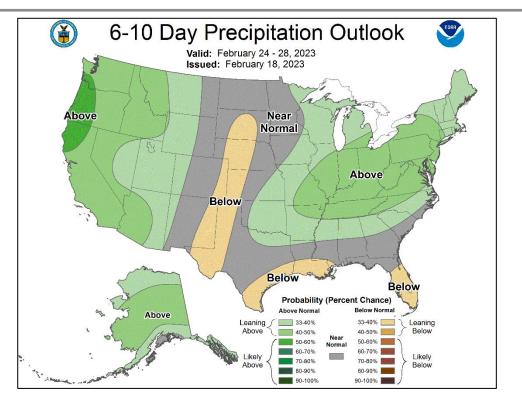




#### Long Range Outlooks – Feb 24-28



6-10 Day Temperature Probability



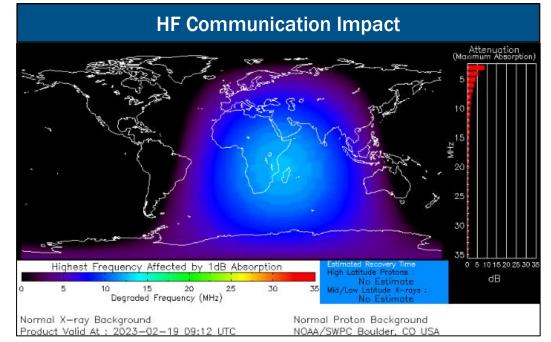
6-10 Day Precipitation Probability




### **Space Weather Outlook**

	Space Weather Activity	Geomagnetic Storms	Solar Radiation	Radio Blackouts	
Past 24 Hours	None	None	None	None	
Next 24 Hours	None	None	None	None	
For further information on NOAA Space Weather Scales refer to: http://www.swpc.noaa.gov/noaa-scales-explanation					

For further information on Sunspot Activity refer to: <u>https://www.swpc.noaa.gov/phenomena/sunspotssolar-cycle</u>



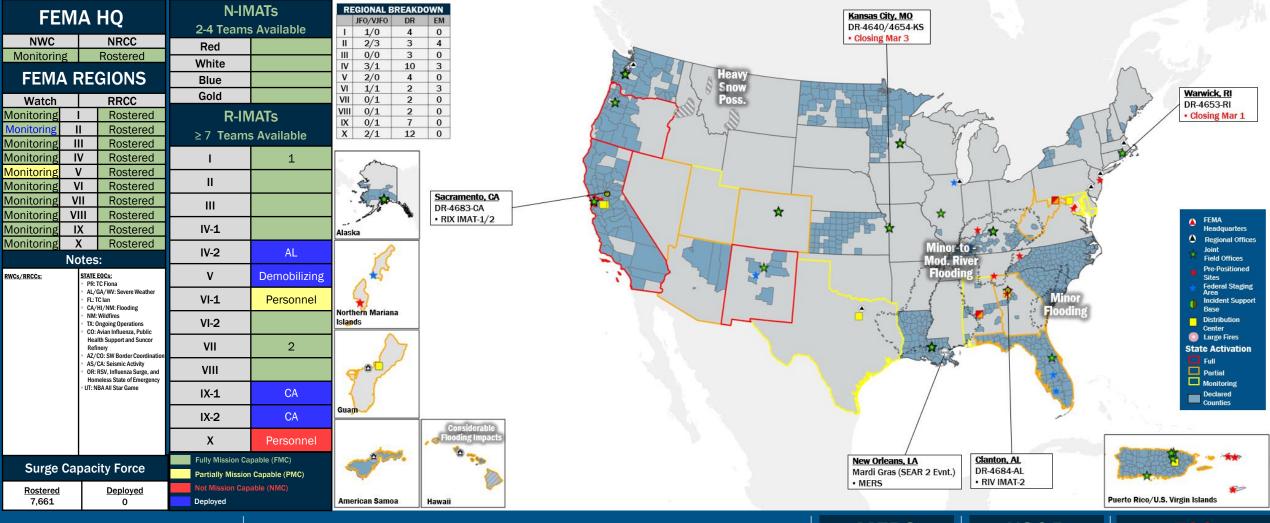






### **FEMA Common Operating Picture**

Joint Field94.9100SundayJoint FieldVirtual JointMajorEmergencyFebruary 19, 2023OfficesField OfficesDisastersDeclarations8:30 a.m. ET



#### **IM Workforce**

13,262 Assigned 3,773 (+6) Unavailable 5,705 (-72) Deployed

29% (+1) / 3,784 (+66) Available

#### IM Cadre Availability < 25% Availability

Civil Rights: 20% (24/122); Disaster Field Training Operations: 24% (22/91) Disability Integration: 8% (5/61); Environmental Planning and Historic Preservation: 20% (167/837); Field Leadership: 21% (30/145); Hazard Mitigation: 13% (161/1,215); Human Resources: 18% (29/161); Logistics: 24% (341/1,409); Operations: 20% (70/357); Public Assistance: 12% (258/2,172); Planning: 18% (85/469); Safety 21% (17/81); Security: 21% (31/146)

MERS ≥ 66%	US&R ≥ 66%	FCO
36 Assigned	28 Assigned	≤ 1 Type I 50 Assigned
0 Unavailable 1 Deployed	4 Unavailable 0 Deployed	4 Unavailable 38 (23 FCOR) Deployed
35 Available	24 Available	8 Available

#### **Joint Preliminary Damage Assessments**

Region State / Location	State /	Incident	IA	Number	Otout End	
	Location		PA	Requested	Complete	Start – End
		Severe Winter Storm	IA	0	0	N/A
I ME	Dec 23-24	PA	8	4	1/9 – TBD	
		Severe Winter Storm	IA	0	0	N/A
II NY	Dec 23-25	PA	5	0	1/24 - TBD	
X OR	0.5	Severe Winter Storms Dec 23-31	IA	0	0	N/A
	UR		PA	10	10 (+10)	2/13 - 2/17



#### **Declaration Requests in Process – 8**

State / Tribe / Territory – Incident Description	Туре	IA	PA	HM	Requested
Choctaw Nation of Oklahoma - Tornadoes	DR		Х	Х	Jan 3
Oglala Sioux Tribe – Severe Winter Storms and Snowstorms	DR		Х	Х	Jan 19
Rosebud Sioux Tribe – Severe Winter Storms and Snowstorms	DR		Х	Х	Jan 13
Muscogee (Creek) Nation – Severe Winter Storm	DR		Х	Х	Feb 13
HI – Mauna Loa Volcanic Eruption	DR		Х	Х	Jan 20
WV – Severe Storms, Flooding, Landslides, and Mudslides (Appeal)	DR	Х	Х	Х	Jan 27
TX – Severe Storms and Tornadoes	DR	Х		Х	Feb 7
SD – Severe Winter Storm and Snowstorm	DR		Х	Х	Feb 9





#### Helping people before, during, and after disasters.



Scan to subscribe to this briefing.