FEMA National Watch Center

Daily Operations Briefing

Sunday, March 5, 2023 8:30 a.m. ET



National Current Ops / Monitoring

New Significant Incidents / Ongoing Ops

No significant incidents / operations

Hazard Monitoring

- Critical fire weather Southern Plains
- Heavy snow California and Northern Plains
- Freezing rain Upper Mississippi Valley and Great Lakes

Disaster Declaration Activity

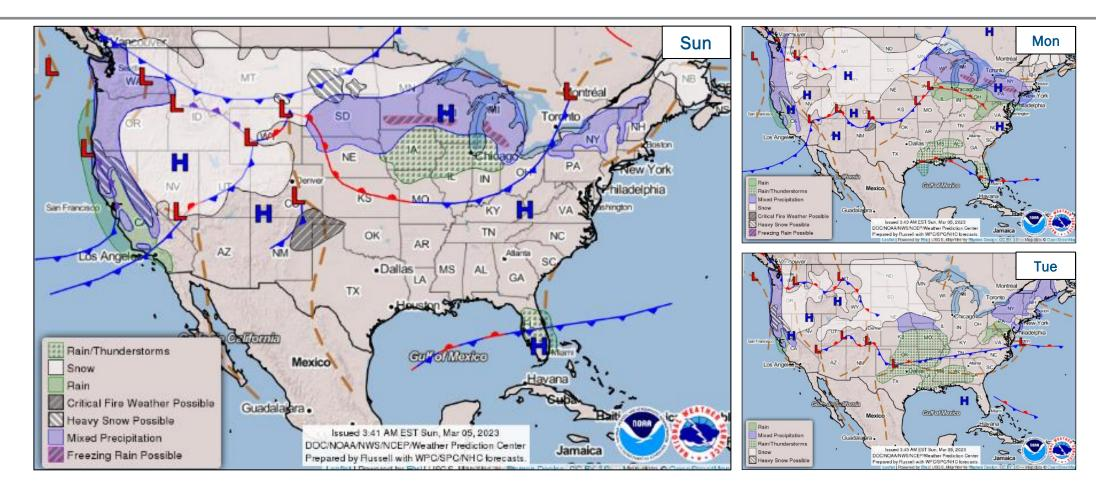
No new declaration activity

Event Monitoring

No significant events

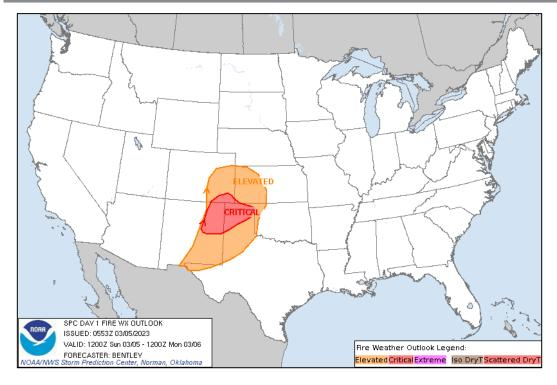


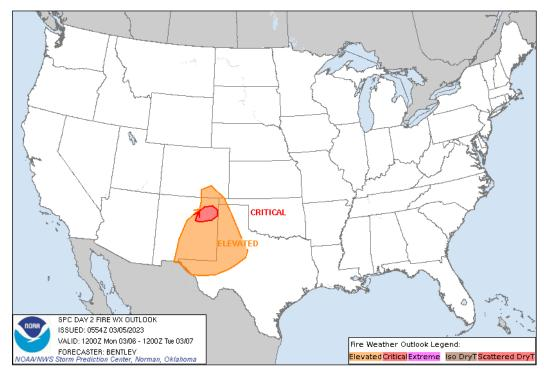
National Weather Forecast





Fire Weather Outlook

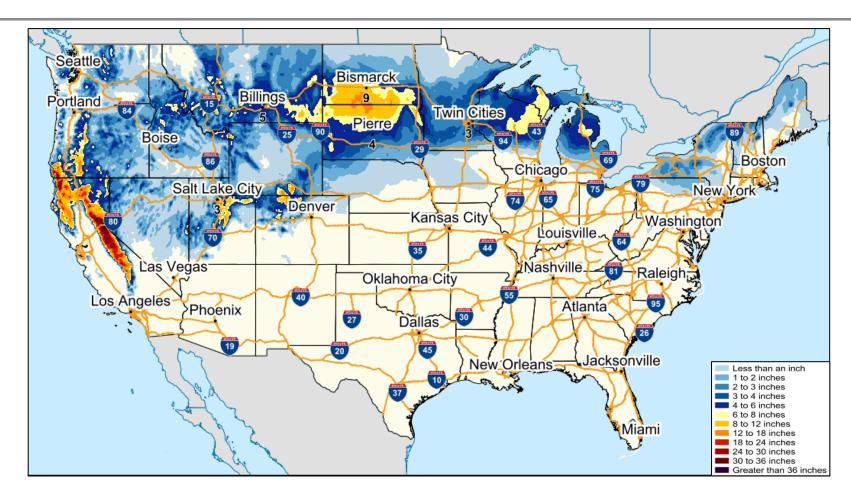




Today
Tomorrow

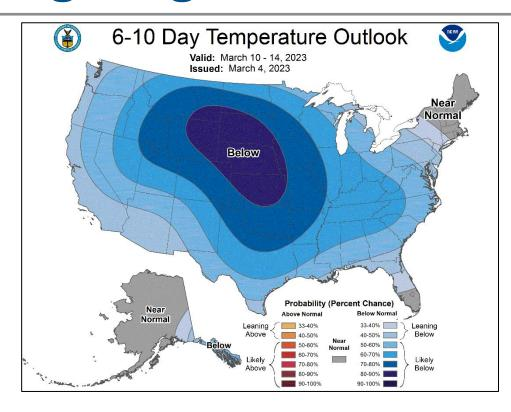


Snowfall Forecast

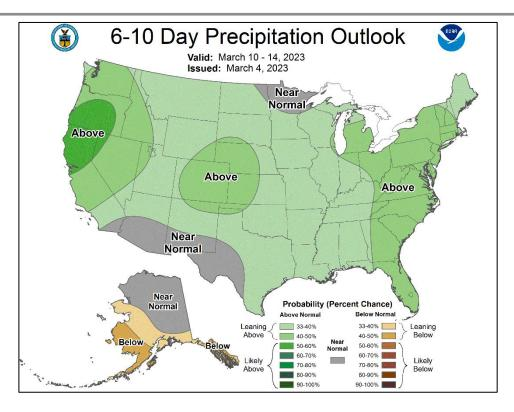




Long Range Outlooks - Mar 10 - 14



6-10 Day Temperature Probability



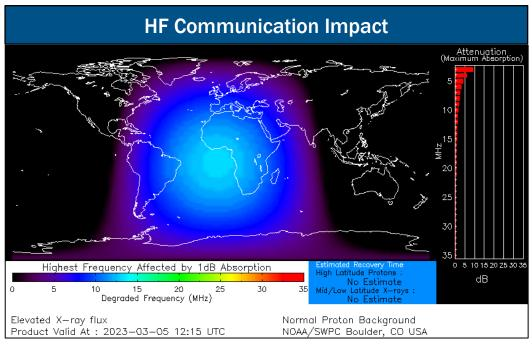
6-10 Day Precipitation Probability




Space Weather Outlook

	Space Weather Activity	Geomagnetic Storms	Solar Radiation	Radio Blackouts	
Past 24 Hours	Moderate	None	None	R2	
Next 24 Hours	Minor	G1	None	R1	

For further information on NOAA Space Weather Scales refer to: http://www.swpc.noaa.gov/noaa-scales-explanation For further information on Sunspot Activity refer to: https://www.swpc.noaa.gov/phenomena/sunspotssolar-cycle







FEMA Common Operating Picture

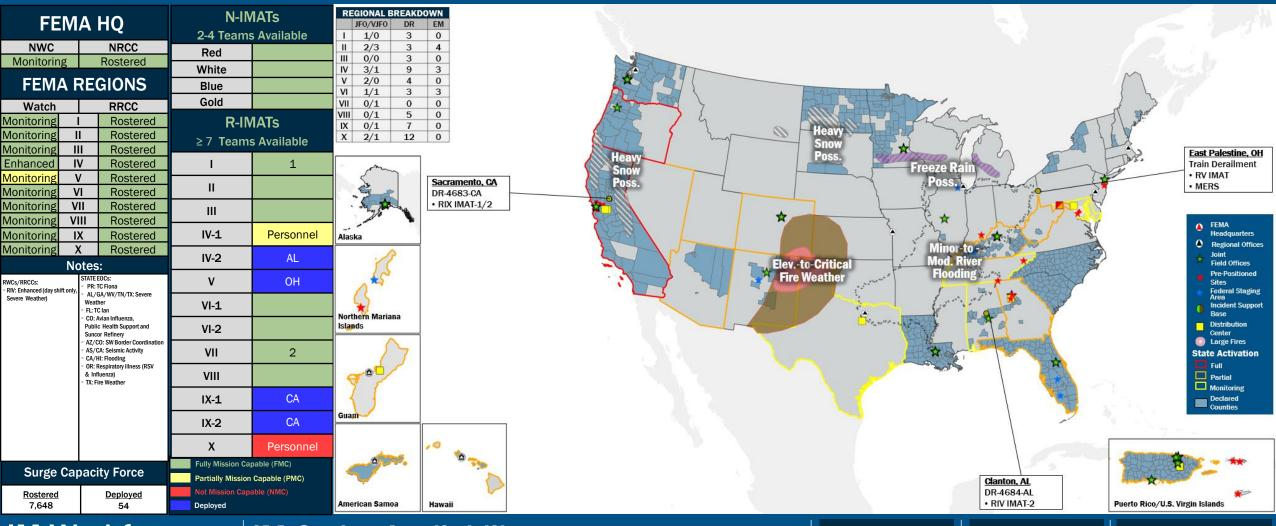
Joint Field Offices

Virtual Joint
Field Offices

Major Disasters

Emergency Declarations

Sunday March 5, 2023 8:30 a.m. ET



IM Workforce

13,399 Assigned 3,812 (-15) Unavailable 5,562 (-82) Deployed

IM Cadre Availability ≤ 25% Availability Civil Rights: 24% (29/122); Disability Integration: 11% (7/61); Environ

Civil Rights: 24% (29/122); Disability Integration: 11% (7/61); Environmental Planning and Historic Preservation: 21% (177/832); Field Leadership: 22% (31/143); Hazard Mitigation: 16% (196/1,215); Human Resources: 21% (33/160); Operations: 19% (68/358); Public Assistance: 12% (261/2,171); Planning: 16% (75/463); Safety: 23% (18/80)

MERS

36 Assigned 0 Unavailable 1 Deployed

35 Available

US&R

28 Assigned 3 Unavailable 0 Deployed

25 Available

FCO

49 Assigned 2 Unavailable 37 (24 FCOR) Deployed

10 Available

30% (+1) / 4,025 (+97) Available

Joint Preliminary Damage Assessments

Region	State / Location	Incident	IA	Number	Chart Fred	
			PA	Requested	Complete	Start - End
I	ME	Severe Winter Storm Dec 23-24	IA	0	0	N/A
			PA	8	6	1/9 - TBD
II NY	NIV	Severe Winter Storm	IA	0	0	N/A
	NY	Dec 23-25	PA	5	0	1/24 - TBD
n./	107	Severe Storms Feb 14-24	IA	0	0	N/A
IV K	KY		PA	22	0	3/3 - TBD
TX	T)/	Winter Storm Jan 29 to TBD	IA	0	0	N/A
	IX		PA	23	0	TBD
VI	AR	Winter Storm Jan 30 to TBD	IA	0	0	N/A
			PA	10	0	3/6 - TBD
IX	Navajo Nation	Severe Winter Snowstorm Jan 19 to TBD	IA	0	0	N/A
			PA	1	0	2/27 – TBD



Declaration Requests in Process – 11

State / Tribe / Territory - Incident Description	Туре	IA	PA	НМ	Requested
Choctaw Nation of Oklahoma - Tornadoes			Х	Х	Jan 3
WV - Severe Storms, Flooding, Landslides, and Mudslides (Appeal)		Х	Х	Х	Jan 27
TX – Severe Storms and Tornadoes		Χ		Х	Feb 7
ME – Severe Storms and Flooding	DR		Х	Х	Feb 16
NH – Severe Storms and Flooding	DR		X	Х	Feb 17
TX - Severe Winter Storm	DR		Χ	Х	Feb 21
VT – Severe Winter Storm and Flooding	DR		Х	Χ	Feb 21
TN - Severe Winter Storm	DR		Х	Х	Feb 17
Bear River Band of the Rohnerville Rancheria - Earthquake			Χ	Х	Feb 16
NY - Severe Winter Storm and Snowstorm	DR		Χ	Х	Feb 23
OR – Severe Winter Storm, Straight-line Winds, Flooding, Landslides, and Mudslides	DR		Х	Х	Feb 27





Helping people before, during, and after disasters.



Scan to subscribe to this briefing.