#### **FEMA National Watch Center**

# Daily Operations Briefing

Wednesday, March 8, 2023 8:30 a.m. ET



# **National Current Ops / Monitoring**

<b>New Significant Incidents</b>	/ Ongoing Ops

No significant incidents / operations

#### **Hazard Monitoring**

- Heavy snow California
- Heavy rain and flash flooding Southern Plains and Lower Mississippi Valley

#### **Disaster Declaration Activity**

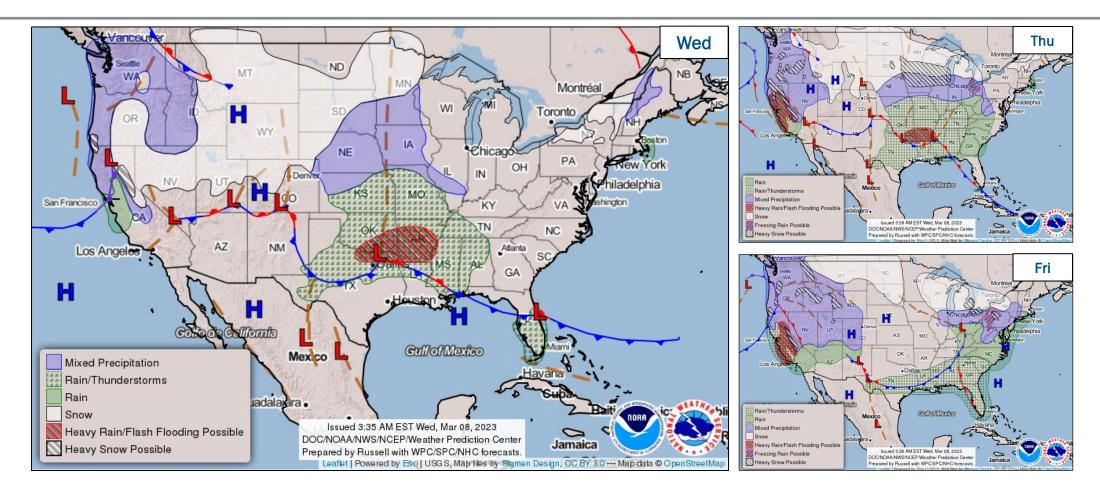
No new declaration activity

#### **Event Monitoring**

No significant events

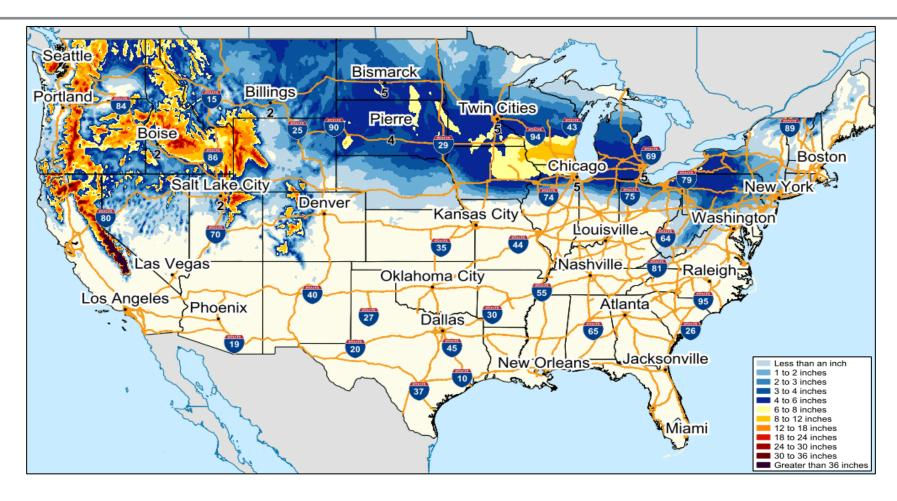


### **National Weather Forecast**



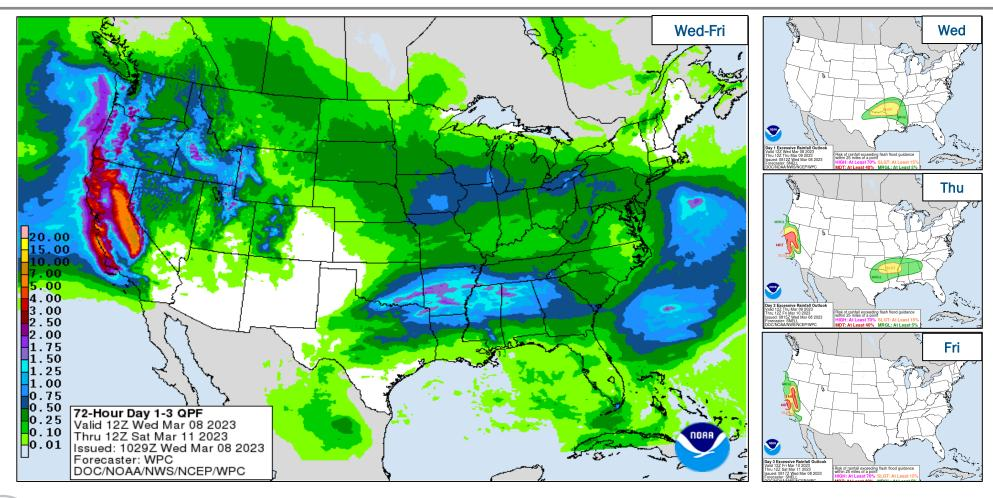


### **Snowfall Forecast**





# **Precipitation & Excessive Rainfall**

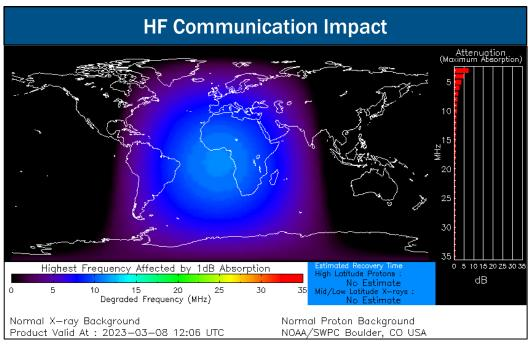





## **Space Weather Outlook**

	Space Weather Activity	Geomagnetic Storms	Solar Radiation	Radio Blackouts	
Past 24 Hours	None	None	None	None	
Next 24 Hours	None	None	None	None	

For further information on NOAA Space Weather Scales refer to: <a href="http://www.swpc.noaa.gov/noaa-scales-explanation">http://www.swpc.noaa.gov/noaa-scales-explanation</a> For further information on Sunspot Activity refer to: <a href="https://www.swpc.noaa.gov/phenomena/sunspotssolar-cycle">https://www.swpc.noaa.gov/phenomena/sunspotssolar-cycle</a>







# **FEMA Common Operating Picture**

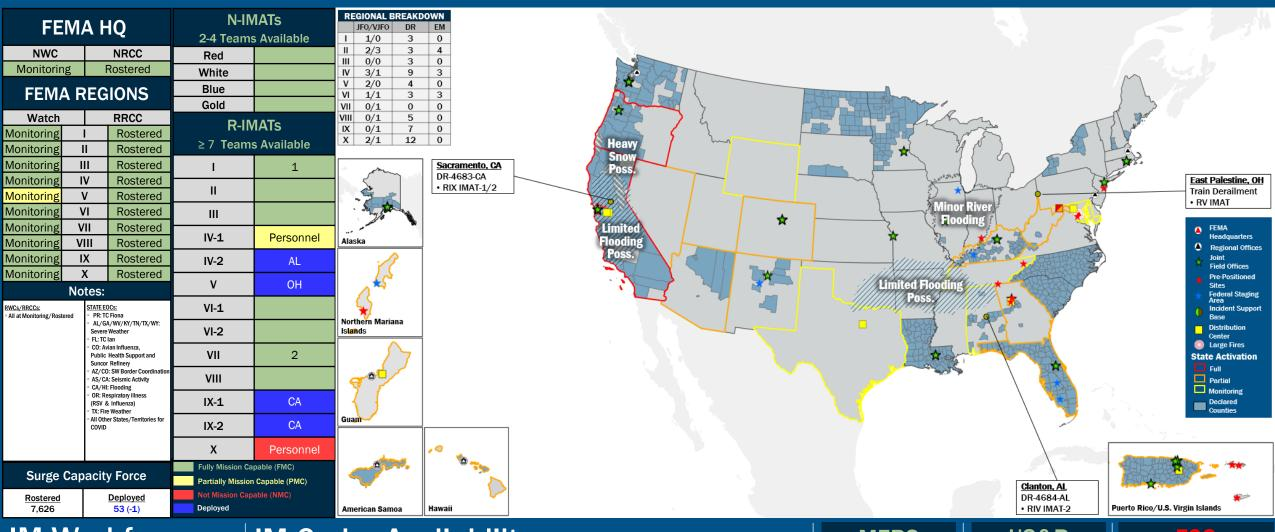
Joint Field Offices

Virtual Joint Field Offices

Major Disasters

Emergency Declarations

Wednesday March 8, 2023 8:30 a.m. ET



### **IM Workforce**

13,400 (-2) Assigned 3,961 (+114) Unavailable 5,523 (+4) Deployed

29% (-1) / 3,916 (-120) Available

### IM Cadre Availability ≤ 25% Availability

Civil Rights: 21% (26/122); Disability Integration: 11% (7/61); Environmental Planning and Historic Preservation: 20% (169/830); Field Leadership: 19% (27/143); Hazard Mitigation: 16% (200/1,213); Human Resources: 20% (32/161); Operations: 18% (65/357); Public Assistance: 12% (260/2,175); Planning: 16% (74/462); Safety: 15% (12/79)

#### **MERS**

36 Assigned
0 Unavailable

0 Deployed

36 Available

#### US&R

28 Assigned 3 Unavailable 0 Deployed

25 Available

### FCO

49 Assigned
2 Unavailable
38 (+1) (24 FCOR) Deployed

9 (-1) Available

# **Joint Preliminary Damage Assessments**

Region	State /	Incident	IA	Number o	011	
	Location		PA	Requested	Complete	Start - End
II	NO.	Severe Winter Storm	IA	0	0	N/A
	NY	Dec 23-25	PA	5	0	1/24 - TBD
IV		Feb 14-24	IA	0	0	N/A
	KY		PA	22	0	3/3 - TBD
		Severe Storms & Tornadoes Mar 3-5	IA	0	0	N/A
			PA	24	0	3/8 - TBD
VI	TX	Winter Storm	IA	0	0	N/A
		Jan 29 to TBD	PA	23	0	TBD
	AR Winter Storm Jan 30 to TBD	Winter Storm	IA	0	0	N/A
		Jan 30 to TBD	PA	10	5 (+3)	3/6 - TBD
IX	Navajo Nation	Severe Winter Snowstorm Jan 19	IA	0	0	N/A
			PA	1	1 (+1)	2/27 - 3/3



# **Declaration Requests in Process – 12**

State / Tribe / Territory - Incident Description	Туре	IA	PA	НМ	Requested
Choctaw Nation of Oklahoma - Tornadoes	DR		Х	Х	Jan 3
WV – Severe Storms, Flooding, Landslides, and Mudslides (Appeal)	DR	Х	Х	Х	Jan 27
TX - Severe Storms and Tornadoes	DR	Χ		Х	Feb 7
ME – Severe Storms and Flooding	DR		Х	Х	Feb 16
NH – Severe Storms and Flooding	DR		Х	Х	Feb 17
TX - Severe Winter Storm	DR		Х	Х	Feb 21
VT – Severe Winter Storm and Flooding	DR		Х	Х	Feb 21
TN - Severe Winter Storm	DR		Х	Х	Feb 17
Bear River Band of the Rohnerville Rancheria - Earthquake	DR		Х	Х	Feb 16
NY - Severe Winter Storm and Snowstorm	DR	Χ	Х	Х	Feb 23
OR – Severe Winter Storm, Straight-line Winds, Flooding, Landslides, and Mudslides	DR		Х	Х	Feb 27
CA - Heat Dome and Wildfires (Appeal)	DR		Х	Х	Mar 5





Helping people before, during, and after disasters.



Scan to subscribe to this briefing.