FEMA National Watch Center

Daily Operations Briefing

Thursday, April 13, 2023 8:30 a.m. ET



National Current Ops / Monitoring

New Significant Incidents	/ Ongoing Ops

Flooding – South Florida

Hazard Monitoring

- Critical Fire Weather Southern and Central Plains
- Severe Thunderstorms Southeast
- Heavy Snow Northern Rockies

Disaster Declaration Activity

No new declaration activity

Event Monitoring

No significant events



Flooding – South Florida

Current Situation: (Media, as of 8:00 a.m. ET)

Overnight Flash Flood Warnings were issued for the greater Ft. Lauderdale metro area. Media reports more than a foot of rainfall with some minor flood impacts. Another 2-4 inches expected throughout the day. No injuries or fatalities have been reported. No request for FEMA assistance.

Lifeline Impacts: (FEMA R4 Advisory, as of 7:10 a.m. ET)

Safety and Security:

Broward County schools are closed

Energy: (DOE Eagle-I as of 7:30 a.m. ET)

Minimal power outages (less than 1%) reported statewide

Transportation:

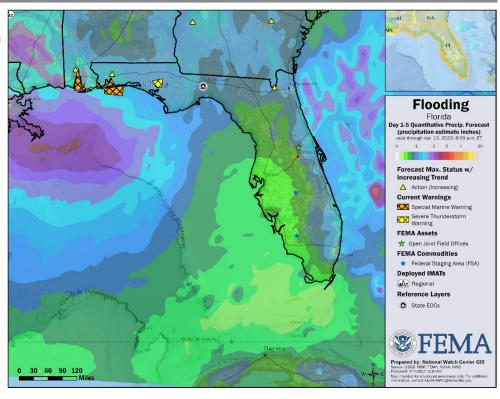
- Multiple roads are flooded throughout affected area
- The Fort Lauderdale/Hollywood International Airport is expected to remain closed until noon today

State / Local Response:

FL EOC is at Partial Activation (Hurricane Ian)

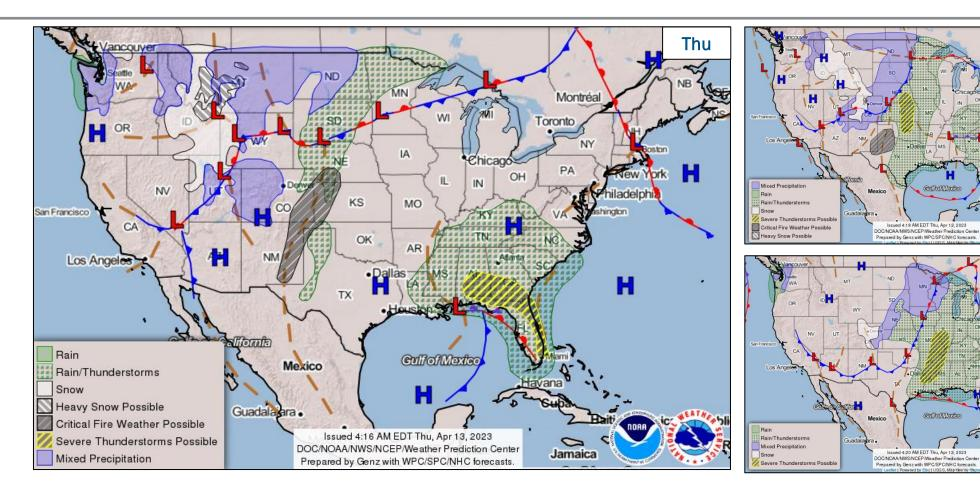
FEMA / Federal Response:

NWC in coordination with Region IV will continue to monitor





National Weather Forecast

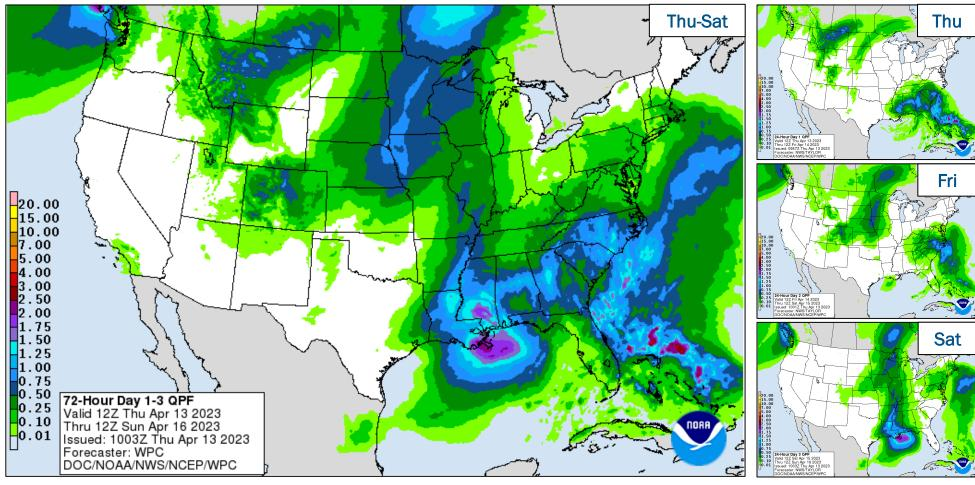




Fri

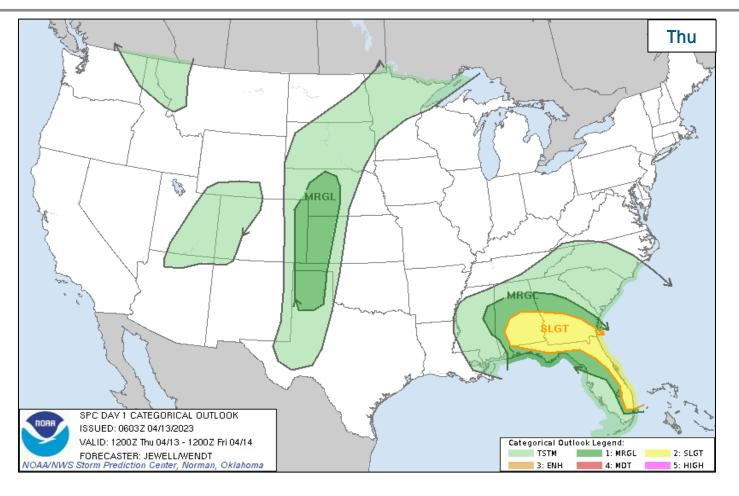
Sat

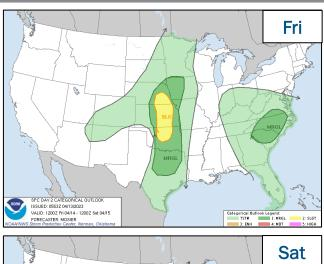
Precipitation Forecast





Severe Weather Outlook

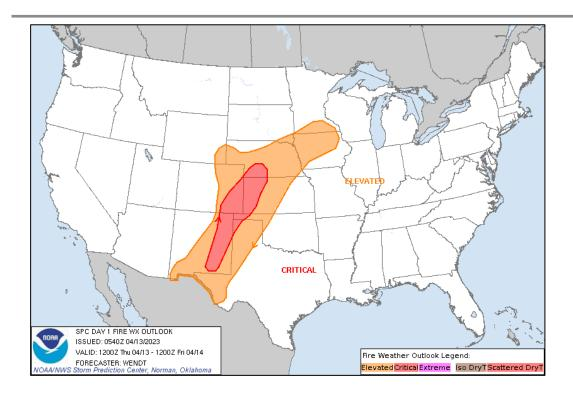


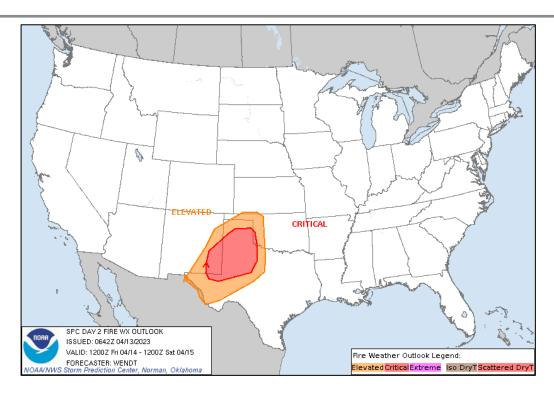






Fire Weather Outlook

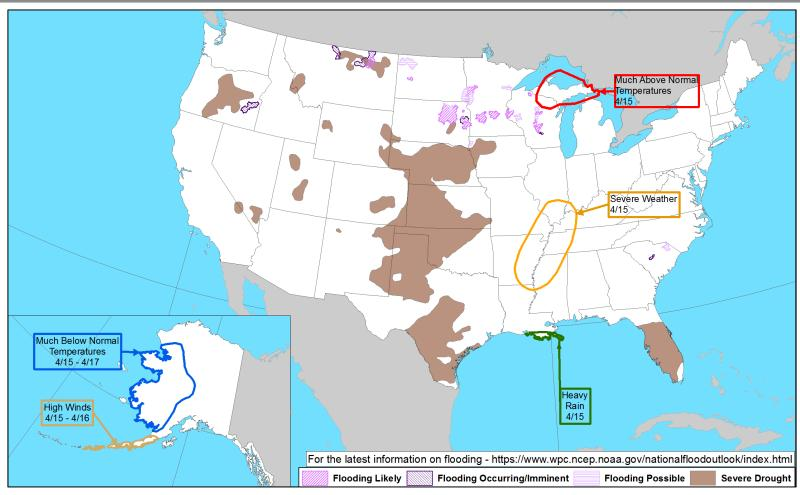




Today Tomorrow



Hazards Outlook – April 15-19





FEMA Common Operating Picture

11 + 8

oint Field Virtual Joint

Field Offices

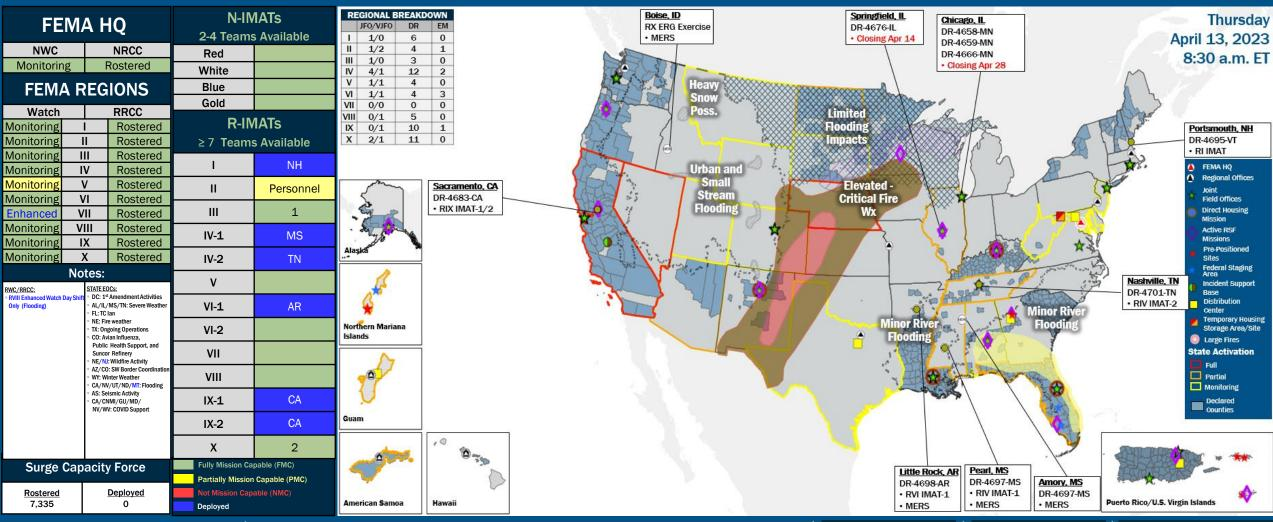
Offices

oddns Di

Major Emergency
Disasters Declarations

Direct Housing
Missions

RSF-Supported Disasters



IM Workforce

13,408 (+15) Assigned 4,427 (+182) Unavailable 5,690 (+80) Deployed

IM Cadre Availability ≤ 25% Availability Civil Rights: 7% (9/127); Disaster Field Training Operations: 24% (22/92); Dis

Civil Rights: 7% (9/127); Disaster Field Training Operations: 24% (22/92); Disability Integration: 3% (2/59); External Affairs: 22% (110/496); Environmental Planning and Historic Preservation: 14% (113/827); Field Leadership: 12% (17/139); Hazard Mitigation: 11% (131/1,204); Human Resources: 6% (10/164); Interagency Recovery Coordination: 22% (65/302); Operations: 17% (60/357); Public Assistance: 13% (274/2,168); Planning: 13% (60/447); Safety: 5% (4/79); Security: 17% (24/144)

MERS

36 Assigned 0 Unavailable

3 Deployed

33 Available

US&R

28 Assigned2 Unavailable

0 Deployed

26 Available

FCC

48 Assigned 5 (+1) Unavailable 37 (25 FCOR) Deployed

6 (-1) Available

25% / 3,291 (-247) Available

Joint Preliminary Damage Assessments

Dogian	State / Location	Incident	IA	Number	of Counties	Chart Food
Region			PA	Requested	Complete	Start - End
,	NH	NH Snow Storm Mar 13-15	IA	0	0	N/A
'			PA	3	0	4/10 - TBD
II	NY Severe winter storm	Severe Winter Storm	IA	0	0	N/A
l II		PA	7	5	1/24 - TBD	
	AL	AL Severe Storms Mar 24-25	IA	5	0	4/27 - TBD
IV			PA	11	0	4/27 - TBD
IV	GA	Severe Storms Mar 24-25	IA	2	2 (+2)	4/4 - 4/12
			PA	12 (+12)	0	4/17 - TBD
VI	TX Winter Storm Jan 29 and continuing	Winter Storm	IA	0	0	N/A
VI		PA	29	18	3/6 - TBD	
	CA Hoopa Valley Tribe	Severe Weather and Flooding	IA	9	9	3/18 - TBD
IX		Mar 9 and continuing	PA	39	19	3/18 - TBD
		·	IA	1	0	3/24 - TBD
			PA	1	1	3/24 - 3/25



Declaration Requests in Process - 8

State / Tribe / Territory - Incident Description	Туре	IA	PA	НМ	Requested
Choctaw Nation of Oklahoma - Tornadoes	DR		Х	Х	Jan 3
TX – Severe Winter Storm	DR		Х	Х	Feb 21
CA - Heat Dome and Wildfires (Appeal)	DR		Х	Х	Mar 5
ND - Severe Winter Storm	DR		Х	Х	Mar 21
KY – Severe Storms, Straight-line Winds, Flooding, Landslides, and Mudslides	DR		Х	Х	Mar 27
IL – Severe Storms, Straight-line Winds, & Tornadoes	EM		Х		Apr 5
Hoopa Valley Tribe - Severe Winter Storms, Snowstorm, and Mudslides	DR	Х	Х	Х	Apr 5
IN – Severe Storms, Straight-line Winds, Tornadoes, and Flooding	DR	Χ	Χ	Х	Apr 6



FCO Senior Leadership COP Brief DR-4684-AL

FCO-Kevin Wallace, Sr.

INDIVIDUAL ASSISTANCE SUMMARY

Registrations 6K

Individuals and **Households Program** \$8M

Small Business Admin Loans \$9M

Housing Assistance \$6M

NFIP Payouts N/A

Other Needs Assistance \$1M

Transitional Shelter Assistance N/A

STAFF SUMMARY

Total Staff: 84 | Coach/Evaluators: 6

Staff by Proficiency Level

53

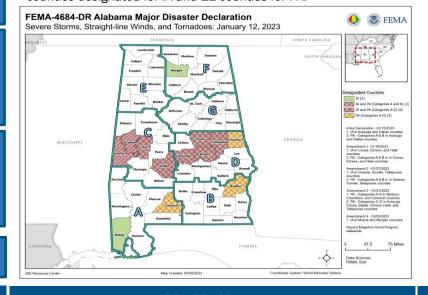
31

Oualified Trainee/Candidate

100%

INCIDENT SUMMARY

On January 15, 2023, a Major Disaster Declaration was approved for the State of Alabama designating IA and PA (Cat. A and B) for two counties, and Hazard Mitigation throughout the State. Four amendments to the declaration have been added for a total of 10 counties designated for IA and 11 counties for PA.



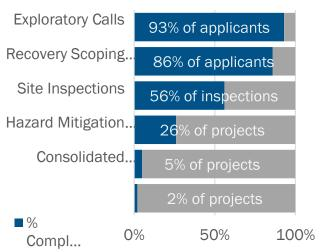
Applicants 29 Projects 73

\$ Obligated \$765K

Life of Disaster est. \$22M

PUBLIC ASSISTANCE SUMMARY

% of Phase Complete



FCO ASSESSMENT

Priorities

- Focus: Deliver Integrated Recovery strategies and outcomes focusing on equity and resilience.
- Community Recovery: Build recovery capacity in Alabama at the state, county, and community levels to enhance resilience and preparedness.

Outcomes

· Community Recovery: Resilient recovery of SLTT communities

TRANSITION TIMELINE

Individual Assistance thru 07/2024

Public Assistance thru 08/2023

Hazard Mitigation thru 03/2023

Interagency Recovery Coordination thru TBD



FCO Senior Leadership COP Brief

Recovery Support Functions (RSF)

		Recovery Support Functions (RSF)					
		Recovery Outcomes					
	Hou	sing: Adequate, resilient, accessible, and affordable housing					
Housing	1	All survivors whose primary residences were damaged or destroyed or were displaced by the disaster have returned and re-established residence in permanent housing within the affected community					
	2	Survivors can afford post-disaster permanent housing units within the affected community without post-disaster assistance					
	3	Post-disaster permanent housing units in the affected community meet or exceed recognized residential codes and standards and incorporate recommended mitigation measures appropriate to the area's hazards (e.g., flooding, fire, high winds), or include resiliency measures					
	4						
	5						
	Ecor	nomic: Sustainable, diversified and resilient economy					
Economic	1	Business activities are resumed and restored, including those local and marginalized businesses and major employers					
	2	Local and state government ability to facilitate and regulate business activities is restored					
con	3	Tax base and revenue streams from businesses are restored					
ŭ	4	Communities have Comprehensive Economic Development Strategies that measures the recovery process					
	5	Financial activities essential to credit and insurance coverage and flows are restored					
ity	Com	munity Recovery: Resilient recovery of SLTT communities					
apaci	1	Community Conditions Assessment + Community Profiles					
Community Planning & Capacity Building	2	Status of emergency plans, such as the Mitigation plan and Pre-Disaster Recovery Plan					
	3	Community engagement and communication strategy is in place for long-term recovery plan or strategy					
	4	Mitigation and recovery projects have been implemented					
Com	5	Inclusive communications strategy developed for long-term recovery planning or strategy					



FCO-Kevin Wallace, Sr.

		Recovery Outcomes
	Infra	structure: Restored, modernized, hardened and resilient systems
Infrastructure Systems	1	Power systems and fuel delivery services have been repaired, modernized, and strengthened for future disasters
	2	Water systems, dams, levees, and service capacities have been repaired, modernized, and strengthened for future disasters
	3	Communication systems and services have been repaired, modernized, and strengthened against future disasters
	4	Public and private transportation systems, to include those supporting marginalized areas are repaired and reliable
	5	Government and PNP facilities have been repaired, modernized and strengthened for future disasters
	HSS	: Sustainable and resilient health education and social service systems
Ses	1	Households have safe drinking water and no hazardous and toxic materials
Health & Social Services	2	Healthcare providers have resumed capacity to meet chronic or long-term health needs, as well as primary and emergency care
	3	Ensure survivors are provided necessary behavioral health and disaster case management services.
	4	Social Assistance programs that support vulnerable populations, e.g., have resumed delivery of financial and other materiel support and services to vulnerable segments of the community's population
	5	Schools are fully operational & providing full academic programs and can provide a safe, sanitary, and supportive environment
S.	NCR	Restored, preserved, risk-resistant and resilient resources
eo nos	1	Natural resources in the affected community, to include socially marginalized, have been restored to protect people and ecosystems
Vatural & Cultural Resources	2	Resources associated with entertainment, education, recreation, and tourism have been repaired, and public accessibility restored
	3	Access to raw material and other commodities that sustain the local economy has been restored
	4	Sites and artifacts associated with the community's heritage and identity have been stabilized/protected, and public accessibility to these sites has been restored
_	5	

Recovery Outcomes

COMMUNITY PLANNING & CAPACITY BUILDING: Resilient recovery of SLTT communities

Outcome Indicator (C3): Community engagement and communication strategy is in place for long-term recovery plan or strategy

- Selma Long Term Recovery (LTRC) began forming two weeks after the tornadoes
- Coalition of nine federal agencies and four external and supporting partners
- Planning Cell was developed to support the City's Planning and Development office





Helping people before, during, and after disasters.



Scan to subscribe to this briefing.