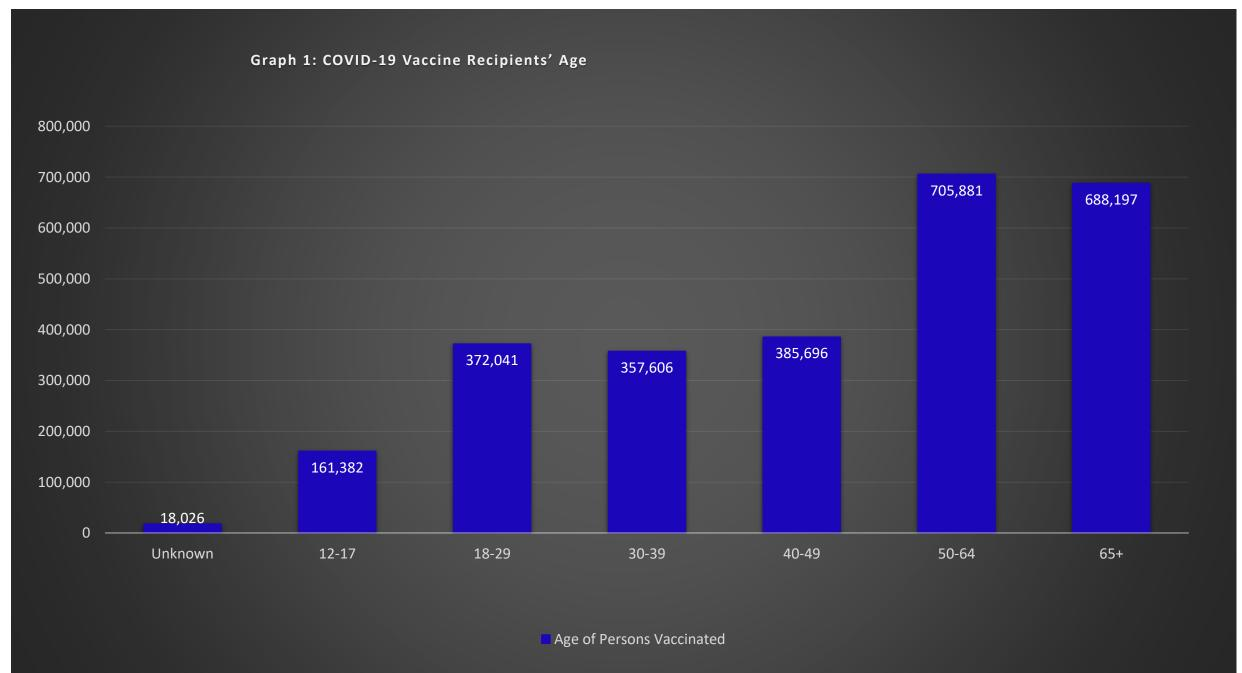
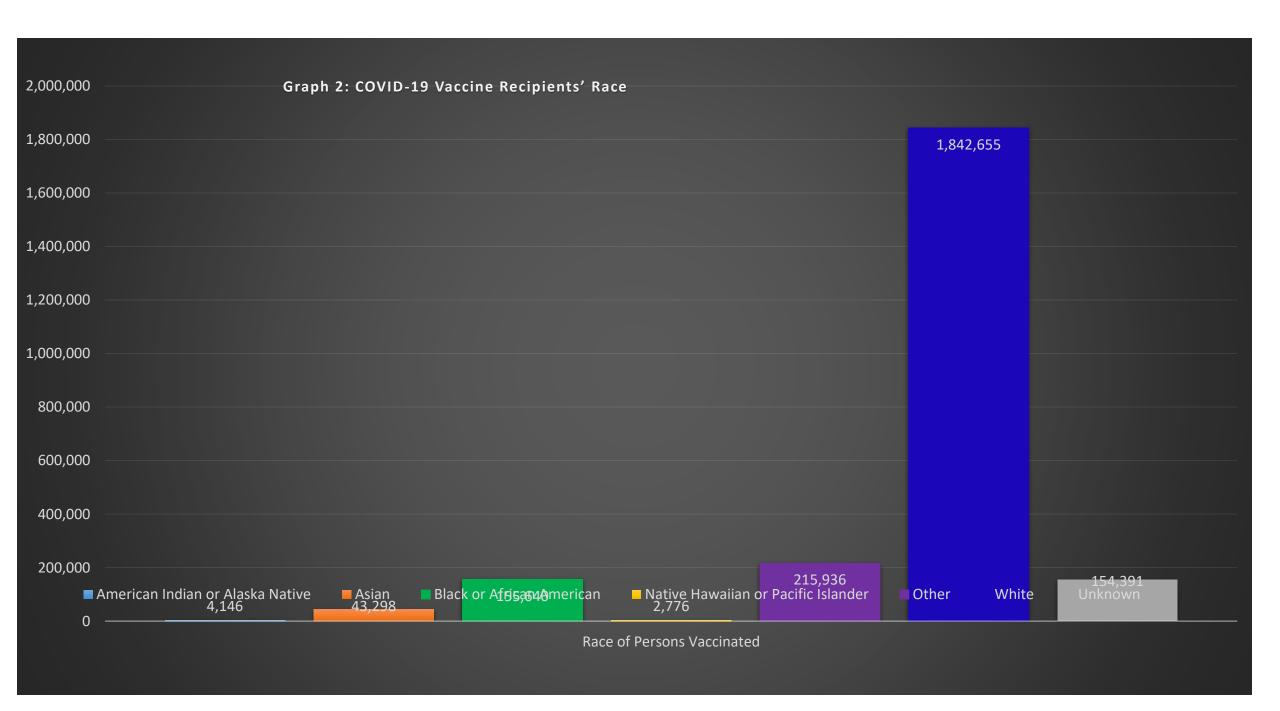
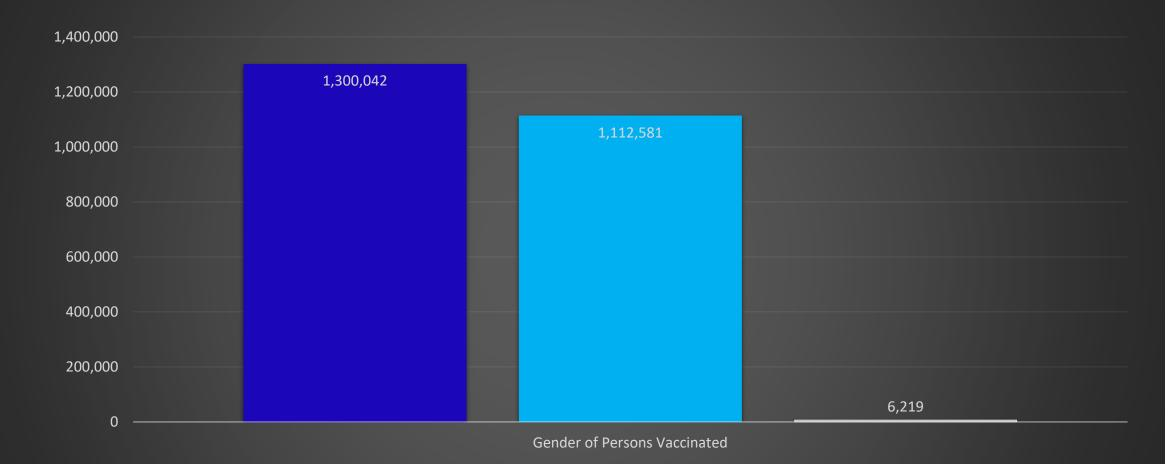
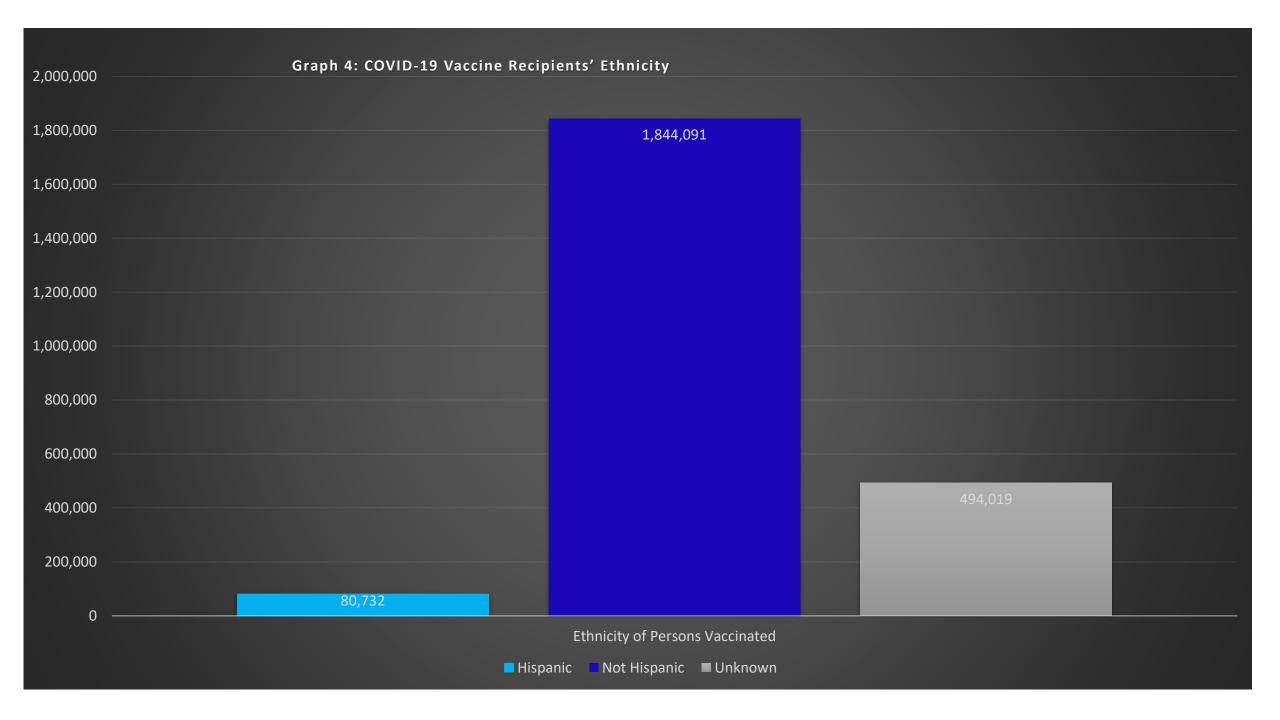
Statewide Demographics of COVID-19 Vaccine Recipients in Kentucky as of 9-27-2021





Graph 3: COVID-19 Vaccine Recipients' Gender





Age	% of Total Vaccinated	Eligible Number of KY Population by Age	% of the Population Received at least 1-dose
All	N/A	4,467,673	60%
12+	N/A	3,806,167	71%
18+	N/A	3,464,802	73%
12-17	6.0%	341,365	47%
18-29	13.9%	723,424	51%
30-39	13.4%	558,458	64%
40-49	14.4%	551,093	70%
50-64	26.4%	881,263	80%
65+	25.8%	750,564	92%

Table 3: COVID-19 Vaccine Recipients' Gender

Gender	% of Total Vaccinated	Eligible Number of KY Population by Gender	% of the Population Received at least 1-dose
Female	53.9%	1,944,444	67%
Male	46.1%	1,861,723	60%

Table 2: COVID-19 Vaccine Recipients' Race

Race	% of Total Vaccinated	Eligible Number of KY Population by Race	% of the Population Received at least 1-dose
American Indian / Alaskan Native	0.2%	11,379	36%
Asian	1.9%	59,630	73%
Black or African American	6.9%	314,265	50%
Native Hawaiian / Pacific Islander	0.1%	3,395	82%
White	81.4%	3,359,453	55%
Other	9.5%		

Table 4: COVID-19 Vaccine Recipients' Ethnicity

Ethnicity	% of Total Vaccinated	Eligible Number of KY Population by Ethnicity	% of the Population Received at least 1- dose
Hispanic	4.2%	129,477	62%
Non-Hispanic	95.8%	3,676,690	50%

NOTES

- Data Source Ages: CDC's Tiberius System.
 - On July 19th, Tiberius introduced new functionality that allows data to be updated and deleted as duplicates or incomplete data are identified and corrected. Therefore, the data on this report may fluctuate as the data in Tiberius is updated or deleted.
 - On Sept 13th, Transition to data for all Kentuckians vaccinated vs vaccinations in Kentucky & change in periodicity parameters, resulted in decreased Unknowns and a one-time increase in Unique Persons Vaccinated / Unique Kentuckians Vaccinated. Unknown counts are included in the All ages, 12 and older & 18 and older
- Data Source Gender, Race, Ethnicity: Kentucky Immunization Registry (KYIR).
 - Data may vary from federal sources due to delays, methodology & de-duplication differences
- All Data is based on unique patients vaccinated and reflects first dose recipients
- Population Source All Tables: 2019 CDC Wonder Population (for any Age data reported on or after Sept 13th).