Oregon's Weekly Surveillance Summary Novel Coronavirus (COVID-19)



Oregon Public Health Division

Published September 2, 2020

### **Background**

COVID-19 Weekly Report data will be finalized every Sunday at 11 p.m. PDT, and the report will be published on Wednesday. Please note that the data reported here are continually being updated. For daily up-to-date information, visit the OHA COVID-19 web page: https://govstatus.egov.com/OR-OHA-COVID-19.

As of 11 p.m. Sunday, August 30, there have been 26,713 cases of COVID-19 reported to the Oregon Health Authority. Of these, 1,310 (4.9%) are "presumptive" cases—i.e., people with COVID-19-like symptoms and close contact with a confirmed case, but who did not have a confirmatory laboratory test. Though not confirmed, presumptive cases are highly likely to have COVID-19, given their specific symptoms and known exposure. Presumptive cases are encouraged to seek testing to confirm that they do have COVID-19. Presumptive cases who test positive are recategorized as confirmed cases.

These data represent a snapshot of COVID-19 risk factors and clinical and demographic characteristics of cases, and they include data on cases with pending investigations. Not all cases have been interviewed at the time of this report. The data shown in this report come from Oregon's electronic disease surveillance system for reportable diseases.

During the week of August 23–August 29,\* 26,550 Oregonians were tested for COVID-19, and 4.4% of them had a positive result.† Not all positive tests represent new cases; some are from specimens collected from people who had already been counted as presumptive cases. The number includes tests done at all locations, including commercial non-hospital-based laboratories, hospital laboratories and Oregon State Public Health Laboratory.

#### **Weekly Report Summary**

During Monday, August 24, through Sunday, August 30, OHA recorded 1,558 new cases of COVID-19 infection—down 8.6% from last week's tally of 1,704 and Oregon's lowest weekly total since the end of June. 4.4% of tests completed were positive—the lowest proportion in two months. Thirty-nine Oregonians were reported to have died, up from 32 last week. The 26,713 cases reported in Oregon to date computes to 631 cases per 100,000 Oregonians; of these, 459 Oregonians—1.7% of all cases reported to date—have died with COVID-19, giving a mortality rate of 11 deaths per 100,000 Oregonians. Recent data on mortality in Oregon, including deaths related to COVID-19, are available at <a href="https://public.tableau.com/profile/oha.center.for.health.statistics">https://public.tableau.com/profile/oha.center.for.health.statistics</a>.

The age group with the highest incidence of reported infection continues to be 20–29-year-olds, with rates decreasing in subsequent decades of life. Through April 18, 51% of reported cases had been among persons ≥50 years of age; since then, 85% of cases have been among persons <50. COVID-19 hospitalization and death rates increase with age, however; 220 (48%) of the 459 deaths have been among persons at least 80 years of age, and 339 (74%) in persons 70 and older. Of cases with known ethnicity, Hispanics accounted for 31% through April 18; since then, 47% have been Hispanic (Figure 3; Table 4). Additional data are available at <a href="https://public.tableau.com/profile/oregon.health.authority.covid.19#!/vizhome/OregonCOVID-19CaseDemographicsandDiseaseSeverityStatewide/DemographicData">https://public.tableau.com/profile/oregon.health.authority.covid.19#!/vizhome/OregonCOVID-19CaseDemographicsandDiseaseSeverityStatewide/DemographicData</a>.

About two-thirds of cases reported contact with a confirmed case, most commonly from someone in their household (Figures 1 & 6). Outbreaks in care facilities (Table 5) and workplaces (Table 7) continue to be

<sup>\*</sup> This date range aligns with CDC's "MMWR week."

<sup>&</sup>lt;sup>†</sup> Does not include antibody (serology) tests. Percent positivity is now calculated using specimen collection date.

Oregon's Weekly Surveillance Summary Novel Coronavirus (COVID-19)



### Oregon Public Health Division

Published September 2, 2020

reported and investigated by local public health authorities. A plurality continues to be "sporadic" (Figure 1), meaning that no source for the case was identified.

#### Clinical Characteristics, Risk Factors and Demographic Characteristics

Figure 1 shows the number of cases reported by week of onset and epidemiologic link. Figure 2 shows the number of sporadic cases reported by week of onset and race. Figure 3 shows the number of sporadic cases reported by week of onset and ethnicity. Figure 4 provides information on signs and symptoms from all COVID-19 cases. Of 26,713 cases, 20,305 (76.0%) reported having signs and symptoms of COVID-19. The most commonly reported symptoms are cough (n=13,511, 50.6%) and headache (n=12,830, 48.0%). Figure 3 provides information on the percentage of COVID-19 cases that report symptoms. Figure 4 provides information on risk factors from all COVID-19 cases. The most common risk factors are having contact with a known COVID-19 case prior to symptom onset (n=18,228, 68.2%) and having underlying medical conditions (n=12,167, 45.5%). Note that a person may report more than one sign/symptom or risk factor.

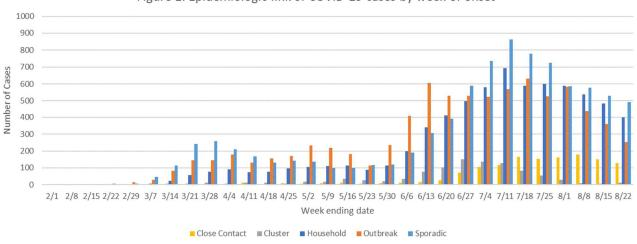
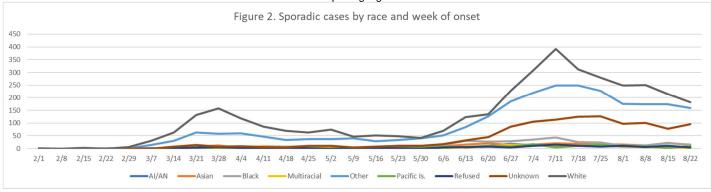


Figure 1. Epidemiologic link of COVID-19 cases by week of onset

Where displayed by week in this report, case data are categorized by week of reported symptom onset, not by date of case report. This results in reduced numbers in the most recent week or more due to reporting lags.

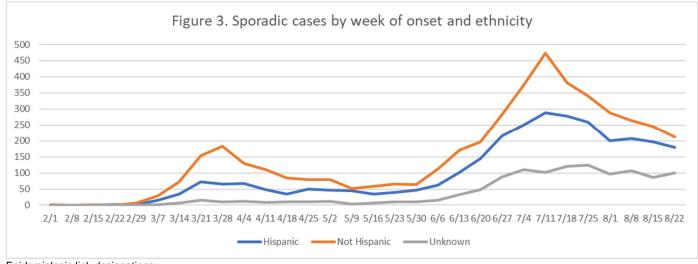


Oregon's Weekly Surveillance Summary Novel Coronavirus (COVID-19)



### Oregon Public Health Division

Published September 2, 2020



Epidemiologic link designations

Sporadic: Cases who do not have known exposure to another case or outbreak.

Outbreak: Cases who have a shared, defined exposure with at least one other case. For example, a defined exposure could be an event, a workplace, a congregate facility, etc.

Cluster: Cases who had contact with another case, but the exposure is not well defined. For example, cases from two households who interacted many times prior to illness onset.

Household: Cases who were exposed to another case in their household.

Close contact: Cases who were exposed to another case, not in their household. This designation was added on 7/15.

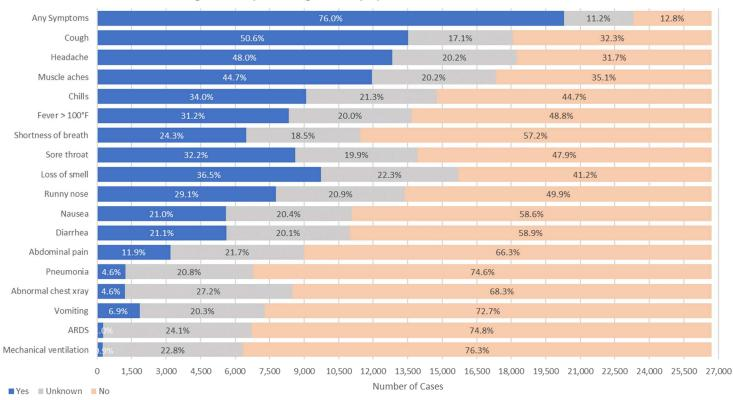
Due to the lag between case reporting and case investigation, the proportion of cases categorized as sporadic is high in the most recent week or more; some of these cases will be recategorized after investigation is completed.

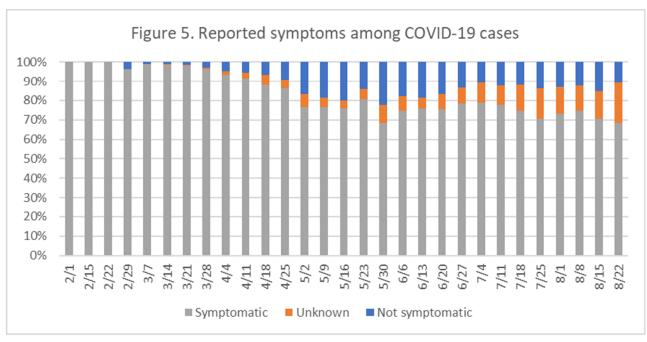
Oregon's Weekly Surveillance Summary Novel Coronavirus (COVID-19)



Oregon Public Health Division

Figure 4. Reported signs and symptoms for all COVID-19 cases





Oregon's Weekly Surveillance Summary Novel Coronavirus (COVID-19)



### Oregon Public Health Division

Published September 2, 2020

Figure 6. Reported risk factors from all COVID-19 cases Contact with confirmed 11.0% 20.8% Congregate living\* 13.9% 73.2% Health care worker 14.6% 75.5% 2.2% Direct patient care \*\* 26.2% Travel outside of home 16.2% 67.3% area Underlying conditions\*\*\* 8.8% 45.6% 1,500 3,000 4,500 6,000 7,500 9,000 10,500 12,000 13,500 15,000 16,500 18,000 19,500 21,000 22,500 24,000 25,500 27,000 Number of cases ■ Yes ■ Unknown No

The following tables show the demographic characteristics for all COVID-19 cases. Tables 1 and 2 show case counts and severity by demographic categories. Figures 7 and 8 show the case demographic distribution by week of onset. Tables 3 and 4 show race and ethnicity, respectively. Figures 9 and 10 show race and ethnicity by week of onset, respectively.

Table 1. Severity and rates of COVID-19 by sex

Sex	Cases	% of total cases	Cases per 100,000a	Hospitalized	% Hospitalized	Deaths	Case fatality
Male	12,814	48.0%	595.8	1129	8.8%	264	2.1%
Female	13,817	51.7%	642.4	1020	7.4%	195	1.4%
Non-Binary	3	0%	n/a	0	0.0%	0	0%
Not available	79	0%	n/a	0	0.0%	0	0%
Total	26,713	100.0%	630.6	2,149	8.0%	459	1.7%

<sup>&</sup>lt;sup>a</sup> Population data were compiled from the 2019 Annual Oregon Population Report, which is produced by the Population Research Center, Portland State University

<sup>\*</sup>Congregate living situations include, but are not limited to, long-term care facilities, group homes, prisons, and shelters. Data include people with confirmed cases who live or work in congregate living situations.

<sup>\*\*</sup>Direct patient care is only asked if a case is a healthcare worker or volunteer. The denominator is the number of healthcare workers or volunteers.

<sup>\*\*\*</sup>Underlying medical conditions include cardiovascular disease, chronic liver disease, chronic lung disease, chronic renal disease, current or former smoker, diabetes mellitus, immunocompromised condition, neurologic and neurodevelopmental conditions, obesity, or other chronic diseases.

Oregon's Weekly Surveillance Summary Novel Coronavirus (COVID-19)



### Oregon Public Health Division

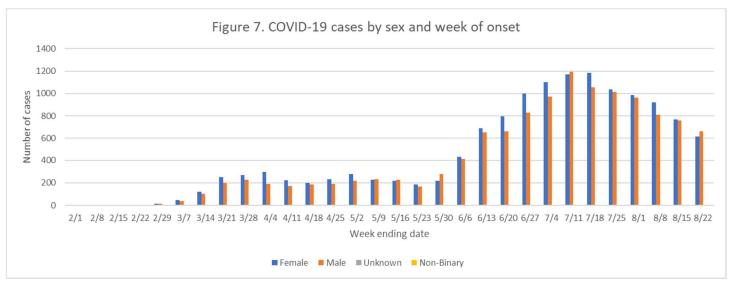


Table 2. Severity and rates of COVID-19 by age group

Age group	Cases	% of total cases	Cases per 100,000ª	Hospitalized	% Hospitalized	Deaths	Case fatality
0-9	1,243	4.7%	259.0	22	1.8%	0	0%
10-19	2,751	10.3%	553.8	28	1.0%	0	0%
20-29	5,790	21.7%	1042.7	146	2.5%	2	0%
30-39	4,707	17.6%	813.2	184	3.9%	5	0%
40-49	4,398	16.5%	809.4	247	5.6%	7	0.2%
50-59	3,401	12.7%	635.6	354	10.4%	29	0.9%
60-69	2,172	8.1%	402.7	417	19.2%	77	3.5%
70-79	1,290	4.8%	379.3	418	32.4%	119	9.2%
80+	939	3.5%	560.1	330	35.1%	220	23.4%
Not available	22	0.1%	-	3	-	0	0.0%
Total	26,713	100.0%	630.6	2,149	8.0%	459	1.7%

<sup>&</sup>lt;sup>a</sup>Population data were compiled from the 2019 Annual Oregon Population Report, which is produced by the Population Research Center, Portland State University

Oregon's Weekly Surveillance Summary Novel Coronavirus (COVID-19)



### Oregon Public Health Division

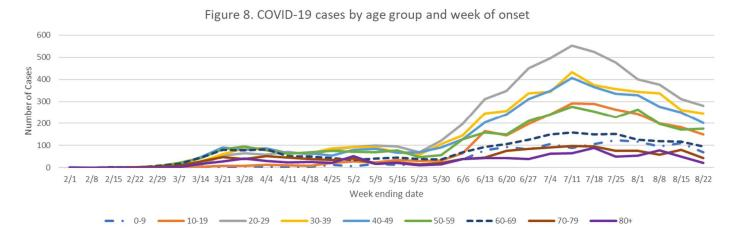


Table 3. Severity and rates of COVID-19 by race<sup>a</sup>

Race	Cases	% of total cases	Cases per 100,000 <sup>b</sup>	Hospitalized	% Hospitalized	Deaths	Case fatality
White	10,688	40.0%	298.9	1154	10.8%	304	2.8%
Black	919	3.4%	1138.3	90	9.8%	11	1.2%
Asian	751	2.8%	414.7	85	11.3%	18	2.4%
American Indian/Alaska Native	652	2.4%	1337.8	67	10.3%	10	1.5%
Pacific Islander	521	2.0%	3136.3	71	13.6%	7	1.3%
Other	9,374	35.1%	n/a	515	5.5%	41	0.4%
>1 race	502	1.9%	249.8	26	5.2%	6	1.2%
Not available	3,306	12.4%	n/a	141	4.3%	62	1.9%
Total	26,713	100.0%	630.6	2,149	8.0%	459	1.7%

<sup>&</sup>lt;sup>a</sup>During the case investigation, people are asked to self-report their race, ethnicity, tribal affiliation, country of origin, or ancestry.

<sup>&</sup>lt;sup>b</sup>National Center for Health Statistics (NCHS). Estimates of the resident population of the U.S. by year, county, age, bridged race, Hispanic origin, and sex (Vintage 2018). 2) Census Bureau Population Estimates: U.S. Census bureau, Population Division, Annual Estimates of the Resident Population by Age, Sex, Race, and Hispanic Origin for counties (Vintage 2018)

<sup>°9,132 (97.4%)</sup> of the 9,374 persons who identify as "Other" race also self-identify as Hispanic or Latino.

Oregon's Weekly Surveillance Summary Novel Coronavirus (COVID-19)



### Oregon Public Health Division

Published September 2, 2020

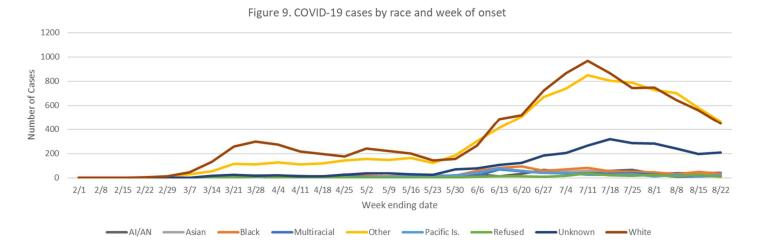
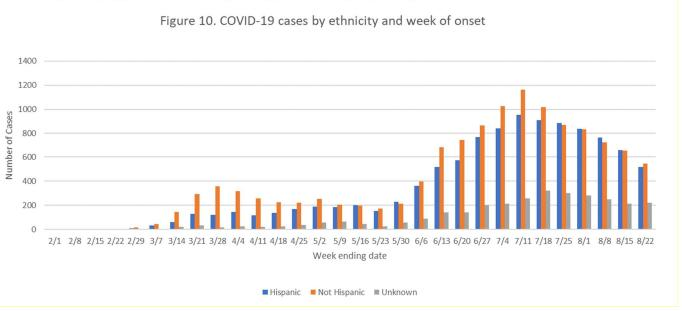


Table 4. Severity and rates of COVID-19 by ethnicity

Ethnicity	Case count	% of total cases	Cases per 100,000ª	Hospitalized	% Hospitalized	Deaths	Case fatality
Hispanic	10,721	40.1%	1971.6	598	5.6%	55	0.5%
Non-Hispanic	12,721	47.6%	344.5	1363	10.7%	321	2.5%
Not available	3,271	12.2%	n/a	188	5.7%	83	2.5%
Total	26,713	100.0%	630.6	2,149	8.0%	459	1.7%

<sup>a</sup>National Center for Health Statistics (NCHS). Estimates of the resident population of the US by year, county, age, bridged race, Hispanic origin, and sex (Vintage 2018). 2) Census Bureau Population Estimates: U.S. Census bureau, Population Division, Annual Estimates of the Resident Population by Age, Sex, Race, and Hispanic Origin for counties (Vintage 2018)



Oregon's Weekly Surveillance Summary Novel Coronavirus (COVID-19)

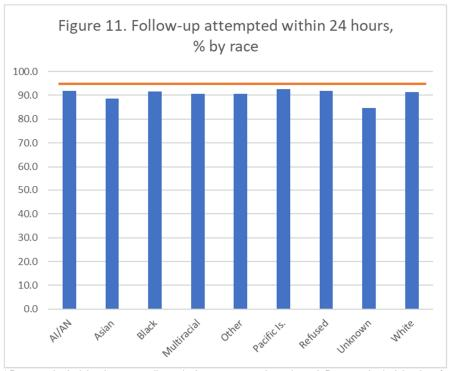


Oregon Public Health Division

Published September 2, 2020

### Follow-up

Figure 11 shows the percentage of cases that were called within 24 hours of being reported to public health by race. Figure 12 shows the percentage of cases that were called within 24 hours of being reported to public health by ethnicity. Figure 13 shows the percentage of cases that were interviewed, by race. Figure 14 shows the percentage of cases that were interviewed, by ethnicity.



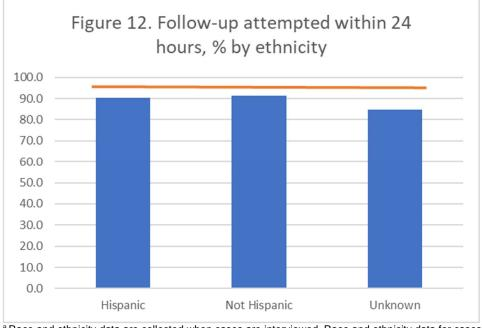
<sup>&</sup>lt;sup>a</sup> Race and ethnicity data are collected when cases are interviewed. Race and ethnicity data for cases that were not interviewed are abstracted from laboratory reports and medical records if it is available.

<sup>&</sup>lt;sup>b</sup> The orange line represents the state metric for timely follow up for all cases: 95%.

Oregon's Weekly Surveillance Summary Novel Coronavirus (COVID-19)

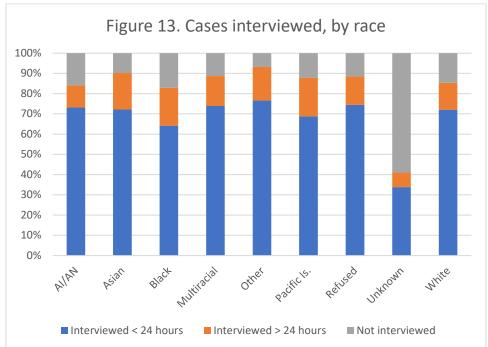


Oregon Public Health Division



<sup>&</sup>lt;sup>a</sup> Race and ethnicity data are collected when cases are interviewed. Race and ethnicity data for cases that were not interviewed are abstracted from laboratory reports and medical records if it is available.

<sup>&</sup>lt;sup>b</sup> The orange line represents the state metric for timely follow up for all cases: 95%.



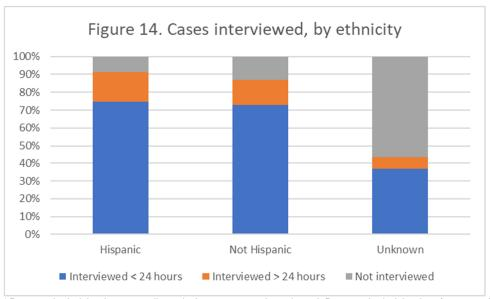
<sup>&</sup>lt;sup>a</sup> Race and ethnicity data are collected when cases are interviewed. Race and ethnicity data for cases that were not interviewed are abstracted from laboratory reports and medical records if it is available.

Oregon's Weekly Surveillance Summary Novel Coronavirus (COVID-19)



Oregon Public Health Division

Published September 2, 2020



<sup>&</sup>lt;sup>a</sup> Race and ethnicity data are collected when cases are interviewed. Race and ethnicity data for cases that were not interviewed are abstracted from laboratory reports and medical records if it is available.

#### Recovery

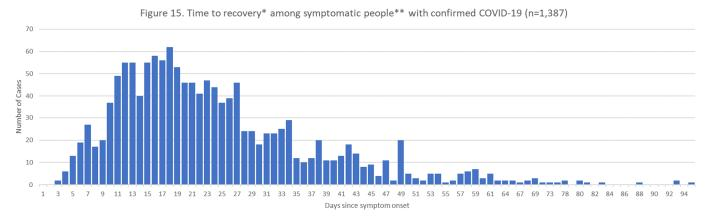
OHA staff periodically call people with reported COVID-19 who experienced fever, cough, shortness of breath or diarrhea and were initially interviewed before May 1, when OHA changed its definition of recovery, to inquire about resolution of symptoms. This group includes 1,884 people who were all diagnosed before mid-April and have not succumbed to their illness. Among these, 1,682 (88.8%) are considered to have recovered, and a recovery date is available for 1,387 people; their time to recovery is depicted in Figure 15. Of these 1,884 people, 19 (1.0%), have not yet recovered; and recovery status is not yet available for 183 (9.7%). People are assumed to have recovered three days after resolution of all symptoms. The median time to recovery among non-hospitalized symptomatic cases is 20 days (interquartile range: 15–29 days); among symptomatic cases

Oregon's Weekly Surveillance Summary Novel Coronavirus (COVID-19)



### Oregon Public Health Division

Published September 2, 2020



who were hospitalized it is 26 days (interquartile range: 18-37 days).

### Weekly Care Facility, Senior Living Communities and Congregate Living Settings Report

OHA is publishing data on cases and deaths in care facilities, senior living communities, and congregate living settings that have three or more confirmed COVID-19 cases or one or more deaths (Table 5). Facilities with outbreaks that are considered resolved are moved to the closed outbreak list (Table 6). An outbreak is considered resolved if no new cases are identified for 28 days after the last case onset. This list does not include correctional facilities.

In addition to the facilities listed, OHA is aware of 28 congregate settings of five or fewer beds that have three or more confirmed COVID-19 cases or one or more deaths. Because foster homes typically have relatively few residents, OHA follows the Oregon Department of Human Services practice in not naming these locations to protect patient privacy.

To date, there has been one death of a staff person who worked in a congregate care setting from COVID-19. To protect patient privacy, OHA does not report employee deaths by workplace or other potentially identifying information. Similar information will be released in the future in weekly reports only if OHA determines that such information, in addition to other information it releases, and information released by other agencies, like the Centers for Medicaid and Medicare Services, cannot be used to identify an individual.

Table 5. Active outbreaks in care facilities, senior living communities and congregate living settings with three or more confirmed COVID-19 cases or one or more COVID-19 related deaths (n=46)

Facility name	County	First reported	Total cases <sup>a</sup>	Total deaths <sup>a</sup>
Laurelhurst Village Rehabilitation	Multnomah	6/18/2020	4	0
The Springs at Wilsonville	Clackamas	6/18/2020	15	0
Farmington Square Salem Assisted Living	Marion	6/23/2020	34	7
Capitol Manor	Polk	7/6/2020	9	0

Data are provisional and subject to change.

<sup>\*</sup>Three days after reported resolution of diarrhea, cough, shortness of breath and fever.

<sup>\*\*</sup> Includes cases who were interviewed about their date of recovery before a change in recovery definition on May

Oregon's Weekly Surveillance Summary Novel Coronavirus (COVID-19)



### Oregon Public Health Division

Monterey Court	Clackamas	7/7/2020	23	5
Regency Hermiston Nursing and Rehab Center	Umatilla	7/13/2020	99	14
Mountain Park Memory Care	Clackamas	7/14/2020	29	4
Miramount Point Assisted Living	Clackamas	7/18/2020	10	0
Forest Grove Rehabilitation & Care Center	Washington	7/19/2020	4	0
Tabor Crest	Multnomah	7/20/2020	24	3
Terwilliger Plaza	Multnomah	7/21/2020	8	0
Friendship Health Center	Multnomah	7/21/2020	4	0
Touchmark in the West Hills	Washington	7/22/2020	4	0
St. Andrews Memory Care	Multnomah	7/23/2020	19	0
The Springs at Tanasbourne	Washington	07/26/2020	6	1
Farmington Square Beaverton	Washington	7/23/2020	14	1
Regency Park	Marion	7/28/2020	20	1
Tierra Rose Care Center	Marion	07/28/2020	12	0
Emerson House Memory Care	Multnomah	07/29/2020	43	4
Pear Valley Senior Living	Jackson	07/30/2020	4	0
Hillside Place	Lincoln	07/30/2020	26	4
Rock of Ages	Yamhill	07/30/2020	38	2
The Taft House	Multnomah	07/30/2020	5	0
Parkland Village	Yamhill	07/30/2020	4	1
Dallas Retirement Village	Polk	07/31/2020	5	2
Creekside Rehab	Multnomah	08/01/2020	46	5
Avamere Crestview	Multnomah	08/01/2020	29	2
Murray Highland Memory Care	Washington	08/01/2020	35	5
Prestige Senior Living Orchard Heights	Polk	08/03/2020	3	0
Morning Star Assisted Living and Memory Care	Washington	08/04/2020	19	7
Silvercreek Senior Living	Marion	08/05/2020	4	0
French Prairie Nursing and Rehab	Marion	08/05/2020	28	1
Life Care Rehabilitation	Yamhill	08/07/2020	20	1
Regency Village Prineville	Crook	08/08/2020	7	0
Maryville	Washington	08/09/2020	11	0
Meadowbrook Place	Baker	08/09/2020	16	2
Country Meadows	Marion	08/10/2020	7	0
Gracelen Terrace	Multnomah	08/10/2020	7	0
Lancaster Village	Marion	08/13/2020	7	1
Ashley Manor Hermiston	Umatilla	08/13/2020	13	0
Marquis Mill Park Post- Acute Rehab	Multnomah	8/14/2020	3	0
Mary's Woods	Clackamas	08/15/2020	5	0
Providence Benedictine Mt. Angel	Marion	08/17/2020	7	0

Oregon's Weekly Surveillance Summary Novel Coronavirus (COVID-19)



### Oregon Public Health Division

Riverside Manor	Malheur	8/21/2020	3	0
Redwood Heights	Marion	8/22/2020	4	0
Total	-	-	748	74

<sup>&</sup>lt;sup>a</sup>Case and death counts include all cases and deaths associated with the outbreak (e.g., staff, residents, close contacts)

Table 6. Resolved outbreaks in care facilities, senior living communities and congregate living settings with three or more confirmed COVID-19 cases or one or more COVID-19 related death (n=89)

Facility name	County	First reported	Total cases <sup>a</sup>	Total deaths <sup>a</sup>
Oregon Veterans' Home Lebanon	Linn	3/11/2020	38	8
The Oaks at Sherwood Park	Marion	3/20/2020	14	1
Regency Park	Washington	3/21/2020	16	1
Astor House Senior Living	Yamhill	3/22/2020	15	7
Healthcare at Foster Creek	Multnomah	3/24/2020	120	34
Oregon Veterans' Home The Dalles	Wasco	3/26/2020	3	0
Raleigh Hills Senior Care	Washington	3/27/2020	1	1
Corvallis Manor	Benton	3/27/2020	19	3
Salem Transitional Care	Marion	3/27/2020	26	3
Shelter at Orenco Station	Washington	3/30/2020	4	0
Laurelhurst Village	Multnomah	3/30/2020	51	5
Marquis Marian Estates	Marion	3/30/2020	16	1
Village Health Care	Multnomah	4/1/2020	41	5
Avamere at Bethany	Washington	4/1/2020	12	1
Bonaventure	Washington	4/1/2020	1	1
Four Seasons Memory Care	Marion	4/2/2020	4	1
Jason Lee Manor Apartments	Marion	4/10/2020	2	1
Avamere Court at Keizer	Marion	4/11/2020	7	1
Powell Valley Memory Care	Multnomah	4/13/2020	9	1
Country Meadows Village	Marion	4/13/2020	7	1
Cornerstone Care Options	Multnomah	4/16/2020	16	0
The Grove Assisted Living	Washington	4/17/2020	3	2
Countryside Living of Canby	Clackamas	4/19/2020	13	2
St. Andrews Memory Care	Multnomah	4/21/2020	3	0
Cherrywood Village	Multnomah	4/23/2020	6	1
Turner Residential Care	Marion	4/23/2020	1	1
Providence Benedictine	Marion	4/27/2020	6	0
Prestige Senior Living Orchard Heights	Polk	4/30/2020	55	11

Oregon's Weekly Surveillance Summary Novel Coronavirus (COVID-19)



### Oregon Public Health Division

Prestige Senior Living Riverwood	Washington	5/2/2020	11	1
Jennings - McCall Center	Washington	5/4/2020	9	2
Parkview Christian Assisted Living	Multnomah	5/4/2020	10	1
Prestige Post Acute Care and Rehabilitation-Milwaukie	Clackamas	5/9/2020	12	3
Odd Fellows Home	Multnomah	5/4/20202	9	1
Avamere Park Place	Washington	5/26/2020	6	0
High Lookee Lodge	Jefferson	5/26/2020	15	0
Bethesda Lutheran Communities	Washington	5/28/2020	3	0
Boone Ridge Senior Living	Marion	5/31/2020	6	1
The Springs at Willow Creek	Marion	6/2/2020	22	4
Regent Court Memory Care	Benton	6/3/2020	8	1
Marquis Hope Village	Clackamas	6/4/2020	113	17
Springs at Carmen Oaks	Clackamas	6/8/2020	29	0
Brookstone Alzheimer's Care Center	Marion	6/8/2020	67	13
Avamere Court at Keizer	Marion	6/9/2020	3	1
Green Valley Rehab	Lane	6/12/2020	3	0
Mcloughlin Place	Clackamas	6/12/2020	30	3
Marquis Oregon City	Clackamas	6/14/2020	23	2
Avamere Rehabilitation of Newport	Lincoln	6/15/2020	51	7
Pacific Garden Memory Care Unit	Multnomah	6/15/2020	4	0
Arcadia Senior Living	Multnomah	6/16/2020	10	1
Hidden Lakes Independent Living	Marion	6/18/2020	7	1
Pacifica Senior Living Portland	Multnomah	6/18/2020	18	1
Lakeview Long Term Care	Lincoln	6/21/2020	3	0
Grand Ronde Retirement Residence	Union	6/21/2020	5	0
Redwood Heights	Marion	6/21/2020	2	1
Oswego Place by Bonaventure	Clackamas	6/22/2020	21	0
The Pearl at Kruse Way	Clackamas	6/23/2020	9	0
Avamere Rehabilitation of Clackamas	Clackamas	6/23/2020	3	0
Hawthorne Gardens	Multnomah	6/24/2020	26	4
Brookdale Assisted Living	Malheur	6/25/2020	37	5
Avamere Rehabilitation of Beaverton	Washington	6/28/2020	8	0
Providence ElderPlace Glendoveer	Multnomah	6/30/2020	3	0
Hillside Independent Living	Yamhill	6/30/2020	12	0
EmpRes Hillsboro Health and Rehab Center	Washington	7/1/2020	25	0

Oregon's Weekly Surveillance Summary Novel Coronavirus (COVID-19)



### Oregon Public Health Division

Published September 2, 2020

Somerset Lodge	Clackamas	7/3/2020	5	0
Gresham Post Acure Care and Rehab	Multnomah	7/6/2020	3	0
Beaverton Lodge	Washington	7/10/2020	4	0
Hood River Care Center	Hood River	7/13/2020	3	0
The Grove and The Gardens	Washington	7/15/2020	3	0
Sun Terrace	Umatilla	7/15/2020	9	2
Bonaventure of Salem	Marion	7/16/2020	1	1
Brookdale Wilsonville	Clackamas	7/18/2020	7	1
The Suites Assisted Living	Josephine	7/19/2020	3	0
Bend Transitional Care	Deschutes	7/19/2020	3	0
Cascade Terrace	Multnomah	7/21/2020	8	0
Regency Park	Washington	7/23/2020	3	0
Harold Schnitzer Center for Living	Multnomah	07/24/2020	4	0
Marquis Forest Grove Assisted Living	Washington	07/28/2020	8	0
Waterford Grand	Lane	07/30/2020	3	0
Fernhill Estates	Multnomah	08/10/2020	3	0
Brookdale River Valley - Tualatin	Clackamas	6/3/2020	13	0
Marquis Mt. Tabor	Multnomah	7/9/2020	7	0
Cedar Village	Marion	7/9/2020	4	0
Avamere Rehabilitation of Coos Bay	Coos	7/10/2020	5	0
Mt Bachelor Memory Care	Deschutes	7/11/2020	68	8
West Hills Heath and Rehabilitation	Multnomah	7/13/2020	3	0
Dorian Place Assisted Living	Malheur	7/15/2020	23	3
Wellsprings Assisted Facility	Malheur	7/20/2020	4	1
Laurel Parc Bethany Village	Washington	07/29/2020	6	0
O'hara's Manor	Multnomah	07/31/2020	30	2
Total	-	-	1365	181

<sup>&</sup>lt;sup>a</sup>Case and death counts include all cases and deaths associated with the outbreak (e.g., staff, residents, close contacts)

### **Weekly Workplace Outbreak Report**

OHA is publishing data on cases in workplace outbreaks. Given a cluster of cases in space and time, within plausible incubation periods for the pathogen, OHA epidemiologists will consider cases to be related—i.e., part of a workplace outbreak—unless a more likely alternative source for acquisition is identified. Any suspected workplace outbreak is required to be reported to the local public health authority (see OAR 333-018-015). Local health department and tribal partners investigate to identify workplace outbreaks. This list of outbreaks will be updated as investigations continue, and we learn about epidemiologic links between cases. This list may not reflect all the workplace outbreaks in Oregon.

Oregon's Weekly Surveillance Summary Novel Coronavirus (COVID-19)



#### Oregon Public Health Division

Published September 2, 2020

To protect privacy, OHA is only reporting workplace outbreaks with five or more cases and only for workplaces with at least 30 workers. If more than 50% of the workers are COVID-19 cases, specific case numbers will not be reported. Case counts include all persons linked to the outbreak, which may include household members and other close contacts. The list below includes active workplace outbreaks (Table 7), meaning that there has been a case within the past 28 days. Outbreaks that are resolved are moved to a separate table of resolved outbreaks (Table 8).

The presence of correctional facilities and food packing and agricultural worksites on this list highlights the challenges of controlling COVID-19 in settings where people must work or live in proximity. People of color are overrepresented in agricultural and correctional settings, contributing to the higher rates of COVID-19 observed in these groups. OHA publishes these data in response to public request, but with some concern that workers or staff members at these workplaces might be subject to discrimination.

State and local public health officials work intensively with staff at workplaces where outbreaks are identified to isolate sick workers, test and quarantine those who have been exposed and implement workplace changes to reduce risk of transmission. Unless otherwise noted, public health officials have determined that these workplaces, their workers and their products do not pose significant risk to the public. Workers of a business with a workplace outbreak should never be subjected to discrimination or excluded from patronizing other businesses. In fact, discriminating against workers or avoiding products might jeopardize the economic viability of essential local businesses.

Employers can support their workers with policies that ensure that ill workers are not in the workplace and are not penalized for taking sick leave. Employers should ensure that workers are aware of and understand these policies.

Eight COVID-19 deaths have been associated with the workplace outbreaks below. To protect patient privacy, OHA does not report employee deaths by workplace.

Table 7. Active workplace outbreaks with five or more confirmed COVID-19 cases (n=73)

Workplace	Address	County <sup>a</sup>	Investigation start date	Most recent onset	Total cases
Eastern Oregon Correctional					
Institution	2500 Westgate, Pendleton, OR 97801	Umatilla	7/8/2020	8/28/2020	264
Snake River Correctional					
Institution	777 Stanton Blvd, Ontario, OR 97914	Malheur	6/24/2020	8/23/2020	256
Lamb Weston	78153 Westland Road, Hermiston, OR 97838	Umatilla	6/16/2020	8/19/2020	184
	78035 Highway 207, Hermiston, OR				
Shearer's Foods	97838	Umatilla	6/26/2020	8/12/2020	69
Walmart Distribution Center	2650 US-395, Hermiston, OR 97838	Umatilla	6/30/2020	8/5/2020	61
	750 Columbia Ave NE, Boardman, OR				
Lamb Weston East	97818	Morrow	7/13/2020	8/16/2020	58
Two Rivers Correctional	82911 Beach Access Rd, Umatilla, OR				
Institution	97882	Umatilla	6/24/2020	8/26/2020	58
Amazon Troutdale	1250 NW Swigert Rd, Troutdale, OR 97060	Multnomah	5/21/2020	8/12/2020	57
Walmart	1350 N 1st St, Hermiston, OR 97838	Umatilla	7/9/2020	8/20/2020	55

Oregon's Weekly Surveillance Summary Novel Coronavirus (COVID-19)



### Oregon Public Health Division

Atkinson Staffing	80796 N Highway 395, Hermiston, OR 97838	Umatilla	6/18/2020	8/20/2020	55
Salem Hospital	890 Oak Street SE, Salem, OR 97301	Marion	5/27/2020	8/26/2020	41
Columbia River Processing (TCCA)	79588 Rippe Rd, Boardman, OR 97013	Morrow	6/16/2020	8/12/2020	39
Good Shepherd Hospital	610 NW 11th St, Hermiston, OR 97838	Umatilla	7/16/2020	8/21/2020	38
Lamb Weston Boardman Pac Center	730 Columbia Ave NE, Boardman OR 97818	Morrow	7/1/2020	8/18/2020	38
J. Frank Schmidt & Son Co.	9500 SE 327th Ave, Boring, OR 97009	Clackamas	7/28/2020	8/24/2020	36
Hill Meat Company	1503 NW 50th Street, Pendleton, OR 97801	Umatilla	6/26/2020	8/13/2020	34
Smith Frozen Foods, Inc.	101 E Depot St, Weston, OR 97886	Umatilla	7/24/2020	8/23/2020	33
McDonalds	1320 N 1St, Hermiston, OR 97838	Umatilla	7/21/2020	8/25/2020	33
Amy's Kitchen	441 W Antelope Rd, White City, OR 97503	Jackson	7/28/2020	8/24/2020	31
Milgard Windows and Doors	20789 SW 115th Ave, Tualatin, OR 97062	Washington	8/21/2020	8/29/2020	31
Amazon Aumsville	4775 Depot Ct SE, Salem, OR 97317	Marion	5/21/2020	8/16/2020	30
Pan American Berry Growers	6826 55th Ave NE, Salem, 97305	Marion	7/30/2020	8/6/2020	30
Lamb Weston West	600 Columbia Ave NW, Boardman, OR 97818	Morrow	7/28/2020	8/17/2020	27
Columbia Basin Onion	78727 Westland Rd, Hermiston, OR, 97838	Umatilla	8/1/2020	8/8/2020	26
Independent Transport LLC	207 NW 1st St, Boardman, OR 97818	Morrow	7/28/2020	8/20/2020	23
Classic Manufacturing	9325 SW Barber St, Wilsonville, OR 97206	Clackamas	7/28/2020	8/22/2020	21
Port of Morrow Warehousing	73336 Lewis and Clark Dr, Boardman, OR 97818	Morrow	8/1/2020	8/20/2020	21
Threemile Canyon Farms	75906 Threemile Rd, Boardman, OR 97818	Morrow	6/30/2020	8/19/2020	20
MJ's Labor Services	81822 North S Hwy 395, Hermiston, OR 97838	Umatilla	7/11/2020	8/21/2020	19
The Kraft Heinz Company	175 NE 6th Ave, Ontario, OR 97914	Malheur	6/15/2020	8/12/2020	18
River Point Farms	34075 E. Walls Road, Hermiston, OR 97838	Umatilla	7/16/2020	8/13/2020	18
Si Casa Express	502 Union Ave, Grants Pass, OR 97527	Josephine	8/10/2020	8/13/2020	18
Oregon Potato Company	650 Columbia Ave NE, Boardman, OR 97818	Morrow	6/26/2020	8/24/2020	17
Carlton Farms	10600 NW Westside Rd, Carlton, OR 97111	Yamhill	7/19/2020	8/22/2020	17
Oregon State Hospital	2600 Center St NE, Salem, OR 97301	Marion	7/13/2020	8/18/2020	16
Mission Linens	1331 NE 1st St, Bend, OR 97701	Deschutes	8/3/2020	8/9/2020	15
Stahlbush farms	3122 SE Stahlbush Island Farms, Corvallis, OR 97333	Linn	7/30/2020	8/10/2020	15
Pacific Seafood	16797 SE 130th Ave, Clackamas, OR 97015	Clackamas	7/29/2020	8/22/2020	13

Oregon's Weekly Surveillance Summary Novel Coronavirus (COVID-19)



### Oregon Public Health Division

Oregon Fublic Health Division		ſ	upilatied Set	Diember 2, 20	20
CabDoor	2900 Pringle Rd SE Ste #150, Salem, OR 97302	Marion	7/24/2020	8/11/2020	12
Cabbool	25 E McAndrews Rd, Medford, OR	Manon	1/24/2020	0/11/2020	12
Timber Products Company	97501	Jackson	8/19/2020	8/22/2020	11
BasX Solutions	3500 SW 21st PI, Redmond, OR	Deschutes	8/15/2020	8/20/2020	11
Dask Solutions	97756	Descriutes	0/13/2020	0/20/2020	11
Bright Wood Quality Millwork	335 NW Hess St, Madras, OR 97741	Jefferson	7/13/2020	8/8/2020	10
	2700 NW Stewart Pkwy, Roseburg,				
Mercy Medical Center	OR 97471	Douglas	8/3/2020	8/5/2020	10
Walmart	1775 E Idaho Ave, Ontario, OR 97914	Malheur	7/1/2020	8/8/2020	10
	300 W Harper Rd, Hermiston, OR				
Home Depot	97838	Umatilla	7/24/2020	8/17/2020	10
Gingerich Farms	29995 S Elisha Rd, Canby, OR 97013	Clackamas	8/18/2020	8/24/2020	10
Beaverton Toyota	4300 SW Murray Blvd, Beaverton, OR 97005	Washington	8/27/2020	8/25/2020	10
Interfor	15555 S Hwy 211, Molalla, OR 97038	Clackamas	7/10/2020	8/8/2020	9
MacLaren Youth Correctional	2630 N Pacific Hwy, Woodburn, OR	Ciacitatiao	.,	0,0,2020	
Facility	97071	Marion	6/26/2020	8/6/2020	9
	4755 Brooklake Rd NE, Salem, OR		0,20,2020	0,0,2020	
Norpac	97302	Marion	8/8/2020	8/14/2020	9
Keystone RV Company	3000 Westgate, Pendleton, OR 97801	Umatilla	8/5/2020	8/25/2020	9
regione it company	2770 NW Yeon Ave, Portland, OR	Omatina	0/0/2020	0/20/2020	
ESCO Group LLC	97210	Multnomah	8/16/2020	8/17/2020	9
J & J Snack Foods	103 E Depot St, Weston, OR 97886	Umatilla	7/30/2020	8/13/2020	8
o a o chack i coas	5001 SE Johnson Creek Blvd,	Omama	1750/2020	0/13/2020	-
Precision Cast Parts	Portland, OR 97222	Clackamas	7/19/2020	8/22/2020	8
1 Tooloion odot i dito	22815 NE Sandy Blvd, Fairview, OR	Oldokamas	771072020	O/LL/LOLO	
Townsend Farms	97024	Multnomah	7/10/2020	8/11/2020	8
	15000 N Lombard St, Portland, OR				
SDLA Courier Service	97203	Multnomah	8/4/2020	8/19/2020	8
	4009 SW Hwy 101, Lincoln City, OR				
Inn at Spanish Head	97367	Lincoln	8/20/2020	8/20/2020	8
	380 S Pacific Hwy, Woodburn, OR				
BrucePac	97071	Marion	6/4/2020	8/17/2020	8
Columbia River Dairy	66653 Taggares Ln, Boardman, OR	Morrow	7/31/2020	8/13/2020	7
	97818				
Pacific Ag	2995 S First St, Hermiston, OR 97838	Umatilla	7/29/2020	8/25/2020	7
Rosauers Supermarkets	1867 12th St, Hood River, OR 97031	Hood River	8/13/2020	8/13/2020	6
Surf Tides Resort	2945 NW Jetty Ave, Lincoln City, OR 97367	Lincoln	8/8/2020	8/14/2020	6
Santos Labor Force	945 N Pacific Hwy, Woodburn, OR	Marion	7/20/2020	8/7/2020	6
	97071				
	11 NW 4th Ave, Milton-Freewater, OR				
Garrett Packing Company	97862	Umatilla	8/12/2020	8/10/2020	6
	10586 SE 32nd Ave, Milwaukie, OR				
Domino's Pizza	97222	Clackamas	8/13/2020	8/17/2020	6
Performance Insulation + Energy	13939 SW Tualatin-Sherwood Rd,				
Services Inc	Sherwood, OR 97140	Washington	8/5/2020	8/6/2020	6

Oregon's Weekly Surveillance Summary Novel Coronavirus (COVID-19)



### Oregon Public Health Division

### Published September 2, 2020

Willamette Valley Fruit Company	2994 82nd Ave NE, Salem, OR 97305	Marion	8/4/2020	8/19/2020	6
Willamette Valley Pie Company	1651 Eska Way, Silverton, OR 97381	Marion	8/9/2020	8/19/2020	6
Ezequiel Labor Contracting	320 N Pacific Hwy #130, Woodburn, OR 97071	Marion	7/3/2020	8/15/2020	6
Amalgamated Sugar	105 E Main Street, Nyssa, OR 97913	Malheur	8/21/2020	8/26/2020	6
	16810 SE 120th Ave, Clackamas, OR				
Lead Point Business Services	97015	Clackamas	7/31/2020	8/18/2020	5
Pacific Furniture Industries	21249 SW 115th Ave, Tualatin, OR 97062	Washington	8/27/2020	8/17/2020	5
Goschie Farms	7365 Meridian Rd NE, Silverton, OR 97381	Marion	8/26/2020	8/23/2020	5

<sup>&</sup>lt;sup>a</sup>County of workplace. COVID-19 cases may reside in multiple counties.

Table 8. Resolved workplace outbreaks with five or more confirmed COVID-19 cases (n=78)

Tanata at the same			(11 10)		
Workplace	Address	County <sup>a</sup>	Investigation start date	Most recent onset	Total cases
Pacific Seafood	213 SW Bay Blvd, Newport, OR 97365	Lincoln	6/2/2020	7/26/2020	187
Oregon State Penitentiary	2605 State St, Salem, OR 97310	Marion	4/2/2020	7/22/2020	185
Duckwall Fruit	3430 Davis Dr. Hood River, OR 97031	Hood River	5/28/2020	6/11/2020	69
Bob's Red Mill	5000 SE International Way, Milwaukie, OR 97222	Clackamas	5/27/2020	7/23/2020	64
Townsend Farms	23303 NE Sandy Blvd, Fairview, OR 97024	Multnomah	5/25/2020	5/31/2020	56
Townsend Farms	23303 NE Sandy Blvd, Fairview, OR 97024	Multnomah	4/30/2020	5/12/2020	51
Medelez Trucking	30522 Old Field Street, Hermiston OR 97838	Umatilla	4/29/2020	7/14/2020	48
National Frozen Foods	745 30th Ave SW, Albany, OR 97322	Linn	4/15/2020	5/10/2020	41
VA Medical Center	3710 SW US Veterans Hospital Rd, Portland, OR 97239	Multnomah	5/7/2020	5/13/2020	34
Teeny Foods	3434 NE 170th way, Gresham OR 97230	Multnomah	6/8/2020	8/2/2020	30
Shutter Creek Correctional Institute	95200 Shutters Landing Ln, North Bend, OR 97459	Coos	4/7/2020	5/5/2020	28
Norris Blueberry Farms	13900 Garden Valley Road, Roseburg, OR 97471	Douglas	6/25/2020	7/30/2020	27
Bornsteins Seafood	9 Portway St, Astoria, OR 97103	Clatsop	5/2/2020	5/13/2020	24
Old Trapper	4071 24th Ave, Forest Grove, OR 97116	Washington	4/13/2020	6/24/2020	24
Reser's Food	6999 NE Century Blvd, Hillsboro, OR 97124	Washington	4/16/2020	6/9/2020	23
Townsend Farms	33865 NW Vadis Rd, Cornelius OR 97113	Washington	5/25/2020	7/5/2020	21
Oregon Harvesting Inc.	11335 SW Hillsboro Hwy, Hillsboro, OR 97123	Washington	6/25/2020	7/20/2020	21
JE Dunn Construction	424 NW 14th Ave, Portland, OR 97210	Multnomah	7/8/2020	7/15/2020	20
Data are provisional and subject	to change		Page <b>20</b>	I OT 35	

Data are provisional and subject to change.

Page **20** of **35** 

Oregon's Weekly Surveillance Summary Novel Coronavirus (COVID-19)



### Oregon Public Health Division

		oliorica Copto	, -	
2705 NE Argyle St, Portland, OR	Multnomah	6/17/2020	7/16/2020	20
	Widitifornari	0/11/2020	7/10/2020	20
	Clackamas	7/25/2020	8/2/2020	20
	Oldokarrido	112012020	0/2/2020	
	Clackamas	6/30/2020	7/31/2020	18
,	- Cracitainac	0,00,2020	.,,	
	Jackson	7/8/2020	8/1/2020	18
2498 Madrona Ave SE, Salem, OR				
97301	iviarion	6/5/2020	8/3/2020	18
2238 Yew St, Forest Grove, OR 97116	Washington	5/31/2020	6/29/2020	17
500 Azure Ln, Moro, OR 97039	Sherman	5/31/2020	8/1/2020	17
5640 NE Wagon Dr, Hillsboro, OR				
97124	Washington	6/18/2020	6/20/2020	16
450 NE Skipanon Dr, Warrenton, OR	Clataon	E/9/2020	E/14/2020	15
97146	Claisop	5/6/2020	5/14/2020	15
	Marion	4/3/2020	6/7/2020	15
				13
	Multnomah	6/19/2020	7/7/2020	
				14
	10/	0/45/0000	7/07/0000	4.4
				14
				12
	Union	6/24/2020	6/25/2020	12
97220	Multnomah	7/8/2020	7/22/2020	12
11550 SE Jennifer St, Clackamas, OR 97015	Clackamas	6/17/2020	7/9/2020	12
17634 US 395, Lakeview, OR 97630	Lake	6/26/2020	7/20/2020	12
OR 97113	Washington	6/24/2020	7/27/2020	12
602 Anchor Way, Hood River, OR				
97031	Hood River	7/4/2020	7/29/2020	12
	Jackson	6/9/2020	6/13/2020	11
	Marion	5/11/2020	7/20/2020	11
	Machington	4/26/2020	4/20/2020	11
	vvasnington	4/20/2020	4/29/2020	- 11
	Cons	7/17/2020	8/3/2020	11
	0000	771772020	0/0/2020	
·	Multnomah	4/8/2020	4/11/2020	10
97603	Klamath	6/29/2020	7/62020	10
31420 Roxbury Rd, Umatilla, OR				
97882	Umatilla	7/8/2020	7/6/2020	10
10123 SE Market St, Portland, OR	Multnomah	5/7/2020	5/8/2020	9
97216	widitionian	3/1/2020	3/0/2020	Э
	97211 9750 SW Barber St, Wilsonville, OR 97070 16800 SE Evelyn St Ste 104, Clackamas, OR 97015 2825 E Barnett Rd, Medford, OR 97504 2498 Madrona Ave SE, Salem, OR 97301 2238 Yew St, Forest Grove, OR 97116 500 Azure Ln, Moro, OR 97039 5640 NE Wagon Dr, Hillsboro, OR 97124 450 NE Skipanon Dr, Warrenton, OR 97146 4005 Aumsville Hwy SE, Salem, OR 97317 4050 NE 158th Ave, Portland, OR 97230 4055 Skyline Rd, The Dalles, OR 97058 213 SE Bay Blvd, Newport, OR 97365 900 Sunset Dr, La Grande, OR 97850 8564 NE Alderwood Rd, Portland, OR 97220 11550 SE Jennifer St, Clackamas, OR 97015 17634 US 395, Lakeview, OR 97630 6540 SW Iowa Hill Road, Cornelius, OR 97113 602 Anchor Way, Hood River, OR 97031 2800 S. Pacific Hwy, Medford, OR 97501 811 N First St, Silverton, OR 97381 16300 SW 192nd Ave, Sherwood, OR 97410 3505 Ocean Blvd SE, Coos Bay, OR 97420 3181 S.W. Sam Jackson Park Rd, Portland, OR 97239 2949 Onyx Ave, Klamath Falls, OR 97882 10123 SE Market St, Portland, OR	97211         Multnomah           9750 SW Barber St, Wilsonville, OR         97070           16800 SE Evelyn St Ste 104,         Clackamas           Clackamas, OR 97015         Clackamas           2825 E Barnett Rd, Medford, OR         97504           2498 Madrona Ave SE, Salem, OR         Marion           97301         Marion           2238 Yew St, Forest Grove, OR 97116         Washington           500 Azure Ln, Moro, OR 97039         Sherman           5640 NE Wagon Dr, Hillsboro, OR         Washington           450 NE Skipanon Dr, Warrenton, OR         Glatsop           4005 Aumsville Hwy SE, Salem, OR         Marion           97124         Washington           4050 NE 158th Ave, Portland, OR         Multnomah           97230         Multnomah           4055 Skyline Rd, The Dalles, OR         Wasco           213 SE Bay Blvd, Newport, OR 97365         Lincoln           900 Sunset Dr, La Grande, OR 97850         Union           8564 NE Alderwood Rd, Portland, OR         Multnomah           17530 SE Jennifer St, Clackamas, OR         Clackamas           17634 US 395, Lakeview, OR 97630         Lake           6540 SW lowa Hill Road, Cornelius,         Washington           602 Anchor Way, Hood River, OR         Jackson	97211 Multnomah 6/17/2020 9750 SW Barber St, Wilsonville, OR 97070 16800 SE Evelyn St Ste 104, Clackamas, OR 97015 Clackamas 6/30/2020 2825 E Barnett Rd, Medford, OR 97504 2498 Madrona Ave SE, Salem, OR 97301 2238 Yew St, Forest Grove, OR 97116 Washington 5/31/2020 500 Azure Ln, Moro, OR 97039 Sherman 5/31/2020 450 NE Wagon Dr, Hillsboro, OR 97124 Washington 6/18/2020 450 NE Skipanon Dr, Warrenton, OR 97146 Washington 6/18/2020 450 NE Skipanon Dr, Warrenton, OR 97146 Washington 6/18/2020 450 NE Skipanon Dr, Warrenton, OR 97146 Washington 6/18/2020 450 NE Skipanon Dr, Warrenton, OR 97317 Washington 6/19/2020 97230 Washington 6/19/2020 97230 Washington 6/19/2020 97230 Washington 6/19/2020 13 SE Bay Blvd, Newport, OR 97365 Lincoln 6/10/2020 900 Sunset Dr, La Grande, OR 97850 Union 6/24/2020 8564 NE Alderwood Rd, Portland, OR 97220 11550 SE Jennifer St, Clackamas, OR 97015 Clackamas 6/17/2020 11550 SE Jennifer St, Clackamas, OR 97015 Clackamas 6/17/2020 17634 US 395, Lakeview, OR 97630 Lake 6/26/2020 6540 SW Iowa Hill Road, Cornelius, OR 97113 Washington 6/24/2020 800 S. Pacific Hwy, Medford, OR 97381 Hood River 7/4/2020 811 N First St, Silverton, OR 97381 Marion 5/11/2020 813 N First St, Silverton, OR 97381 Marion 5/11/2020 3181 S.W. Sam Jackson Park Rd, Portland, OR 97239 Multnomah 4/8/2020 3181 S.W. Sam Jackson Park Rd, Portland, OR 97239 Multnomah 4/8/2020 3181 S.W. Sam Jackson Park Rd, Portland, OR 97239 Multnomah 4/8/2020 3181 S.W. Sam Jackson Park Rd, Portland, OR 97239 Multnomah 4/8/2020 3181 S.W. Sam Jackson Park Rd, Portland, OR 97239 Multnomah 4/8/2020 31420 Roxbury Rd, Umatilla, OR 97882 Umatilla 7/8/2020	97211

Oregon's Weekly Surveillance Summary Novel Coronavirus (COVID-19)



### Oregon Public Health Division

Outdoors RV Manufacturing	62582 Pierce Rd, La Grande, OR 97850	Union	6/28/2020	6/23/2020	9
Truitt Bros Inc.	556 Murlark Ave. NW, Salem, OR 97304	Polk	6/26/2020	7/7/2020	9
Marlette Homes	400 W Elm Ave, Hermiston, OR 97838	Umatilla	7/8/2020	7/17/2020	9
Family Health Associates	600 NW 11th St #E15, Hermiston, OR 97838	Umatilla	6/18/2020	8/4/2020	9
Fred Meyer	14700 SE McLoughlin Blvd, Milwaukie, OR 97267	Clackamas	6/3/2020	6/5/2020	8
Georgie's Beachside Grill	744 SW Elizabeth St, Newport, OR 97365	Lincoln	6/12/2020	6/24/2020	8
Dave's Killer Bread	5209 SE International Way, Milwaukie, OR 97222	Clackamas	5/2/2020	6/26/2020	8
Tenneson Orchards	5299 Millcreek Rd, Dallas, OR 97058	Wasco	6/19/2020	7/5/2020	8
Columbia Gorge Organic	3610 Central Vale Drive, Hood River, OR 97031	Hood River	7/4/2020	7/6/2020	8
Service Master	15790 SE Piazza Ave Ste 102, Clackamas, OR 97015	Clackamas	7/14/2020	7/5/2020	8
Romtec	18240 N Bank Rd, Roseburg, OR 97470	Douglas	7/1/2020	7/14/2020	8
Safeway	201 SW 20th St, Pendleton, OR 97801	Umatilla	8/5/2020	7/13/2020	8
Walker Brothers Farms	30203 Micka Rd, Malin, OR 97632	Klamath	7/14/2020	7/20/2020	8
McClaskey Orchards	3551 Old Dufur Rd, The Dalles, OR 97058	Wasco	6/30/2020	7/23/2020	8
FedEx Freight	28564 Westport Ln, Hermiston, OR 97838	Umatilla	7/23/2020	7/23/2020	8
St. Charles Prineville	384 SE Combs Flat Rd, Prineville, OR 97754	Crook	7/28/2020	7/27/2020	8
Whitaker/Ellis Construction	7180 SW Sandburg St Suite 400, Tigard, OR 97223	Washington	7/30/2020	7/28/2020	8
Boardman Foods Inc.	71320 Columbia Blvd, Boardman, OR 97818	Morrow	7/12/2020	7/30/2020	8
MacLaren Youth Correctional Facility	2630 N Pacific Hwy, Woodburn, OR 97071	Marion	5/5/2020	5/11/2020	7
Physicians Building Group	1234 Commercial St SE, Salem, OR 97302	Marion	3/24/2020	3/24/2020	7
Pacific Furniture Industries	21249 SW 115th Ave, Tualatin, OR 97062	Washington	4/29/2020	4/20/2020	7
Meduri Farms	12375 Smithfield Road, Dallas, OR 97338	Polk	5/25/2020	5/19/2020	7
Electronic Assemblers	616 Industrial St # 30, Hood River, OR 97031	Hood River	6/1/2020	6/1/2020	7
McDonald's	1300 N Coast Hwy, Newport, OR 97365	Lincoln	6/16/2020	6/14/2020	7
Clearwater	325 SW Bay Blvd, Newport, OR 97365	Lincoln	6/5/2020	6/22/2020	7
Gutterman's Supply	1620 NE Argyle Dr. Portland, OR 97211	Multnomah	6/23/2020	6/22/2020	7

Oregon's Weekly Surveillance Summary Novel Coronavirus (COVID-19)



### Oregon Public Health Division

regon Fublic Health Division		i ui	biisiieu Septe	111061 2, 2020	,
Pella Windows and Doors	18600 NE Wilkes Rd, Portland, OR 97230	Multnomah	7/7/2020	7/3/2020	7
Pella Windows and Doors	17005 NW Cornell Rd, Beaverton, OR	Multhoman	7/1/2020	7/3/2020	/
Margarita Factory Beaverton	97006	Washington	6/25/2020	7/7/2020	7
Margania i dotory Beaverton	2540 N Marine Drive, Portland, OR	vvasnington	0/20/2020	17172020	,
Expeditors	97217	Multnomah	7/23/2020	7/20/2020	7
•	7007 NE Cornfoot Rd Dept 800,				
United States Postal Service	Portland, OR 97208	Multnomah	7/8/2020	7/27/2020	7
	7145 NE Progress Ct, Hillsboro, OR				
Roger Langeliers Construction Co	97124	Washington	8/4/2020	8/1/2020	7
McDonald's	2115 S Hwy 395, Stanfield, OR 97875	Umatilla	7/24/2020	8/1/2020	7
Thomsen Orchards Inc.	1595 Eastside Rd, Hood River, OR 97031	Hood River	7/22/2020	8/3/2020	7
Purdy Professional Painting	13201 N Lombard St, Portland, OR	Multnomah	6/21/2020	4/16/2020	6
Cherriots Bus Service	555 Court St NE #5230, Salem, OR 97301	Marion	3/30/2020	3/27/2020	6
Hospital Service Corporation	18440 NE Portal Way, Portland, OR, 97230	Multnomah	4/3/2020	4/4/2020	6
Timber Products Company	25 E McAndrews Rd, Medford, OR 97501	Jackson	4/11/2020	4/3/2020	6
Fresh Del Monte	9243 N Rivergate Blvd, Portland, OR 97203	Multnomah	5/22/2020	5/21/2020	6
Northwest Hazelnut Company	19748 OR-99E, Hubbard, OR 97032	Marion	5/12/2020	5/18/2020	6
Good Shepherd Hospital	610 NW 11th St, Hermiston, OR 97838	Umatilla	5/21/2020	5/19/2020	6
Hoffman Construction	5 NE MLK Blvd, Portland, OR 97232	Multnomah	6/13/2020	6/12/2020	6
	19239 SE McLoughlin Blvd,				
Red, White & Blue Thrift Store	Gladstone, OR 97027	Clackamas	7/22/2020	7/10/2020	6
Spyce Gentleman's Club	210 NW Couch St, Portland, OR 97209	Multnomah	7/24/2020	7/16/2020	6
Bell Carter Packaging	14340 N Lombard St, Portland, OR 97203	Portland	7/8/2020	7/22/2020	6
Santiam River Inc	12770 SE Macasburg Rd, Canby, OR 97013	Clackamas	7/14/2020	7/18/2020	6
Portland Spirit	110 SE Caruthers St, Portland, OR 97214	Multnomah	6/22/2020	6/19/2020	6
	3300 Portland Rd, Newberg, OR		<b>-</b> /22/222	<b>=</b> /22/2222	
Fred Meyer	97132	Yamhill	7/23/2020	7/30/2020	6
DV8	5021 SE Powell Blvd, Portland, OR 97206	Multnomah	7/31/2020	8/3/2020	6
Oregon Spice Company	13320 NE Jarrett St, Portland, OR 97230	Multnomah	7/31/2020	8/4/2020	6
Mission Foods	3101 NE Orchard Ave, McMinville, OR 97128	Yamhill	7/2/2020	8/4/2020	6
Teufel Holly Farms Inc	160 SW Miller Rd, Portland, OR 97225	Washington	8/11/2020	8/4/2020	6
Safeway	80 NE Cedar St, Madras, OR 97741	Jefferson	8/9/2020	8/4/2020	6
Ultimate RB Recycling	9945 N Brugard Way, Portland, OR 97203	Multnomah	6/16/2020	6/8/2020	6

Oregon's Weekly Surveillance Summary Novel Coronavirus (COVID-19)



### Oregon Public Health Division

Published September 2, 2020

Taco Bell	1677 N 1st St, Hermiston, OR 97838	Umatilla	7/17/2020	7/16/2020	5
ANM Hush Canna	130 W Clark St, Medford, OR 97501	Jackson	7/3/2020	6/27/2020	5
First American Title Company	2892 Crescent Ave, Eugene, OR				
	97408	Lane	4/19/2020	4/10/2020	5
Wong's Potatoes	17600 Highway 39 Klamath Falls,				
	Klamath Falls, OR 97603	Klamath	4/20/2020	4/20/2020	5
Fjord Limited	3099 N Pacific Highway, Woodburn,				
-	OR 97071	Marion	5/5/2020	4/28/2020	5
	7000 NE Airport Way, Portland, OR				
McGee Air Services	97218	Multnomah	6/30/2020	6/22/2020	5
	2111 Adams Ave, La Grande, OR				
Safeway	97850	Union	6/28/2020	6/24/2020	5
	2121 Dry Hollow Rd, The Dalles, OR				
Polehn Farms	97058	Wasco	7/2/2020	6/29/2020	5
	5949 NE Martin Luther King Jr Blvd,				
Popeye's	Portland, OR 97211	Multnomah	7/1/2020	6/30/2020	5
	23261 Hubbard Cutoff Rd NE, Aurora,				
Anderson Hay & Grain Co Inc	OR 97002	Marion	7/6/2020	7/7/2020	5
Calbee North America	72600 Lewis and Clark Dr, Boardman,	Morrow	8/11/2020	7/25/2020	5
	OR 97818				
	24307 SE Stark St, Gresham, OR				
AA Rite-Way Roofing Inc	97030	Multnomah	8/2/2020	7/27/2020	5
	2601 Crestview Drive, Newberg, OR				
A-dec	97132	Yamhill	7/2/2020	7/1/2020	5
	6280 Keizer Station Blvd, Keizer, OR				
In-N-Out Burger	97303	Marion	7/18/2020	7/29/2020	5
Dairy Queen	1140 N 1st St, Hermiston, OR 97838	Umatilla	8/7/2020	8/4/2020	5
	201 NE 2nd Ave Ste 100, Portland,				
Pacific Coast Fruit	OR 97232	Multnomah	6/22/2020	8/4/2020	5

#### **Weekly Schools and Child Care Outbreak Report**

OHA is publishing data on cases in school and child care settings. Given a cluster of cases in space and time, within plausible incubation periods for the pathogen, OHA epidemiologists will consider cases to be related—i.e., part of a school or child care outbreak—unless a more likely alternative source for acquisition is identified. Any suspected school or child care outbreak is required to be reported to the local public health authority (see OAR 333-018-015). Local health department and tribal partners investigate to identify outbreaks in these settings. This list of outbreaks will be updated as investigations continue, and as we learn about epidemiologic links between cases. This list may not reflect all of the outbreaks in school and child care settings in Oregon.

To protect patient privacy, OHA is only reporting school and child care outbreaks with five or more cases and only for schools or child care settings with at least 30 students. If more than 50% of the population at the school or child care are COVID-19 cases, then we will not report specific case numbers. Case counts include all persons linked to the outbreak, which may include household members or other close contacts. The list below includes active school and child care outbreaks (Table 9), meaning that there has been a case within the past 28 days. Outbreaks that are resolved will be moved to a separate table (Table 10) of resolved outbreaks. In addition to the facilities listed in Table 9, OHA will report outbreaks in smaller schools and child care in aggregate if the

Oregon's Weekly Surveillance Summary Novel Coronavirus (COVID-19)



### Oregon Public Health Division

Published September 2, 2020

threshold of 5 or more cases is met. To date, there have been three outbreaks of 5 of more cases in a school or child care with fewer than 30 students.

Table 9. Active schools and child care facilities reporting COVID-19 outbreaks (n=1).

			Investigation	Most recent	Total
Facility	Address	County	start date	onset	cases
Trout Creek Bible Camp	38105 SE Gordon Creek Rd. Corbett, OR 97019	Multnomah	7/21/2020	8/3/2020	27

Oregon's Weekly Surveillance Summary Novel Coronavirus (COVID-19)



Oregon Public Health Division

Published September 2, 2020

Table 10. Resolved schools and child care facilities reporting COVID-19 outbreaks (n=3).

Facility	Address	County	Investigation start date	Most recent onset	Total cases
Lake Grove KinderCare	3700 Red Cedar Way, Lake Oswego, OR 97035	Clackamas	6/16/2020	6/19/2020	29
Oregon Child Development	308 E 2nd St, Nyssa, OR 97913	Malheur	7/2/2020	6/30/2020	6
Hall Boulevard KinderCare	11533 SW Hall Blvd, Tigard, OR 97223	Washington	7/13/2020	7/14/2020	5

### **Weekly COVID-19 Hospitalizations**

OHA is publishing data on the number of COVID-19 hospitalizations by hospital in the prior week; data are from HOSCAP. Table 11 lists all hospitals which, at some time during the week reported, had 10 or more suspected/confirmed COVID-19 patients. The left column shows the highest number of suspected and confirmed COVID-19 hospitalized patients for each hospital between 8/24/2020 and 8/30/2020. The right column shows the highest number of confirmed COVID-19 patients hospitalized during the same time period.

Table 11. Hospitals reporting 10 or more COVID-19 patients.

Hospital	Maximum Patients (Suspected and confirmed)	Maximum Patients (Confirmed only)
Salem Health Hospital	22	16
Providence St. Vincent Medical Center	17	11
Providence Portland Medical Center	13	13
Legacy Emanuel Medical Center	13	11
OHSU Hospital	12	<10
Kaiser Permanente Westside Medical Center	11	<10
St. Charles Bend	11	11
Legacy Good Samaritan Medical Center	10	<10
Legacy Meridian Park Hospital	22	16

The hospitals listed in Table 12 reported 1–9 suspected or confirmed COVID-19 patients between 8/24/2020 through 8/30/2020. Hospitals not listed in either table did not report any suspected or confirmed patients during the week.

Table 12. Hospitals reporting 1-9 COVID-19 patients.

Hospital	
Asante Ashland Community Hospital	
Asante Rogue Regional Medical Center	
Asante Three Rivers Medical Center	
Bay Area Hospital	
Good Samaritan Regional Medical Center	

Oregon's Weekly Surveillance Summary Novel Coronavirus (COVID-19)



### Oregon

Public Health Division
Good Shepherd Health Care System
Hillsboro Medical Center
Kaiser Permanente Sunnyside Medical Center
Legacy Good Samaritan Medical Center
Legacy Mount Hood Medical Center
Legacy Silverton Medical Center
McKenzie-Willamette Medical Center
Mercy Medical Center
Mid-Columbia Medical Center
OHSU Doernbecher Children's Hospital
PeaceHealth Sacred Heart MC at Riverbend
Providence Hood River Memorial Hospital
Providence Medford Medical Center
Providence Milwaukie Hospital
Providence Willamette Falls Medical Center
Randall Children's Hospital at Legacy Emanuel
Samaritan Albany General Hospital
Samaritan Lebanon Community Hospital
Samaritan North Lincoln Hospital
Samaritan Pacific Communities Hospital
Sky Lakes Medical Center
St. Alphonsus Medical Center - Ontario
St. Anthony Hospital
St. Charles Bend
VA Portland Health Care System

Published September 2, 2020

Willamette Valley Medical Center

Oregon's Weekly Surveillance Summary Novel Coronavirus (COVID-19)



Oregon Public Health Division

Published September 2, 2020

#### Cases by ZIP Code

OHA is publishing data on cases at the ZIP code level (Table 13). To protect patient privacy, ZIP codes with small populations or small numbers of cases will be aggregated. Cases from ZIP codes with fewer than 1,000 people will be reported as one number. ZIP codes that have fewer than 10 cases will be reported as "1–9". ZIP codes with no cases will have a "0". ZIP code populations were retrieved from the 2010 US Census Bureau ZIP Code Tabulation Area.

Table 13. COVID-19 cases by ZIP code

ZIP code	Case count	Cases per 100,000
97002	46	818.1
97003	206	795.9
97004	20	455.8
97005	269	1080.1
97006	304	482.3
97007	255	380.9
97008	168	579.9
97009	55	708.6
97013	229	1009.3
97014	1-9	n/a
97015	140	717.2
97016	20	328.8
97017	1-9	n/a
97018	1-9	n/a
97019	34	1075.6
97021	1-9	n/a
97022	16	429.9
97023	37	376.3
97024	198	1933.2
97026	104	2726.1
97027	48	395.7
97030	427	1163.7
97031	185	1006.8
97032	99	1963.1
97034	58	306.8
97035	77	322.0
97038	89	588.9

Data are provisional and subject to change.

Oregon's Weekly Surveillance Summary Novel Coronavirus (COVID-19)



Oregon Public Health Division

97040	1-9	n/a
97041	32	1136.0
97042	16	547.4
97045	265	516.0
97048	26	388.6
97049	1-9	n/a
97051	39	244.4
97053	1-9	n/a
97054	0	0.0
97055	56	322.8
97056	26	226.1
97058	185	932.6
97060	214	1008.2
97062	248	904.0
97063	1-9	n/a
97064	1-9	n/a
97067	13	608.0
97068	77	272.0
97070	138	658.5
97071	878	3048.3
97078	229	1068.5
97080	456	1115.2
97086	175	672.8
97089	75	625.7
97101	18	474.4
97103	44	261.0
97106	16	351.6
97107	0	0.0
97110	1-9	n/a
97111	14	443.6
97112	0	0.0
97113	242	1709.6
97114	44	924.0
97115	22	531.5
97116	254	1053.8
97119	11	248.9
97121	1-9	n/a

Oregon's Weekly Surveillance Summary Novel Coronavirus (COVID-19)



Oregon Public Health Division

97123	504	1131.6
97124	303	626.7
97127	21	561.5
97128	329	910.3
97131	1-9	n/a
97132	142	502.2
97133	13	325.0
97136	1-9	n/a
97137	1-9	n/a
97138	17	169.6
97140	76	323.8
97141	24	182.6
97146	22	372.6
97148	14	411.0
97201	55	355.2
97202	144	371.5
97203	297	956.8
97204	1-9	n/a
97205	16	208.1
97206	263	552.6
97209	116	775.9
97210	38	349.0
97211	165	527.9
97212	73	302.6
97213	116	397.0
97214	135	566.9
97215	80	488.5
97216	137	878.5
97217	156	496.2
97218	158	1085.1
97219	142	366.8
97220	247	866.8
97221	36	309.5
97222	182	520.3
97223	235	503.2
97224	152	488.4
97225	112	463.3

Oregon's Weekly Surveillance Summary Novel Coronavirus (COVID-19)



Oregon Public Health Division

97227	16	415.9
97229	193	331.5
97230	442	1111.9
97231	18	420.6
97232	34	296.4
97233	664	1686.7
97236	679	1842.5
97239	67	473.5
97266	318	955.0
97267	138	447.5
97301	619	1156.6
97302	192	517.1
97303	370	957.0
97304	247	868.1
97305	630	1568.1
97306	199	727.3
97317	231	948.5
97321	104	417.2
97322	141	414.2
97324	1-9	n/a
97325	37	559.4
97327	1-9	n/a
97330	116	279.7
97331	1-9	n/a
97333	42	196.5
97338	44	219.5
97341	1-9	n/a
97344	1-9	n/a
97347	1-9	n/a
97348	1-9	n/a
97351	75	727.7
97352	17	303.4
97355	89	311.0
97358	0	0.0
97360	1-9	n/a
97361	48	426.4
97362	43	991.2

Oregon's Weekly Surveillance Summary Novel Coronavirus (COVID-19)



Oregon Public Health Division

97365	315	2931.9
97366	10	684.9
97367	83	881.5
97368	1-9	n/a
97370	27	326.4
97374	11	208.9
97375	12	958.5
97376	1-9	n/a
97378	24	270.2
97380	12	490.0
97381	101	686.6
97383	47	490.2
97385	21	644.8
97386	17	125.3
97389	1-9	n/a
97391	17	318.1
97392	27	520.1
97394	1-9	n/a
97396	1-9	n/a
97401	107	264.1
97402	113	224.5
97403	24	206.5
97404	50	155.0
97405	59	132.2
97408	34	290.3
97411	1-9	n/a
97415	15	106.8
97417	1-9	n/a
97419	1-9	n/a
97420	45	163.8
97423	13	190.9
97424	25	142.1
97426	14	144.1
97431	1-9	n/a
97435	1-9	n/a
97437	1-9	n/a
97438	1-9	n/a

Oregon's Weekly Surveillance Summary Novel Coronavirus (COVID-19)



Oregon Public Health Division

97439	19	132.5
97442	0	0.0
97443	1-9	n/a
97444	1-9	n/a
97446	19	394.8
97448	12	98.0
97449	0	0.0
97452	1-9	n/a
97454	0	0.0
97455	1-9	n/a
97456	1-9	n/a
97457	1-9	n/a
97458	1-9	n/a
97459	46	326.3
97462	11	279.3
97463	1-9	n/a
97465	0	0.0
97467	1-9	n/a
97469	1-9	n/a
97470	34	170.1
97471	41	140.9
97477	75	203.4
97478	109	294.5
97479	41	431.4
97487	11	130.2
97488	1-9	n/a
97495	1-9	n/a
97496	10	131.0
97497	0	0.0
97498	1-9	n/a
97499	0	0.0
97501	293	695.7
97502	91	328.6
97503	110	1044.8
97504	144	324.0
97520	33	134.9
97523	10	159.6

Oregon's Weekly Surveillance Summary Novel Coronavirus (COVID-19)



Oregon Public Health Division

97524	39	269.7
97525	16	347.8
97526	65	190.0
97527	59	175.0
97530	17	245.8
97532	1-9	n/a
97535	16	317.0
97537	11	159.0
97538	0	0.0
97539	1-9	n/a
97540	33	416.1
97541	1-9	n/a
97544	0	0.0
97601	92	409.6
97603	87	294.7
97623	1-9	n/a
97624	1-9	n/a
97630	27	529.8
97632	1-9	n/a
97633	13	955.2
97641	0	0.0
97701	212	359.4
97702	189	465.7
97703	87	262.2
97707	1-9	n/a
97708	1-9	n/a
97720	1-9	n/a
97734	19	682.0
97738	1-9	n/a
97739	17	154.3
97741	161	1351.6
97753	1-9	n/a
97754	52	280.0
97756	129	384.5
97759	25	397.2
97760	25	370.0
97761	263	6596.4

Oregon's Weekly Surveillance Summary Novel Coronavirus (COVID-19)



Oregon Public Health Division

97801	518	2407.0
97813	1-9	n/a
97814	65	525.0
97818	302	7261.4
97820	0	0.0
97824	10	602.0
97826	20	1843.3
97827	13	494.7
97828	1-9	n/a
97836	11	554.7
97838	1449	5716.9
97844	118	3100.4
97845	1-9	n/a
97846	1-9	n/a
97850	367	2164.6
97862	133	1140.1
97865	1-9	n/a
97868	20	1004.5
97869	1-9	n/a
97875	121	4636.0
97882	386	4974.2
97883	1-9	n/a
97885	1-9	n/a
97886	12	1052.6
97913	180	3256.7
97914	894	4655.0
97918	76	1675.1
Cases with unknown ZIP codes	130	n/a
ZIP codes with <1000		
population or no population data	500	n/a