Variant cases in Indiana

% of Samples Positive for Variant

54.5

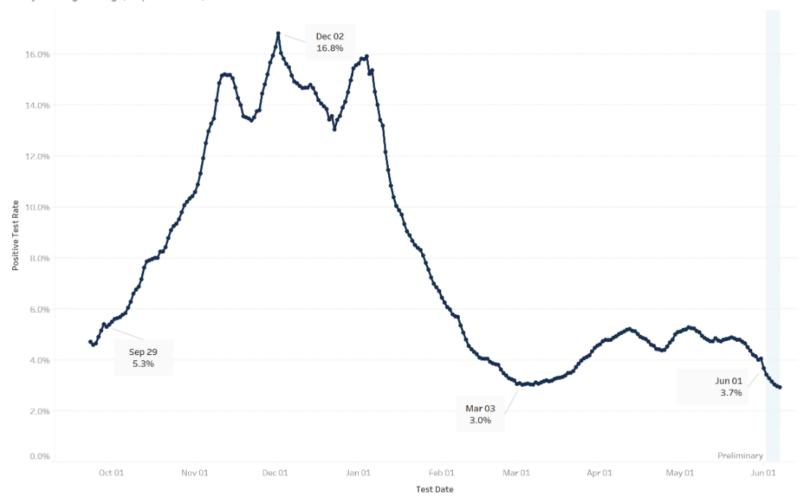
Total Variant Cases

3,648

Variant	Case Count
B.1.1.7 (originally identified in the UK)	2,948
P.1 (originally identified in Brazil)	391
B.1.427/B.1.429 (originally identified in California)	282
B.1.351 (originally identified in South Africa)	27

Positivity Rate

Statewide Daily Positive Test Rate, All Tests 7-Day Moving Average, September 23, 2020 to Present

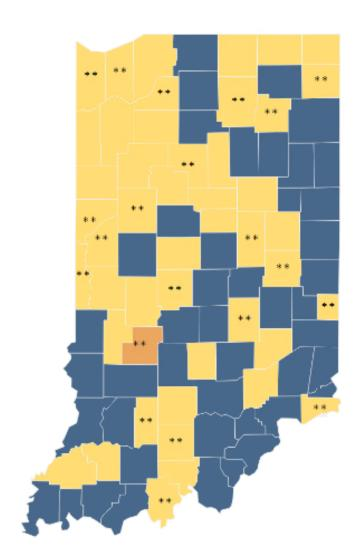




County metrics mapInformation for schools, local officials

June 9 The metrics:

- Blue (0 and .5)
- **Yellow (1 and 1.5)**
- **Orange (2 and 2.5)**
- **Red (3)**

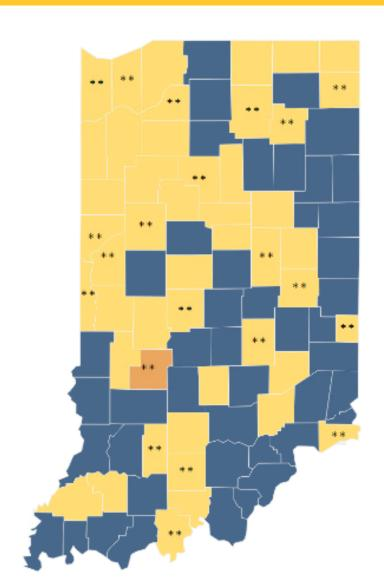




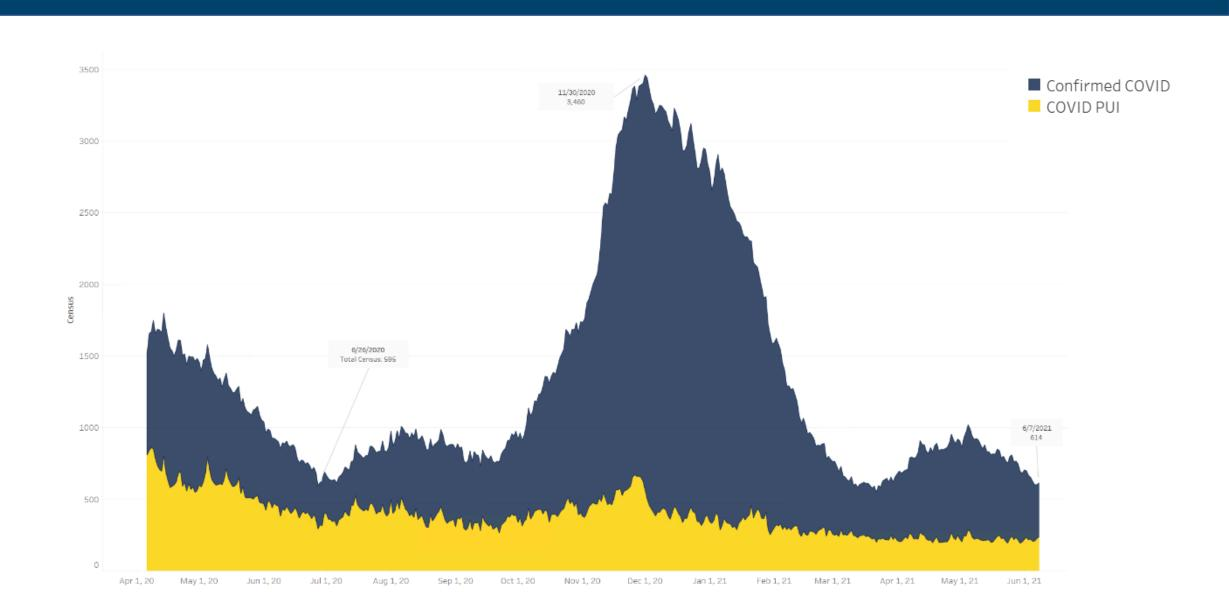
Advisory LevelCounty metrics map

June 9 Current Advisory Level

- Blue
- Yellow
- Orange
- Red

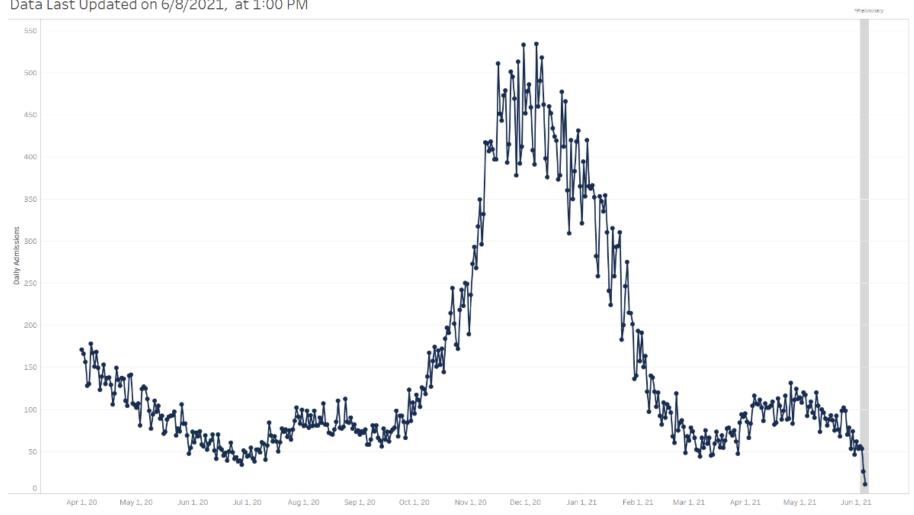


Statewide COVID-19 Hospital Census



Statewide COVID-19 Hospital Admissions

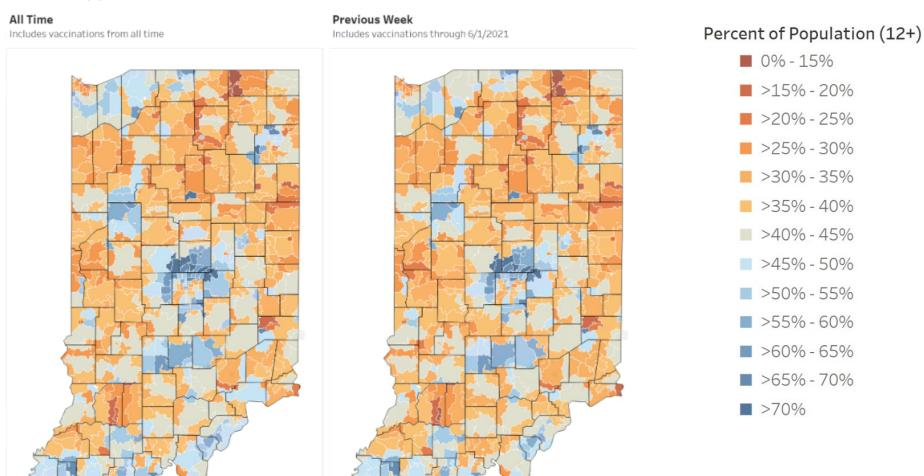
Number of Daily Inpatient Admissions for COVID-19 Positive Individuals Data Last Updated on 6/8/2021, at 1:00 PM



Vaccine uptake by ZIP code

Percent of Residents (Age 12+) Fully Vaccinated for COVID-19 by ZIP Code

Current as of 6/8/2021 5:00 AM EST



MIS-C cases

Total Confirmed Cases

93

Age Range

0-20 (Mean 9.7)

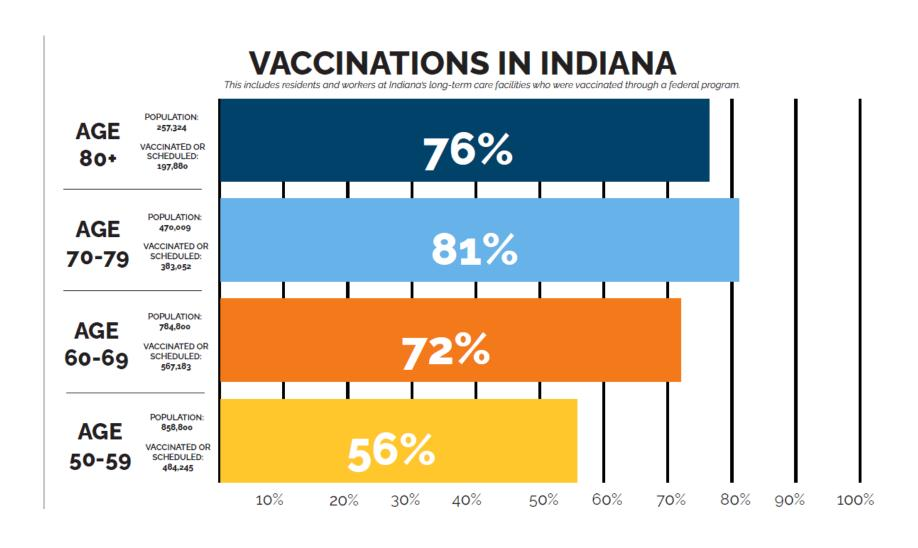
Gender Distribution

34.4% Female / 65.6% Male

Race Ethnicity

Race	% of Cases
White	49.0 %
Black or African American	22.0 %
Other Race 1	21.0 %
Asian	1.0 %

Vaccinations by age group



Vaccinations by age group

VACCINATIONS IN INDIANA



