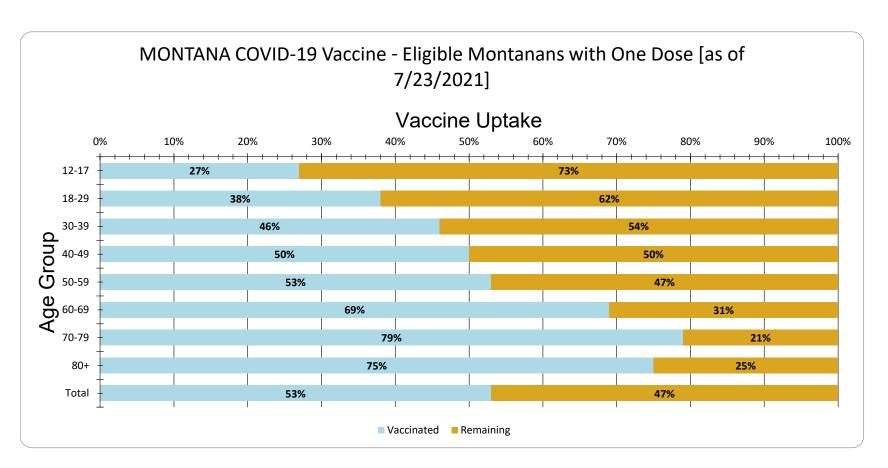
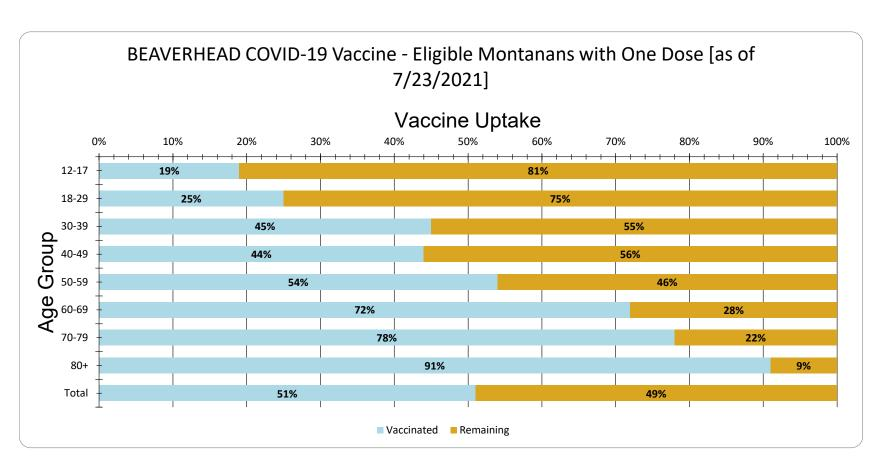


Age Group	Vaccinated	Remaining
12-17	27%	73%
18-29	38%	62%
30-39	46%	54%
40-49	50%	50%
50-59	53%	47%
60-69	69%	31%
70-79	79%	21%
80+	75%	25%
Total	53%	47%



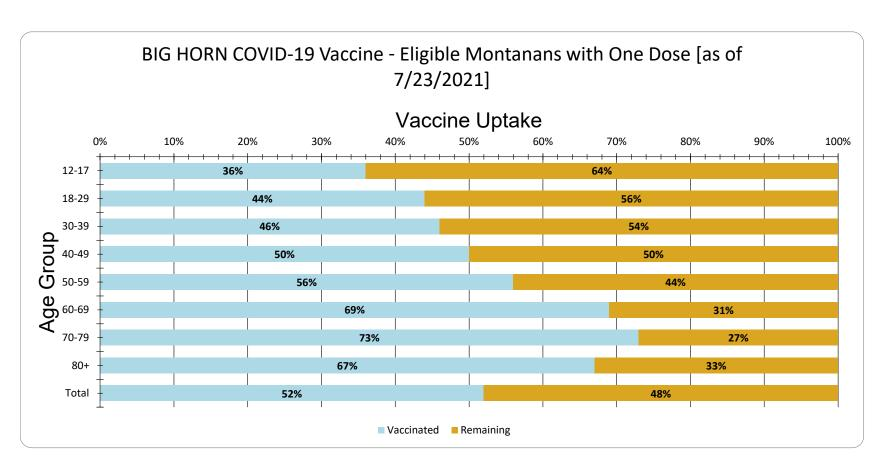
BEAVERHEAD Vaccine Uptake for Eligible Montanans by Age Group as of 7/23/2021

Age Group	Vaccinated	Remaining
12-17	19%	81%
18-29	25%	75%
30-39	45%	55%
40-49	44%	56%
50-59	54%	46%
60-69	72%	28%
70-79	78%	22%
80+	91%	9%
Total	51%	49%



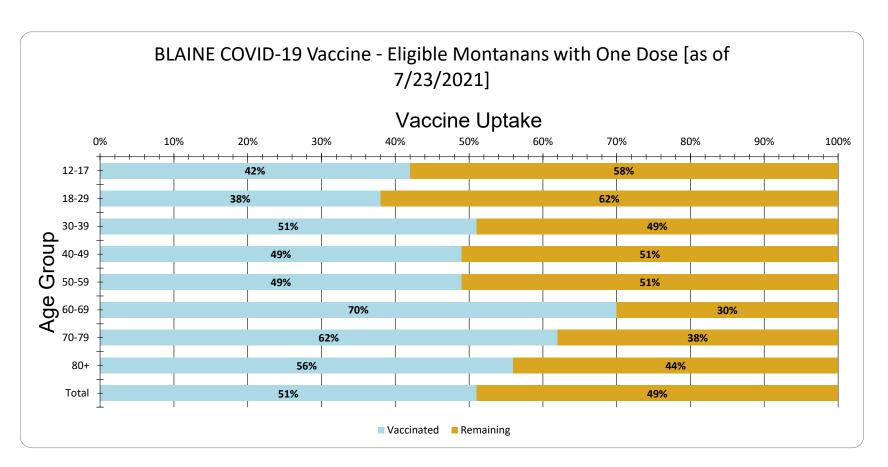
BIG HORN Vaccine Uptake for Eligible Montanans by Age Group as of 7/23/2021

Age Group	Vaccinated	Remaining
12-17	36%	64%
18-29	44%	56%
30-39	46%	54%
40-49	50%	50%
50-59	56%	44%
60-69	69%	31%
70-79	73%	27%
80+	67%	33%
Total	52%	48%



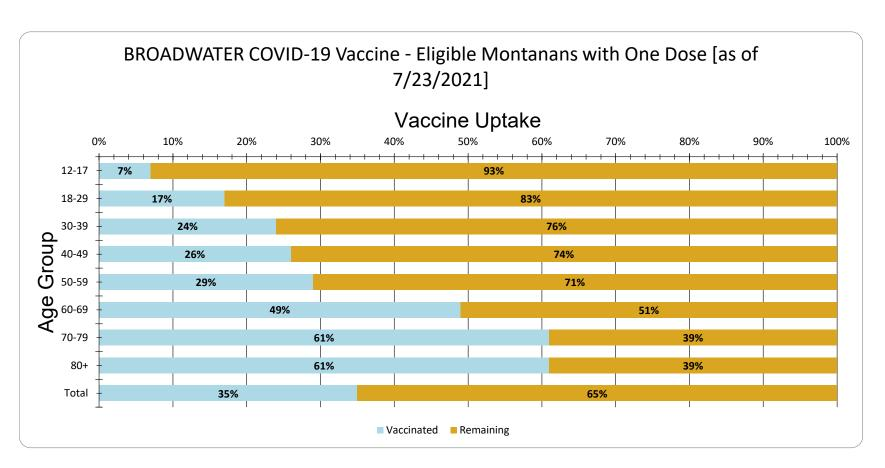
BLAINE Vaccine Uptake for Eligible Montanans by Age Group as of 7/23/2021

Age Group	Vaccinated	Remaining
12-17	42%	58%
18-29	38%	62%
30-39	51%	49%
40-49	49%	51%
50-59	49%	51%
60-69	70%	30%
70-79	62%	38%
80+	56%	44%
Total	51%	49%

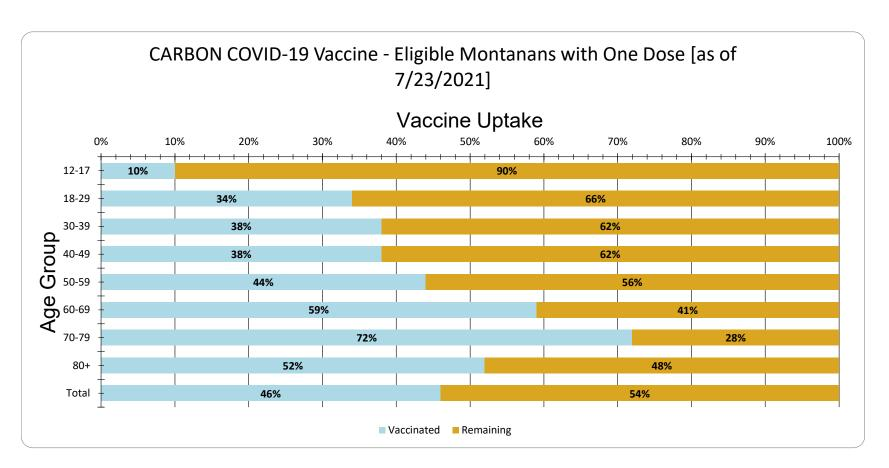


BROADWATER Vaccine Uptake for Eligible Montanans by Age Group as of 7/23/2021

Age Group	Vaccinated	Remaining
12-17	7%	93%
18-29	17%	83%
30-39	24%	76%
40-49	26%	74%
50-59	29%	71%
60-69	49%	51%
70-79	61%	39%
80+	61%	39%
Total	35%	65%

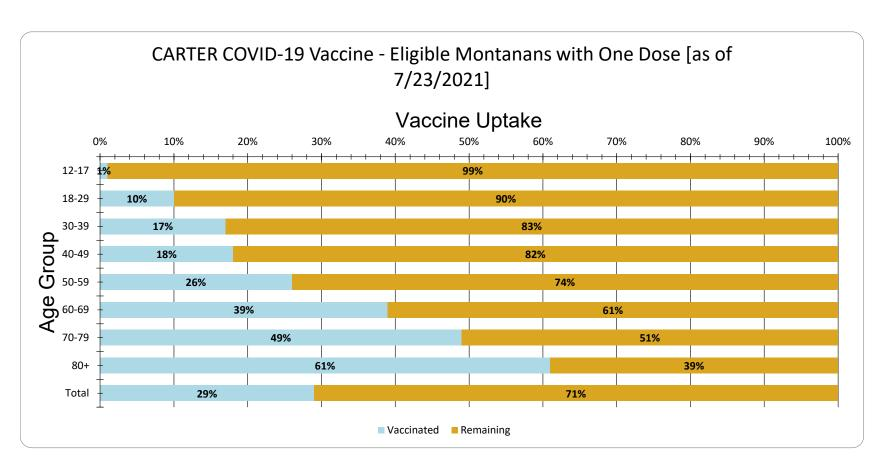


Age Group	Vaccinated	Remaining
12-17	10%	90%
18-29	34%	66%
30-39	38%	62%
40-49	38%	62%
50-59	44%	56%
60-69	59%	41%
70-79	72%	28%
80+	52%	48%
Total	46%	54%



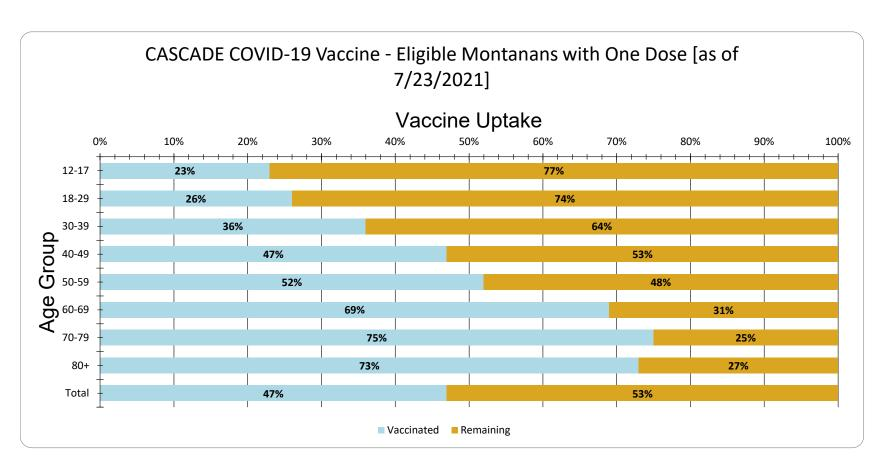
CARTER Vaccine Uptake for Eligible Montanans by Age Group as of 7/23/2021

Age Group	Vaccinated	Remaining
12-17	1%	99%
18-29	10%	90%
30-39	17%	83%
40-49	18%	82%
50-59	26%	74%
60-69	39%	61%
70-79	49%	51%
80+	61%	39%
Total	29%	71%



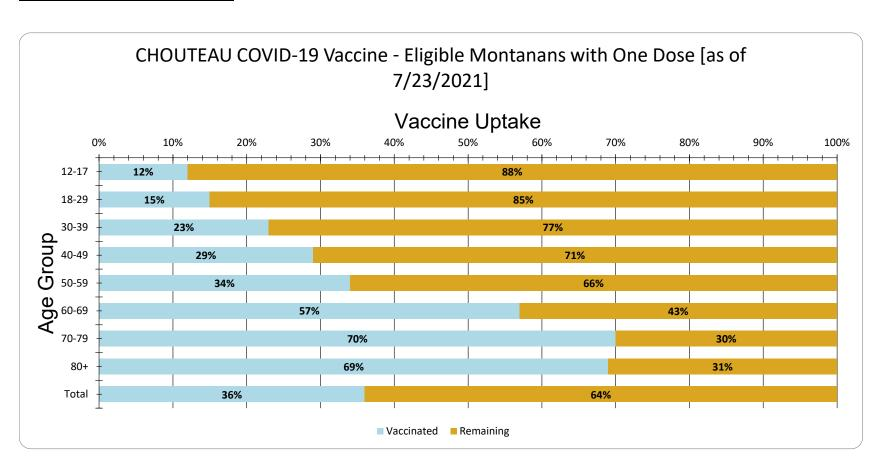
CASCADE Vaccine Uptake for Eligible Montanans by Age Group as of 7/23/2021

Age Group	Vaccinated	Remaining
12-17	23%	77%
18-29	26%	74%
30-39	36%	64%
40-49	47%	53%
50-59	52%	48%
60-69	69%	31%
70-79	75%	25%
80+	73%	27%
Total	47%	53%



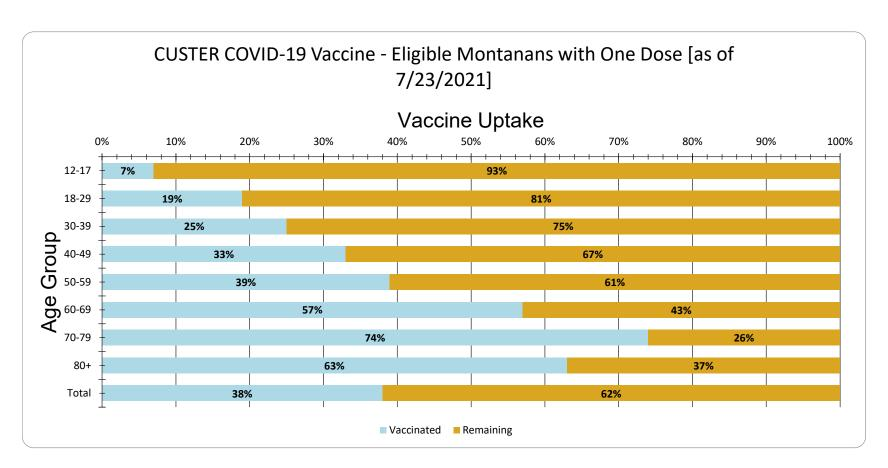
CHOUTEAU Vaccine Uptake for Eligible Montanans by Age Group as of 7/23/2021

Age Group	Vaccinated	Remaining
12-17	12%	88%
18-29	15%	85%
30-39	23%	77%
40-49	29%	71%
50-59	34%	66%
60-69	57%	43%
70-79	70%	30%
80+	69%	31%
Total	36%	64%



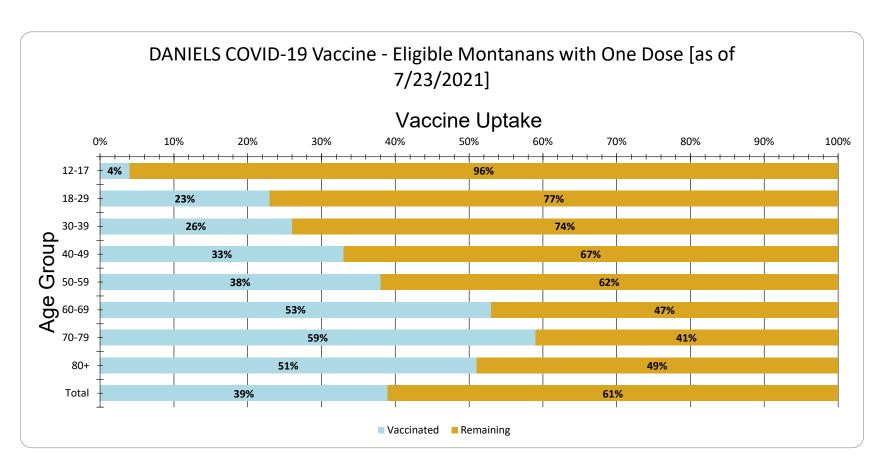
CUSTER Vaccine Uptake for Eligible Montanans by Age Group as of 7/23/2021

Age Group	Vaccinated	Remaining
12-17	7%	93%
18-29	19%	81%
30-39	25%	75%
40-49	33%	67%
50-59	39%	61%
60-69	57%	43%
70-79	74%	26%
80+	63%	37%
Total	38%	62%



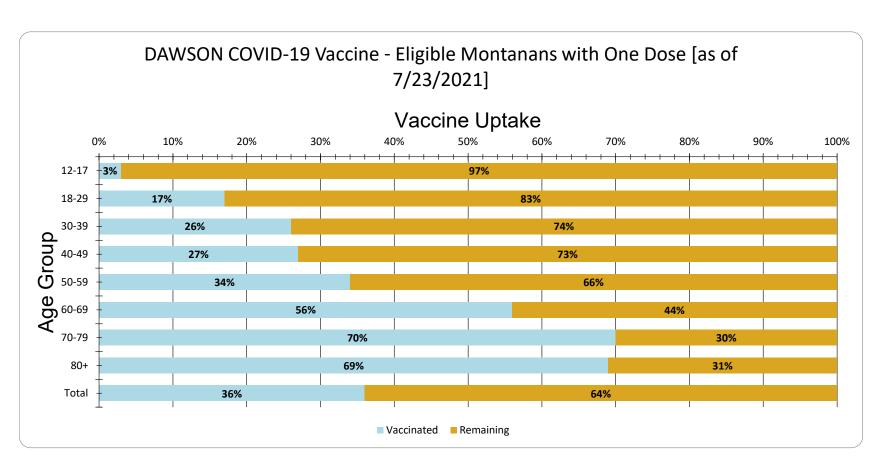
DANIELS Vaccine Uptake for Eligible Montanans by Age Group as of 7/23/2021

Age Group	Vaccinated	Remaining
12-17	4%	96%
18-29	23%	77%
30-39	26%	74%
40-49	33%	67%
50-59	38%	62%
60-69	53%	47%
70-79	59%	41%
80+	51%	49%
Total	39%	61%



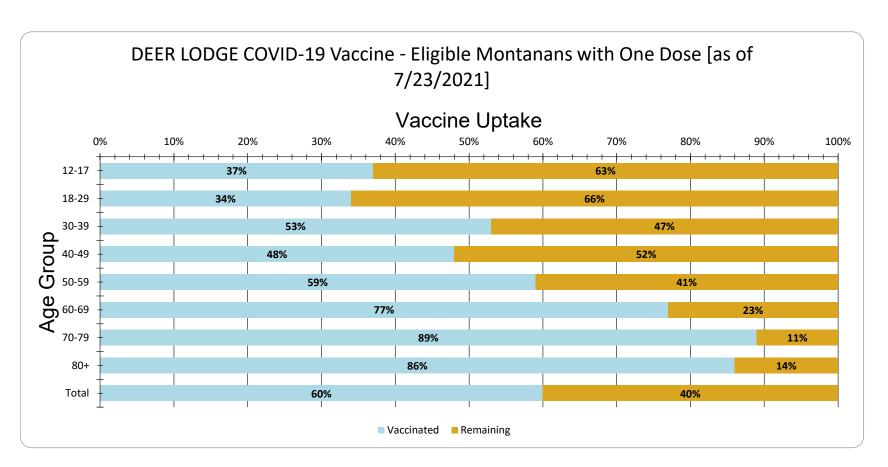
DAWSON Vaccine Uptake for Eligible Montanans by Age Group as of 7/23/2021

Age Group	Vaccinated	Remaining
12-17	3%	97%
18-29	17%	83%
30-39	26%	74%
40-49	27%	73%
50-59	34%	66%
60-69	56%	44%
70-79	70%	30%
80+	69%	31%
Total	36%	64%



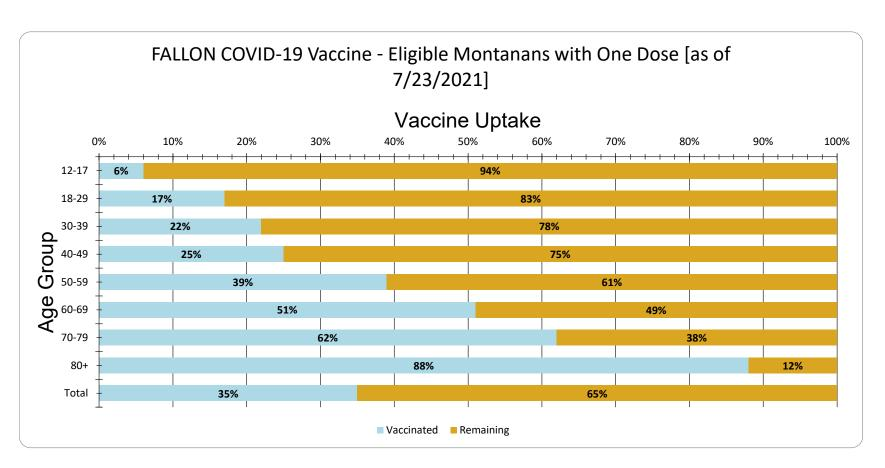
DEER LODGE Vaccine Uptake for Eligible Montanans by Age Group as of 7/23/2021

Age Group	Vaccinated	Remaining
12-17	37%	63%
18-29	34%	66%
30-39	53%	47%
40-49	48%	52%
50-59	59%	41%
60-69	77%	23%
70-79	89%	11%
80+	86%	14%
Total	60%	40%



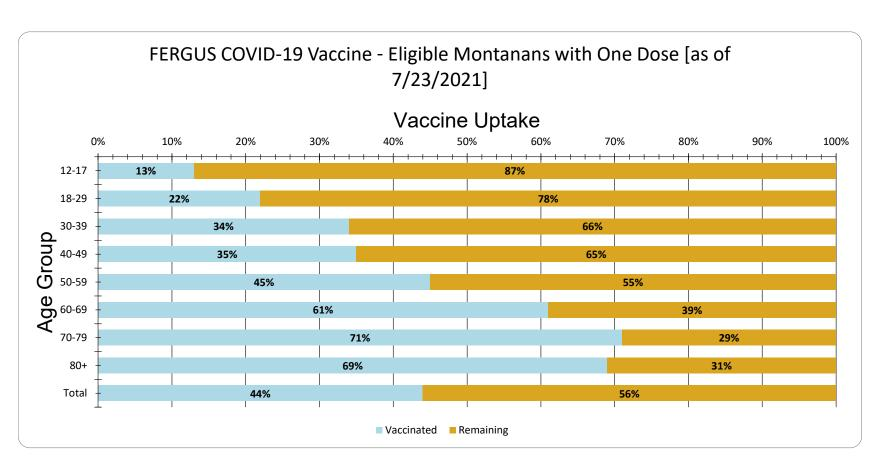
FALLON Vaccine Uptake for Eligible Montanans by Age Group as of 7/23/2021

Age Group	Vaccinated	Remaining
12-17	6%	94%
18-29	17%	83%
30-39	22%	78%
40-49	25%	75%
50-59	39%	61%
60-69	51%	49%
70-79	62%	38%
80+	88%	12%
Total	35%	65%



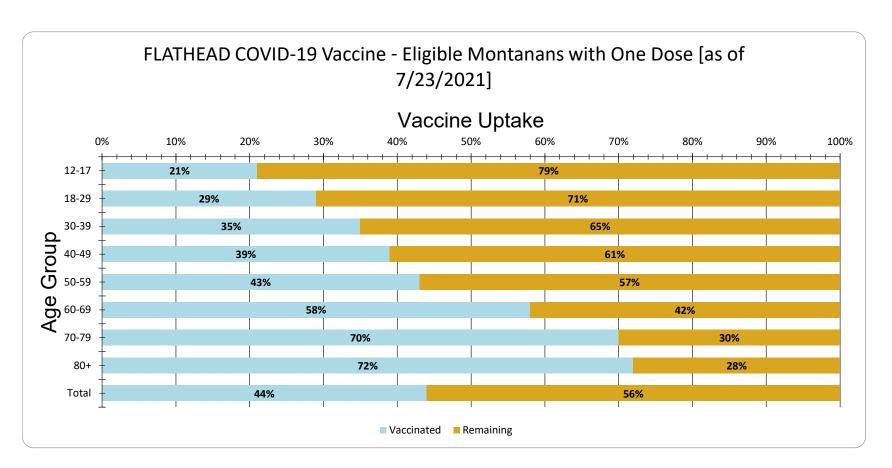
FERGUS Vaccine Uptake for Eligible Montanans by Age Group as of 7/23/2021

Age Group	Vaccinated	Remaining
12-17	13%	87%
18-29	22%	78%
30-39	34%	66%
40-49	35%	65%
50-59	45%	55%
60-69	61%	39%
70-79	71%	29%
80+	69%	31%
Total	44%	56%



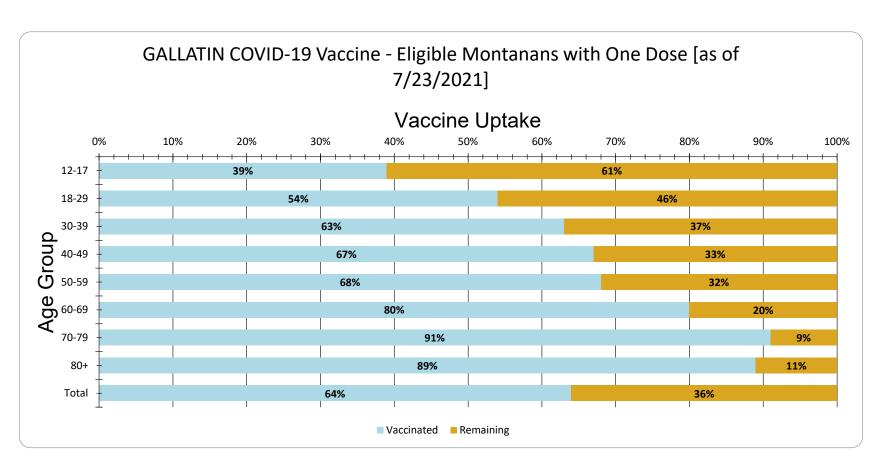
FLATHEAD Vaccine Uptake for Eligible Montanans by Age Group as of 7/23/2021

Age Group	Vaccinated	Remaining
12-17	21%	79%
18-29	29%	71%
30-39	35%	65%
40-49	39%	61%
50-59	43%	57%
60-69	58%	42%
70-79	70%	30%
80+	72%	28%
Total	44%	56%



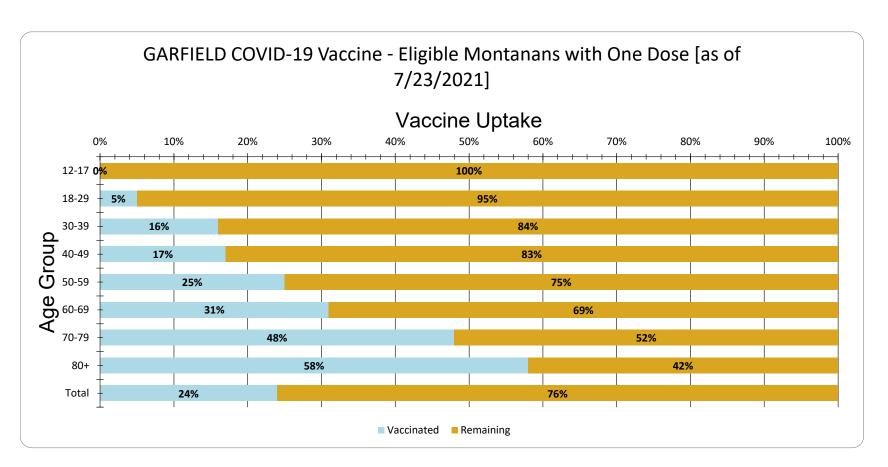
GALLATIN Vaccine Uptake for Eligible Montanans by Age Group as of 7/23/2021

Age Group	Vaccinated	Remaining
12-17	39%	61%
18-29	54%	46%
30-39	63%	37%
40-49	67%	33%
50-59	68%	32%
60-69	80%	20%
70-79	91%	9%
80+	89%	11%
Total	64%	36%



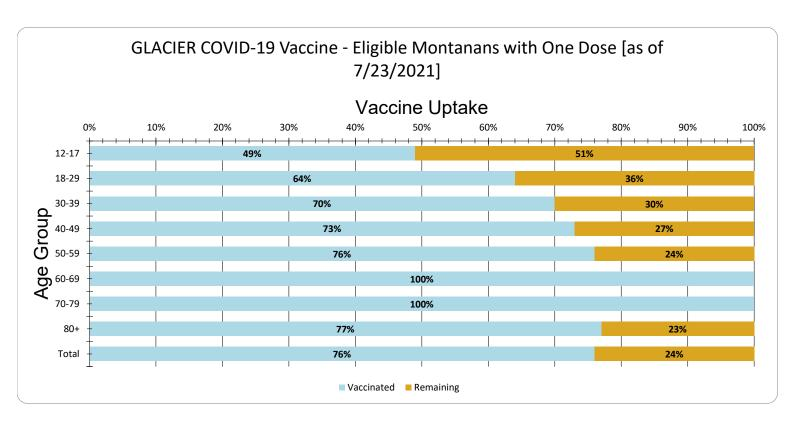
GARFIELD Vaccine Uptake for Eligible Montanans by Age Group as of 7/23/2021

Age Group	Vaccinated	Remaining
12-17	0%	100%
18-29	5%	95%
30-39	16%	84%
40-49	17%	83%
50-59	25%	75%
60-69	31%	69%
70-79	48%	52%
80+	58%	42%
Total	24%	76%



GLACIER Vaccine Uptake for Eligible Montanans by Age Group as of 7/23/2021

Age Group	Vaccinated	Remaining
12-17	49%	51%
18-29	64%	36%
30-39	70%	30%
40-49	73%	27%
50-59	76%	24%
60-69	100%	0%
70-79	100%	0%
80+	77%	23%
Total	76%	24%



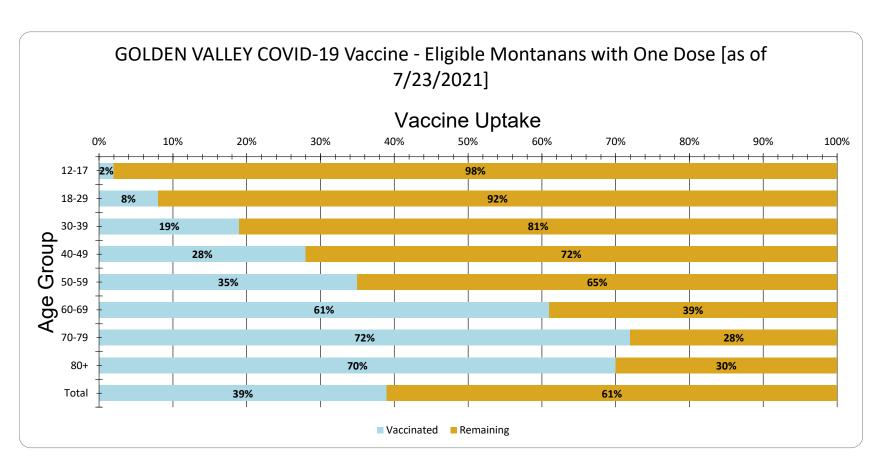
NOTE: There are potential limiting factors are likely resulting in the calculation of >100% for the 60-69 and 70-79 age groups.

¹⁾ Population estimates are from 2019 and may be lower than 2021 numbers.

²⁾ Due to excellent outreach in the county, some doses administered may have been given to out of state or out of country residents but due to missing residence information, they are defaulted to county of administration (in this case, Glacier).

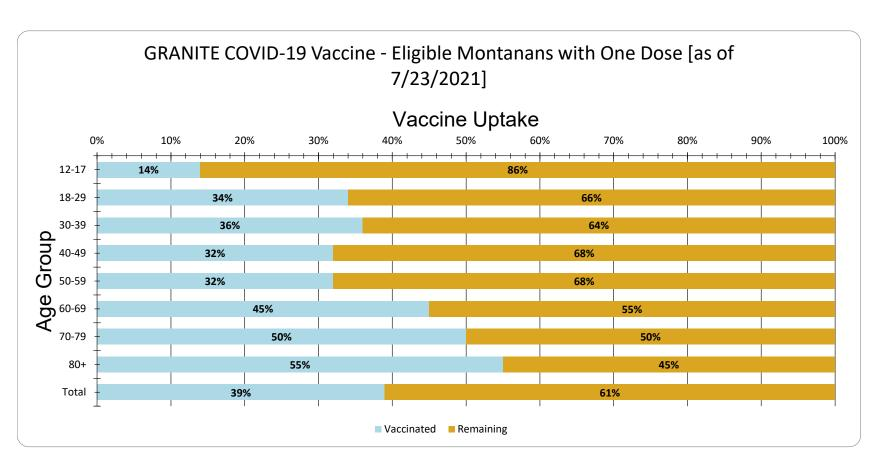
GOLDEN VALLEY Vaccine Uptake for Eligible Montanans by Age Group as of 7/23/2021

Age Group	Vaccinated	Remaining
12-17	2%	98%
18-29	8%	92%
30-39	19%	81%
40-49	28%	72%
50-59	35%	65%
60-69	61%	39%
70-79	72%	28%
80+	70%	30%
Total	39%	61%



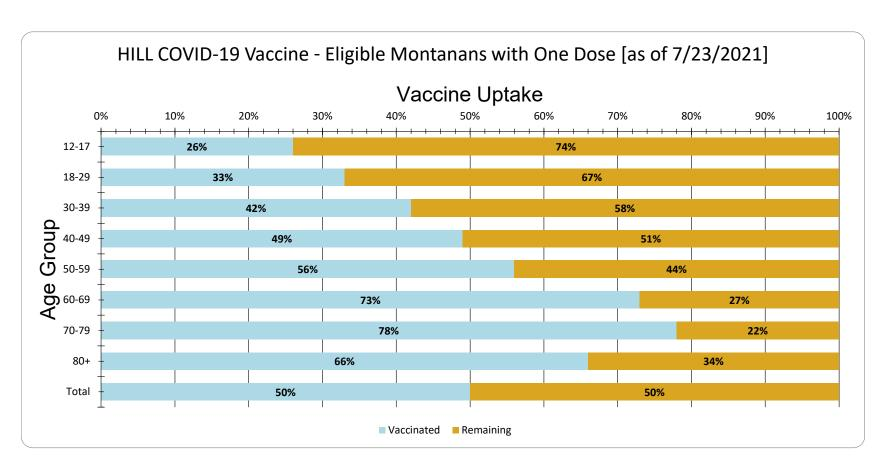
GRANITE Vaccine Uptake for Eligible Montanans by Age Group as of 7/23/2021

Age Group	Vaccinated	Remaining
12-17	14%	86%
18-29	34%	66%
30-39	36%	64%
40-49	32%	68%
50-59	32%	68%
60-69	45%	55%
70-79	50%	50%
80+	55%	45%
Total	39%	61%



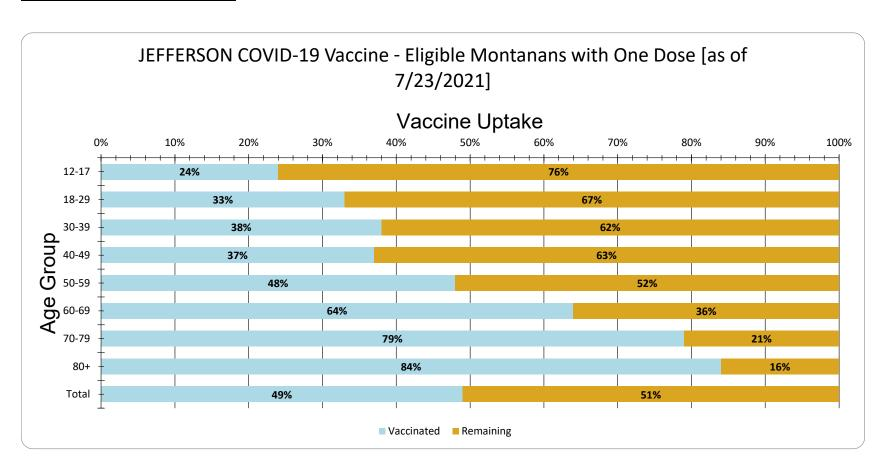
HILL Vaccine Uptake for Eligible Montanans by Age Group as of 7/23/2021

Age Group	Vaccinated	Remaining
12-17	26%	74%
18-29	33%	67%
30-39	42%	58%
40-49	49%	51%
50-59	56%	44%
60-69	73%	27%
70-79	78%	22%
80+	66%	34%
Total	50%	50%



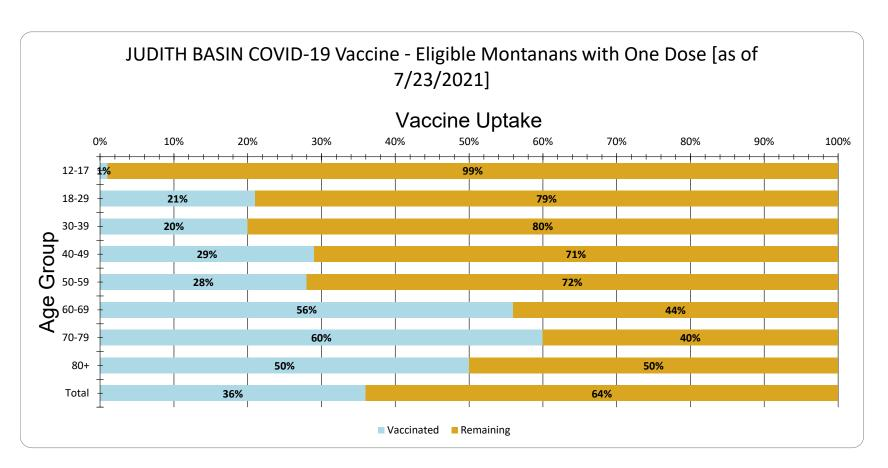
JEFFERSON Vaccine Uptake for Eligible Montanans by Age Group as of 7/23/2021

Age Group	Vaccinated	Remaining
12-17	24%	76%
18-29	33%	67%
30-39	38%	62%
40-49	37%	63%
50-59	48%	52%
60-69	64%	36%
70-79	79%	21%
80+	84%	16%
Total	49%	51%



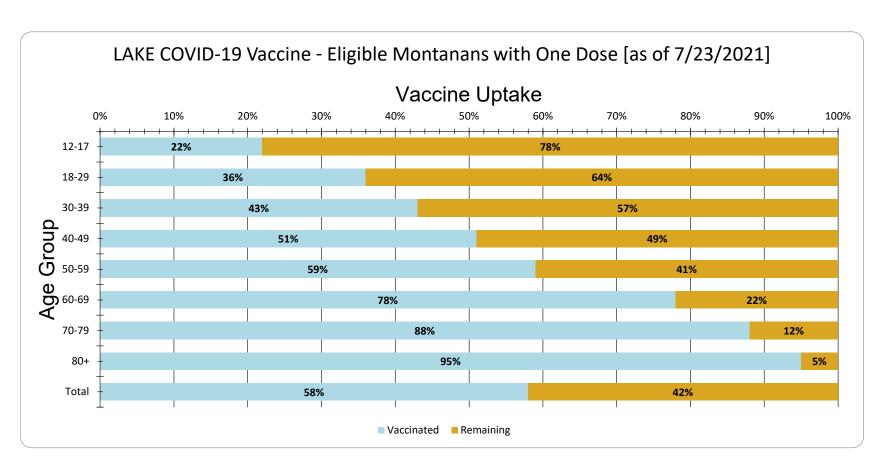
JUDITH BASIN Vaccine Uptake for Eligible Montanans by Age Group as of 7/23/2021

Age Group	Vaccinated	Remaining
12-17	1%	99%
18-29	21%	79%
30-39	20%	80%
40-49	29%	71%
50-59	28%	72%
60-69	56%	44%
70-79	60%	40%
80+	50%	50%
Total	36%	64%



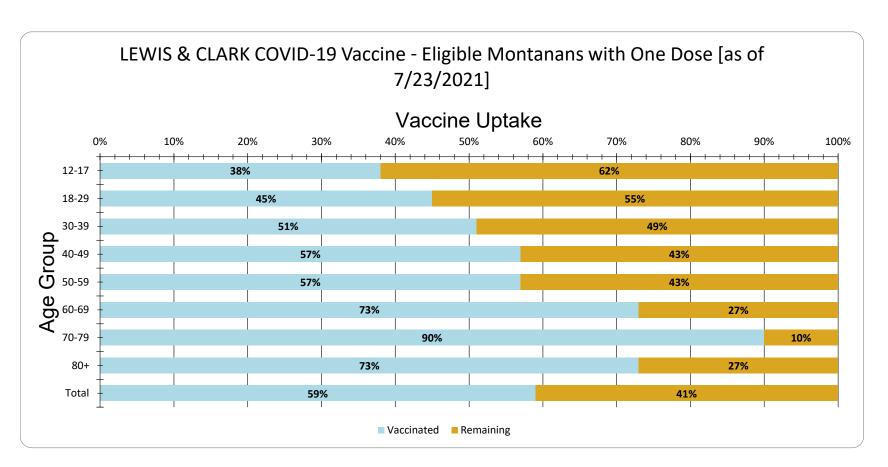
LAKE Vaccine Uptake for Eligible Montanans by Age Group as of 7/23/2021

Age Group	Vaccinated	Remaining
12-17	22%	78%
18-29	36%	64%
30-39	43%	57%
40-49	51%	49%
50-59	59%	41%
60-69	78%	22%
70-79	88%	12%
80+	95%	5%
Total	58%	42%



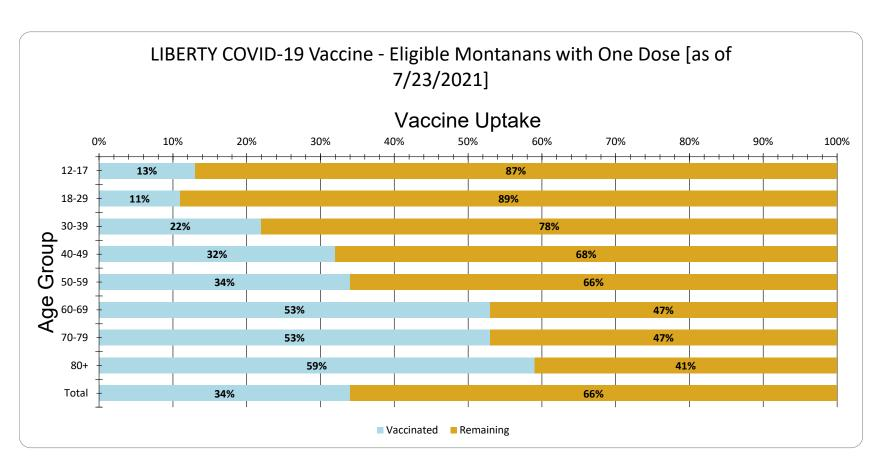
LEWIS & CLARK Vaccine Uptake for Eligible Montanans by Age Group as of 7/23/2021

Age Group	Vaccinated	Remaining
12-17	38%	62%
18-29	45%	55%
30-39	51%	49%
40-49	57%	43%
50-59	57%	43%
60-69	73%	27%
70-79	90%	10%
80+	73%	27%
Total	59%	41%



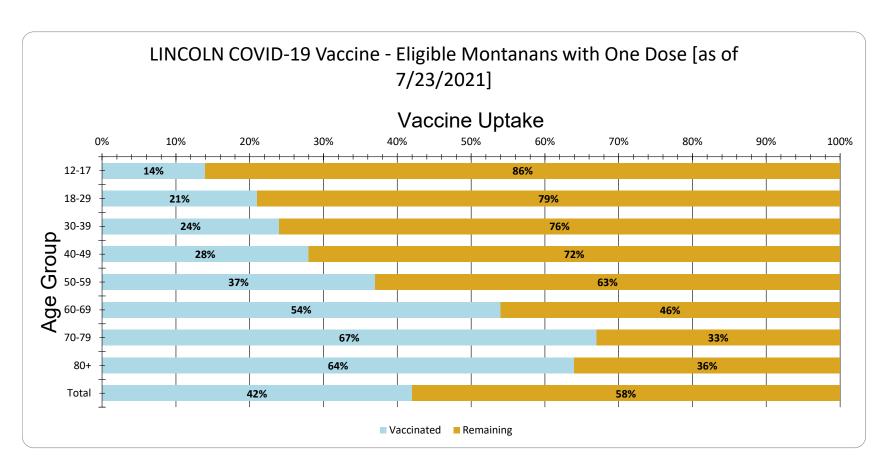
LIBERTY Vaccine Uptake for Eligible Montanans by Age Group as of 7/23/2021

Age Group	Vaccinated	Remaining
12-17	13%	87%
18-29	11%	89%
30-39	22%	78%
40-49	32%	68%
50-59	34%	66%
60-69	53%	47%
70-79	53%	47%
80+	59%	41%
Total	34%	66%



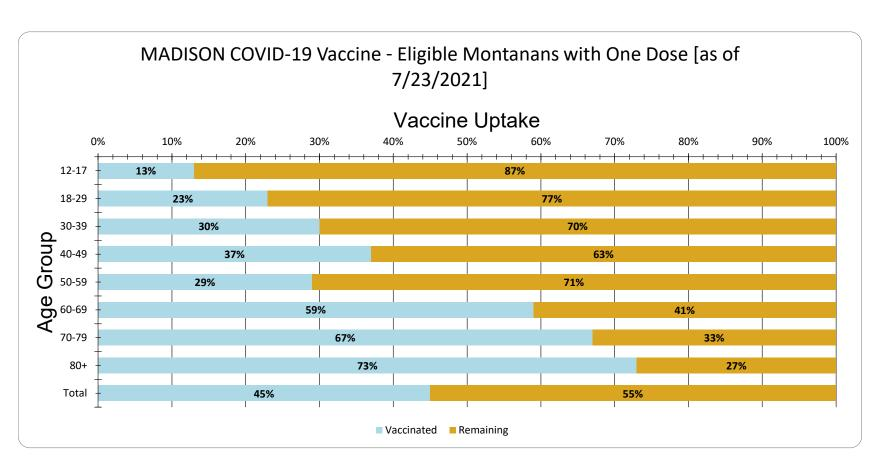
LINCOLN Vaccine Uptake for Eligible Montanans by Age Group as of 7/23/2021

Age Group	Vaccinated	Remaining
12-17	14%	86%
18-29	21%	79%
30-39	24%	76%
40-49	28%	72%
50-59	37%	63%
60-69	54%	46%
70-79	67%	33%
80+	64%	36%
Total	42%	58%



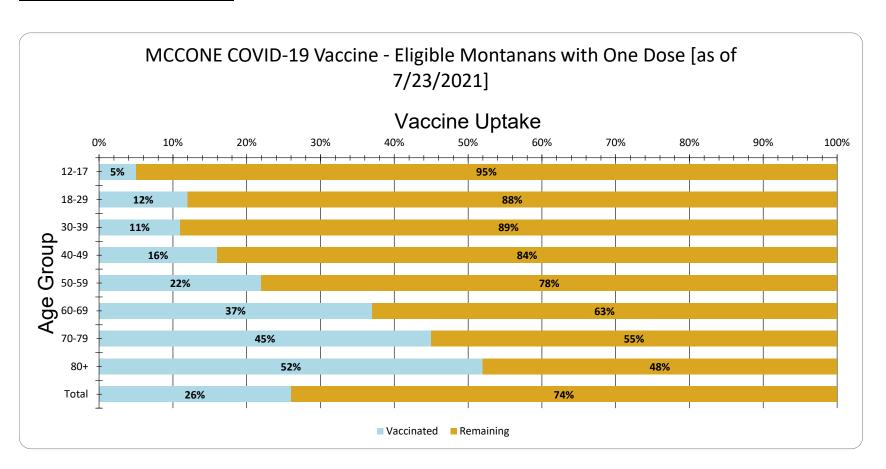
MADISON Vaccine Uptake for Eligible Montanans by Age Group as of 7/23/2021

Age Group	Vaccinated	Remaining
12-17	13%	87%
18-29	23%	77%
30-39	30%	70%
40-49	37%	63%
50-59	29%	71%
60-69	59%	41%
70-79	67%	33%
80+	73%	27%
Total	45%	55%



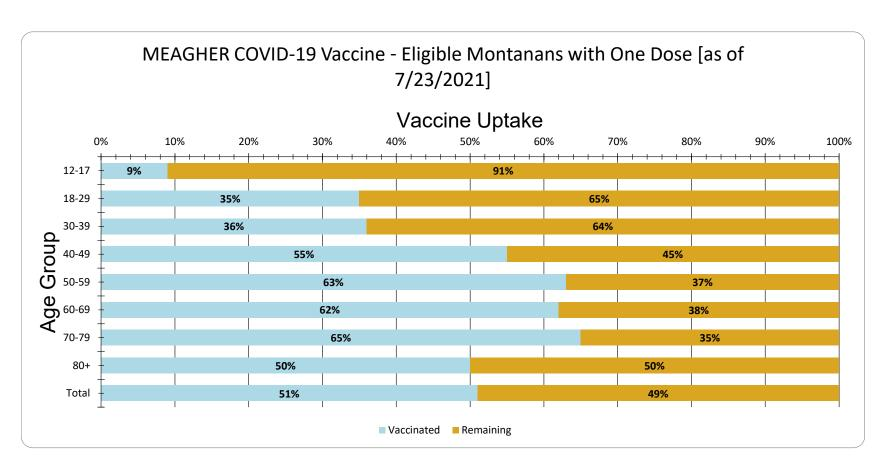
MCCONE Vaccine Uptake for Eligible Montanans by Age Group as of 7/23/2021

Age Group	Vaccinated	Remaining
12-17	5%	95%
18-29	12%	88%
30-39	11%	89%
40-49	16%	84%
50-59	22%	78%
60-69	37%	63%
70-79	45%	55%
80+	52%	48%
Total	26%	74%



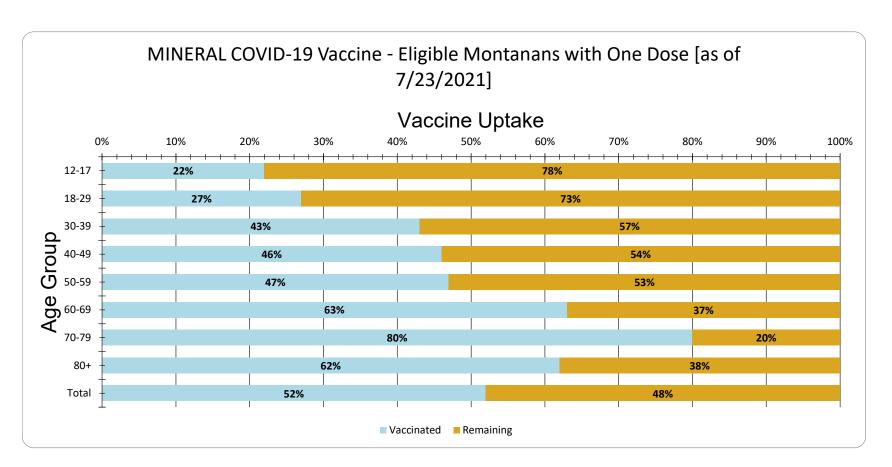
MEAGHER Vaccine Uptake for Eligible Montanans by Age Group as of 7/23/2021

Age Group	Vaccinated	Remaining
12-17	9%	91%
18-29	35%	65%
30-39	36%	64%
40-49	55%	45%
50-59	63%	37%
60-69	62%	38%
70-79	65%	35%
80+	50%	50%
Total	51%	49%



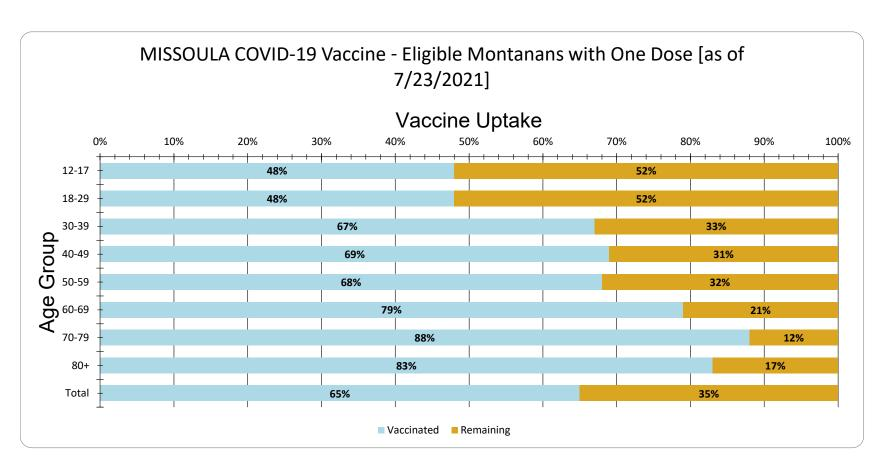
MINERAL Vaccine Uptake for Eligible Montanans by Age Group as of 7/23/2021

Age Group	Vaccinated	Remaining
12-17	22%	78%
18-29	27%	73%
30-39	43%	57%
40-49	46%	54%
50-59	47%	53%
60-69	63%	37%
70-79	80%	20%
80+	62%	38%
Total	52%	48%

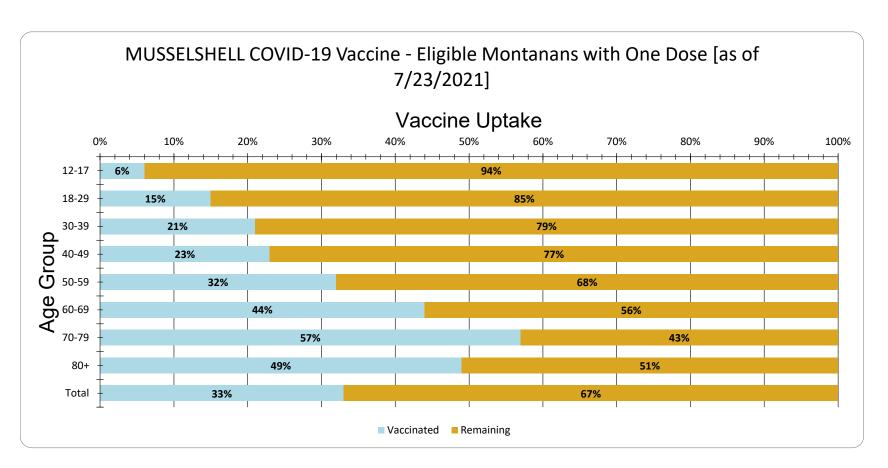


MISSOULA Vaccine Uptake for Eligible Montanans by Age Group as of 7/23/2021

Age Group	Vaccinated	Remaining
12-17	48%	52%
18-29	48%	52%
30-39	67%	33%
40-49	69%	31%
50-59	68%	32%
60-69	79%	21%
70-79	88%	12%
80+	83%	17%
Total	65%	35%

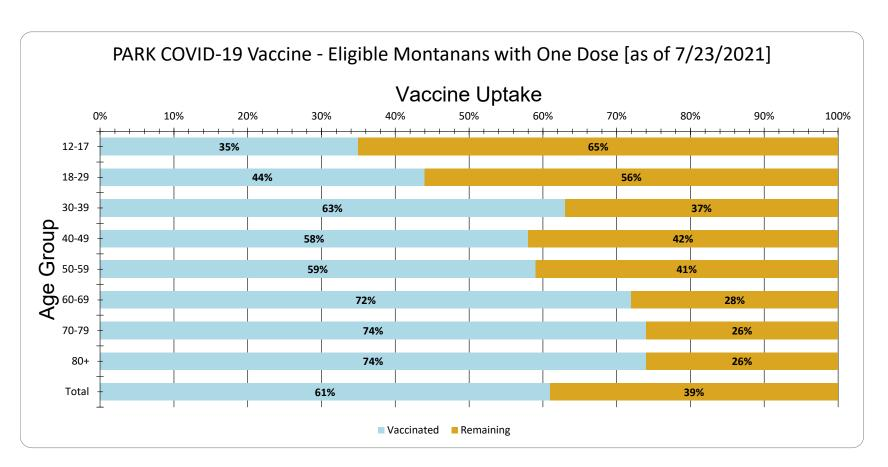


Age Group	Vaccinated	Remaining
12-17	6%	94%
18-29	15%	85%
30-39	21%	79%
40-49	23%	77%
50-59	32%	68%
60-69	44%	56%
70-79	57%	43%
80+	49%	51%
Total	33%	67%



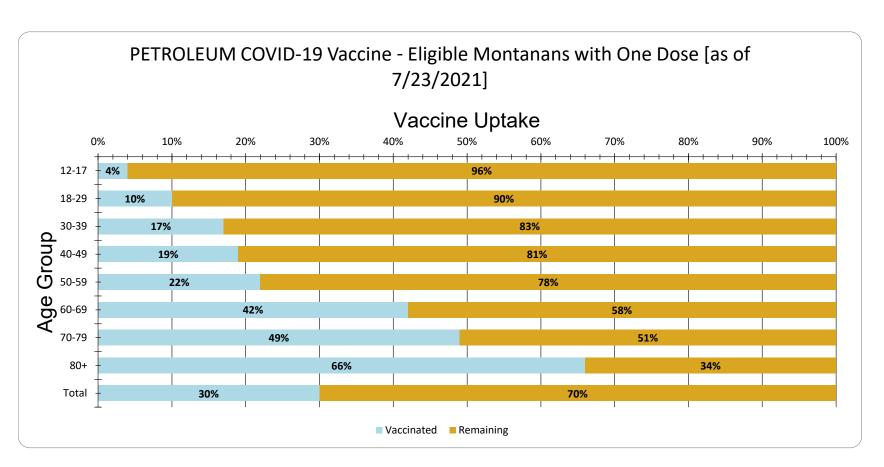
PARK Vaccine Uptake for Eligible Montanans by Age Group as of 7/23/2021

Age Group	Vaccinated	Remaining
12-17	35%	65%
18-29	44%	56%
30-39	63%	37%
40-49	58%	42%
50-59	59%	41%
60-69	72%	28%
70-79	74%	26%
80+	74%	26%
Total	61%	39%

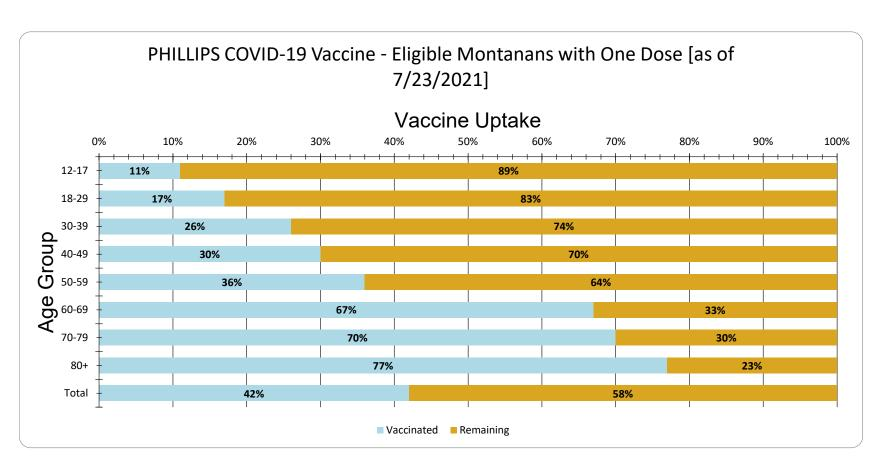


PETROLEUM Vaccine Uptake for Eligible Montanans by Age Group as of 7/23/2021

Age Group	Vaccinated	Remaining
12-17	4%	96%
18-29	10%	90%
30-39	17%	83%
40-49	19%	81%
50-59	22%	78%
60-69	42%	58%
70-79	49%	51%
80+	66%	34%
Total	30%	70%

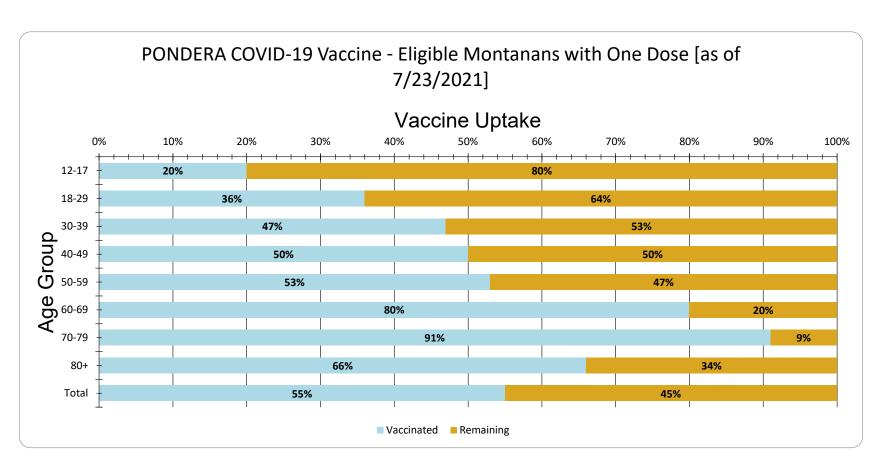


Age Group	Vaccinated	Remaining
12-17	11%	89%
18-29	17%	83%
30-39	26%	74%
40-49	30%	70%
50-59	36%	64%
60-69	67%	33%
70-79	70%	30%
80+	77%	23%
Total	42%	58%



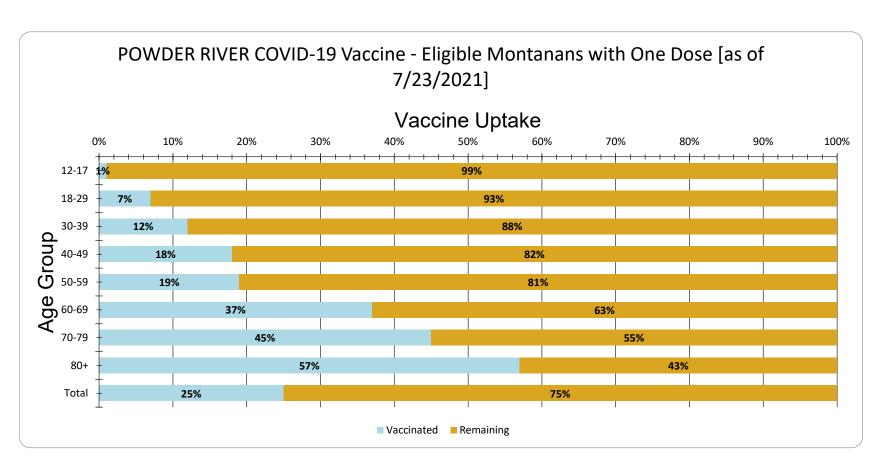
PONDERA Vaccine Uptake for Eligible Montanans by Age Group as of 7/23/2021

Age Group	Vaccinated	Remaining
12-17	20%	80%
18-29	36%	64%
30-39	47%	53%
40-49	50%	50%
50-59	53%	47%
60-69	80%	20%
70-79	91%	9%
80+	66%	34%
Total	55%	45%



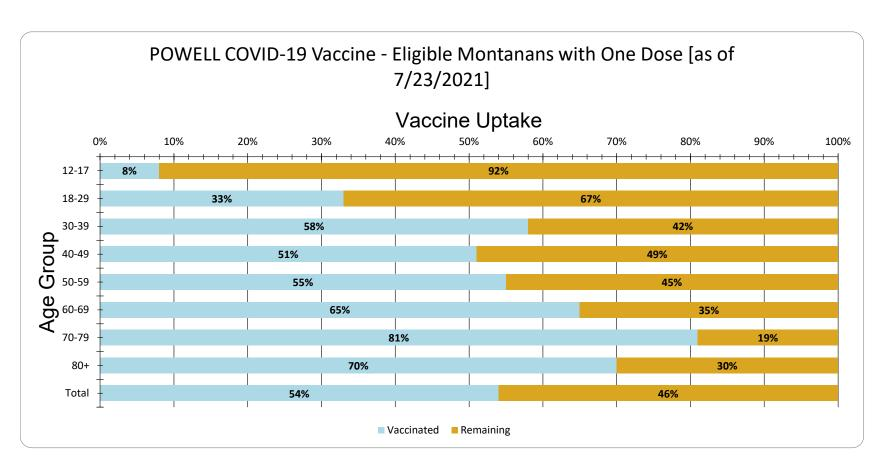
POWDER RIVER Vaccine Uptake for Eligible Montanans by Age Group as of 7/23/2021

Age Group	Vaccinated	Remaining
12-17	1%	99%
18-29	7%	93%
30-39	12%	88%
40-49	18%	82%
50-59	19%	81%
60-69	37%	63%
70-79	45%	55%
80+	57%	43%
Total	25%	75%



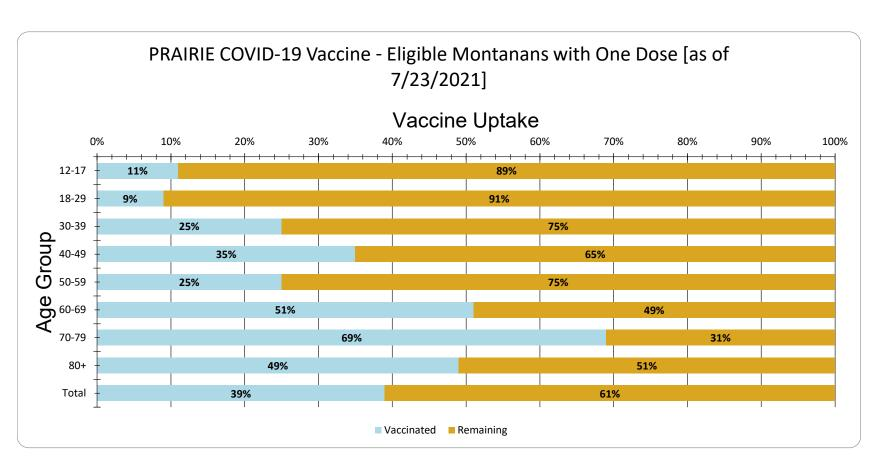
POWELL Vaccine Uptake for Eligible Montanans by Age Group as of 7/23/2021

Age Group	Vaccinated	Remaining
12-17	8%	92%
18-29	33%	67%
30-39	58%	42%
40-49	51%	49%
50-59	55%	45%
60-69	65%	35%
70-79	81%	19%
80+	70%	30%
Total	54%	46%

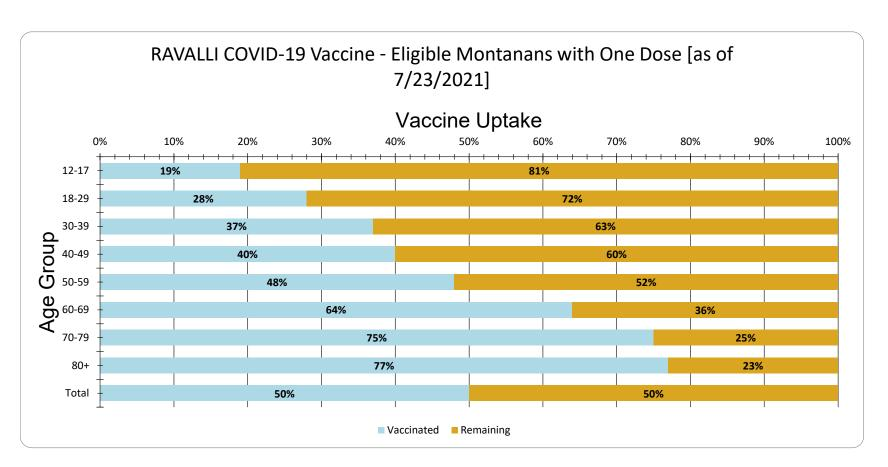


PRAIRIE Vaccine Uptake for Eligible Montanans by Age Group as of 7/23/2021

Age Group	Vaccinated	Remaining
12-17	11%	89%
18-29	9%	91%
30-39	25%	75%
40-49	35%	65%
50-59	25%	75%
60-69	51%	49%
70-79	69%	31%
80+	49%	51%
Total	39%	61%

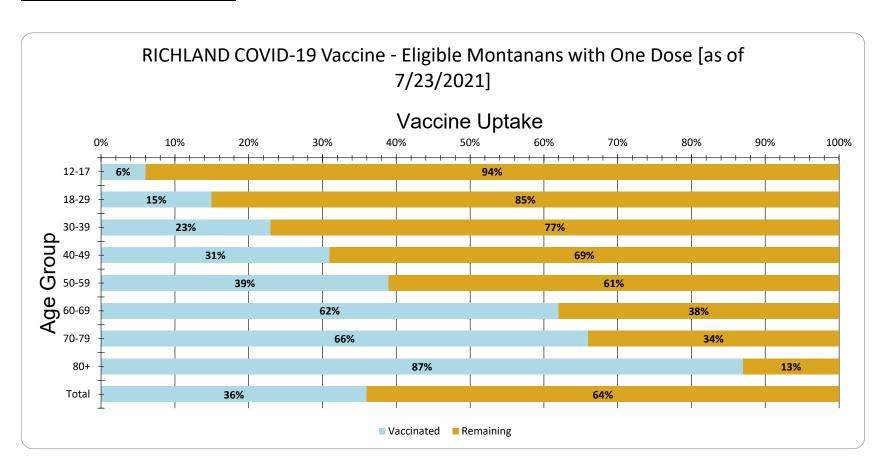


Age Group	Vaccinated	Remaining
12-17	19%	81%
18-29	28%	72%
30-39	37%	63%
40-49	40%	60%
50-59	48%	52%
60-69	64%	36%
70-79	75%	25%
80+	77%	23%
Total	50%	50%



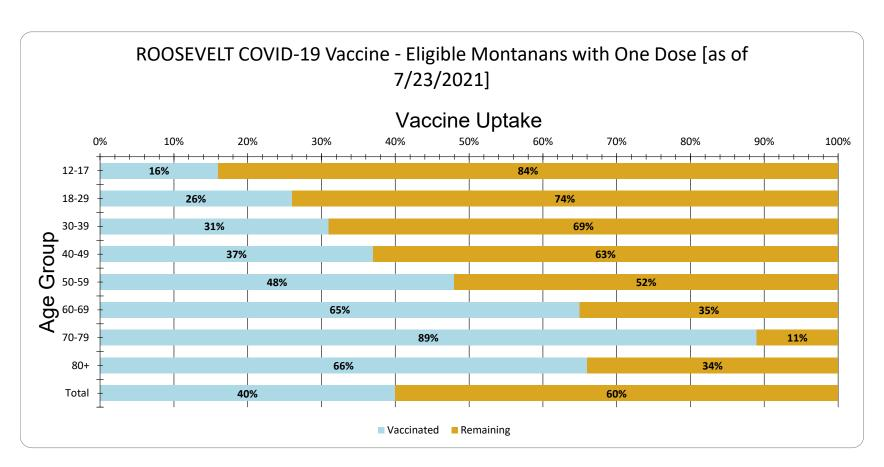
RICHLAND Vaccine Uptake for Eligible Montanans by Age Group as of 7/23/2021

Age Group	Vaccinated	Remaining
12-17	6%	94%
18-29	15%	85%
30-39	23%	77%
40-49	31%	69%
50-59	39%	61%
60-69	62%	38%
70-79	66%	34%
80+	87%	13%
Total	36%	64%



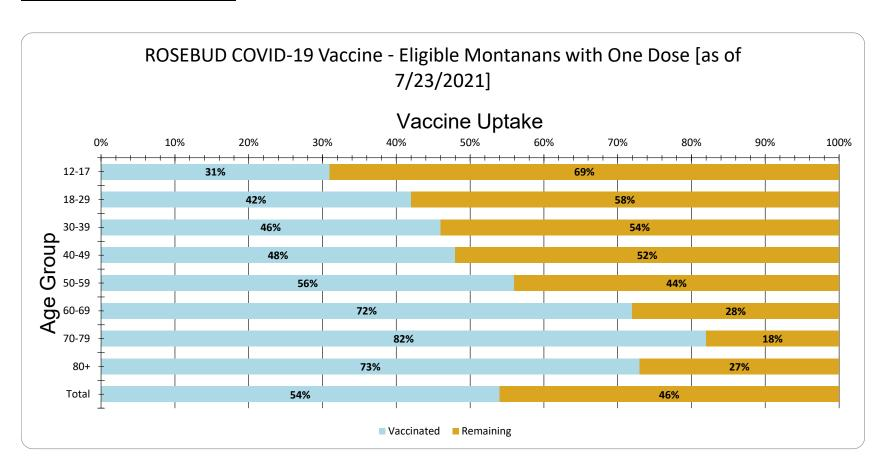
ROOSEVELT Vaccine Uptake for Eligible Montanans by Age Group as of 7/23/2021

Age Group	Vaccinated	Remaining
12-17	16%	84%
18-29	26%	74%
30-39	31%	69%
40-49	37%	63%
50-59	48%	52%
60-69	65%	35%
70-79	89%	11%
80+	66%	34%
Total	40%	60%



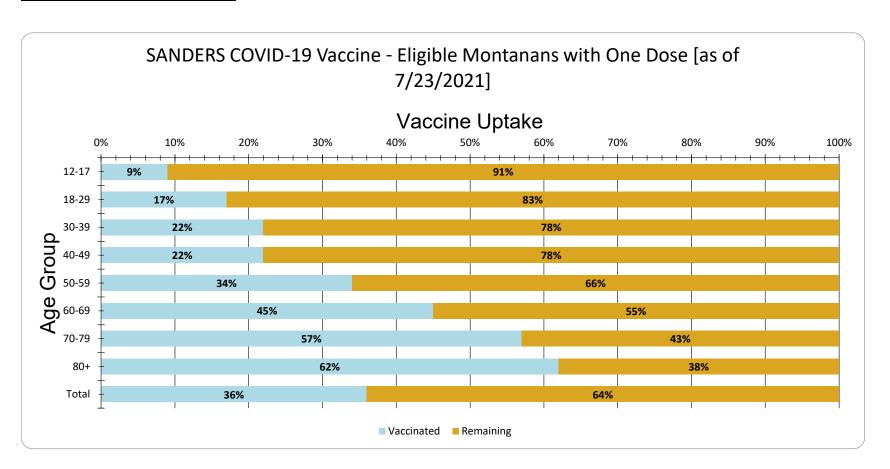
ROSEBUD Vaccine Uptake for Eligible Montanans by Age Group as of 7/23/2021

Age Group	Vaccinated	Remaining
12-17	31%	69%
18-29	42%	58%
30-39	46%	54%
40-49	48%	52%
50-59	56%	44%
60-69	72%	28%
70-79	82%	18%
80+	73%	27%
Total	54%	46%



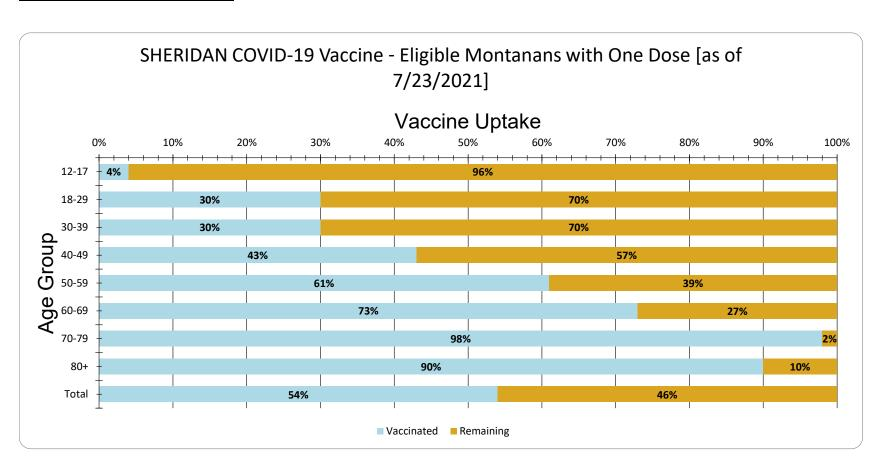
SANDERS Vaccine Uptake for Eligible Montanans by Age Group as of 7/23/2021

Age Group	Vaccinated	Remaining
12-17	9%	91%
18-29	17%	83%
30-39	22%	78%
40-49	22%	78%
50-59	34%	66%
60-69	45%	55%
70-79	57%	43%
80+	62%	38%
Total	36%	64%



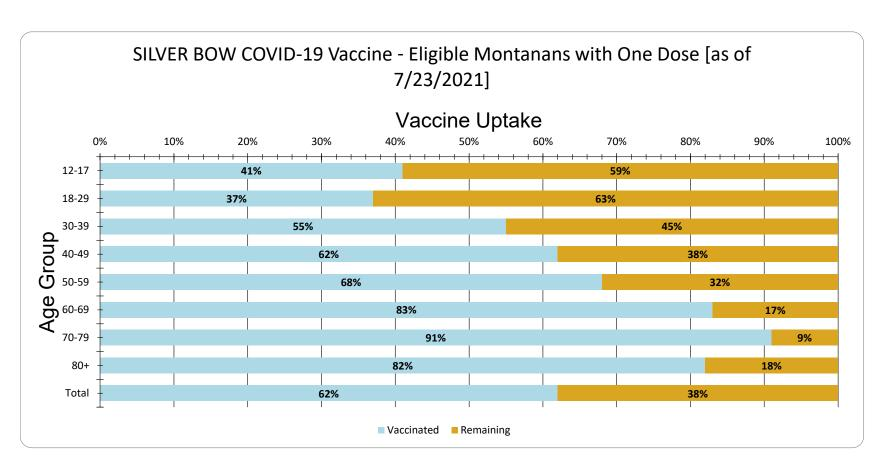
SHERIDAN Vaccine Uptake for Eligible Montanans by Age Group as of 7/23/2021

Age Group	Vaccinated	Remaining
12-17	4%	96%
18-29	30%	70%
30-39	30%	70%
40-49	43%	57%
50-59	61%	39%
60-69	73%	27%
70-79	98%	2%
80+	90%	10%
Total	54%	46%



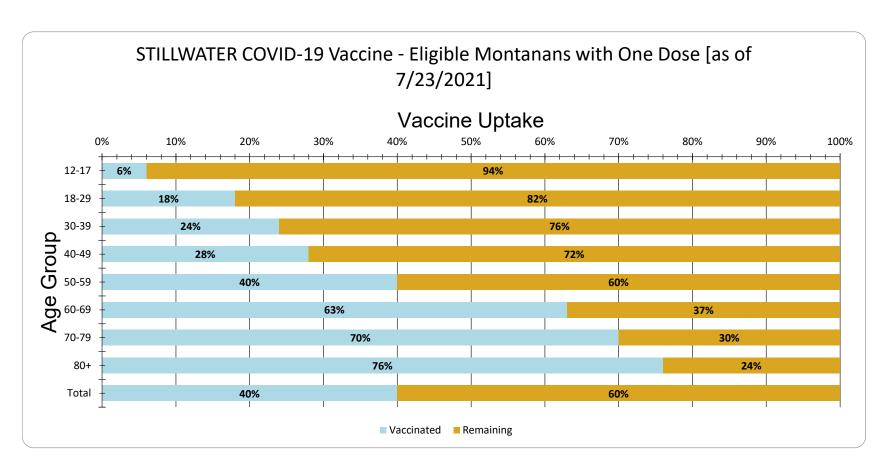
SILVER BOW Vaccine Uptake for Eligible Montanans by Age Group as of 7/23/2021

Age Group	Vaccinated	Remaining
12-17	41%	59%
18-29	37%	63%
30-39	55%	45%
40-49	62%	38%
50-59	68%	32%
60-69	83%	17%
70-79	91%	9%
80+	82%	18%
Total	62%	38%



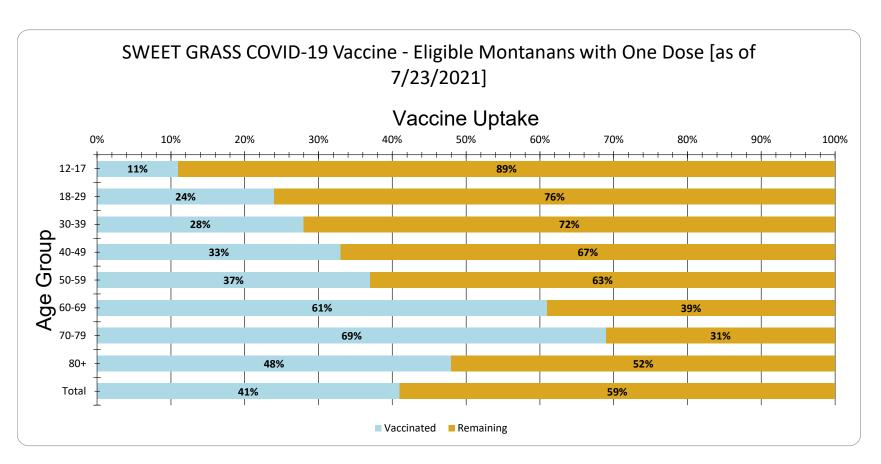
STILLWATER Vaccine Uptake for Eligible Montanans by Age Group as of 7/23/2021

Age Group	Vaccinated	Remaining
12-17	6%	94%
18-29	18%	82%
30-39	24%	76%
40-49	28%	72%
50-59	40%	60%
60-69	63%	37%
70-79	70%	30%
80+	76%	24%
Total	40%	60%



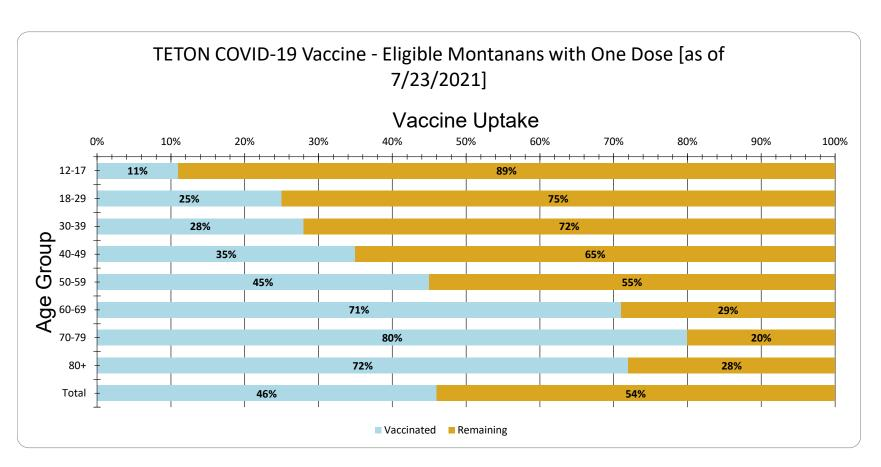
SWEET GRASS Vaccine Uptake for Eligible Montanans by Age Group as of 7/23/2021

Age Group	Vaccinated	Remaining
12-17	11%	89%
18-29	24%	76%
30-39	28%	72%
40-49	33%	67%
50-59	37%	63%
60-69	61%	39%
70-79	69%	31%
80+	48%	52%
Total	41%	59%



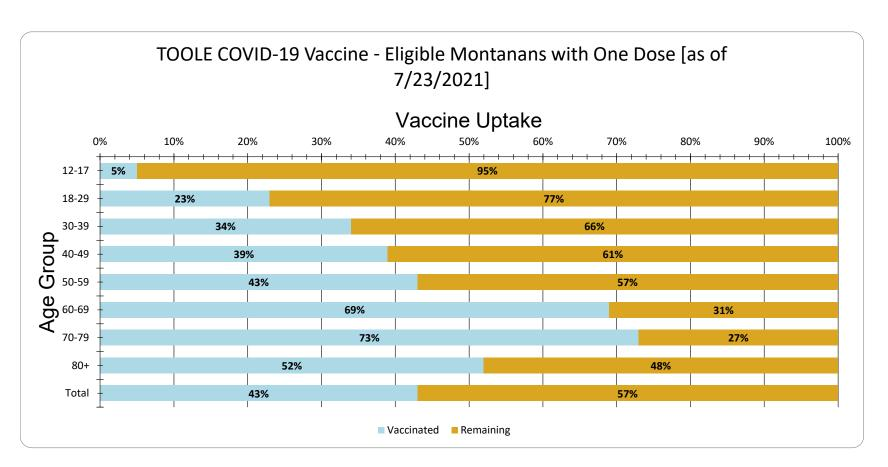
TETON Vaccine Uptake for Eligible Montanans by Age Group as of 7/23/2021

Age Group	Vaccinated	Remaining
12-17	11%	89%
18-29	25%	75%
30-39	28%	72%
40-49	35%	65%
50-59	45%	55%
60-69	71%	29%
70-79	80%	20%
80+	72%	28%
Total	46%	54%



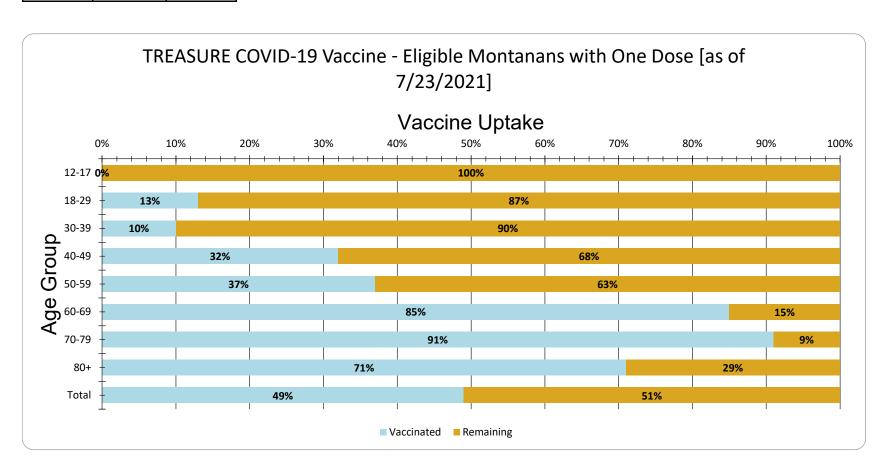
TOOLE Vaccine Uptake for Eligible Montanans by Age Group as of 7/23/2021

Age Group	Vaccinated	Remaining
12-17	5%	95%
18-29	23%	77%
30-39	34%	66%
40-49	39%	61%
50-59	43%	57%
60-69	69%	31%
70-79	73%	27%
80+	52%	48%
Total	43%	57%



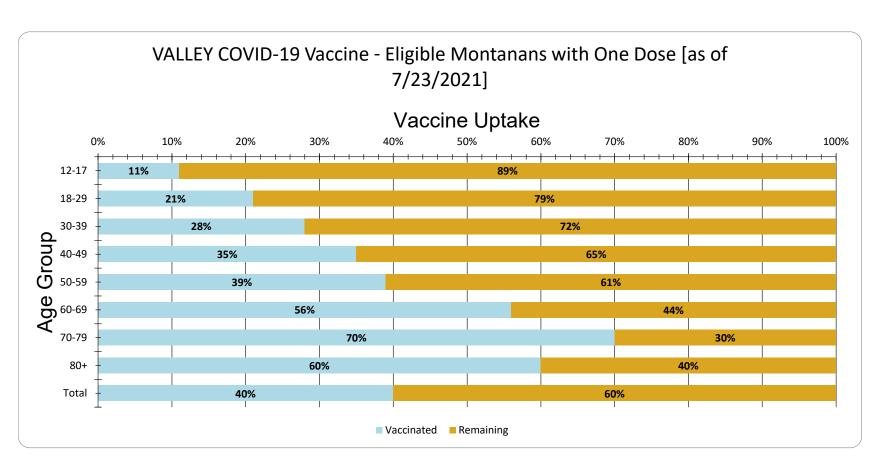
TREASURE Vaccine Uptake for Eligible Montanans by Age Group as of 7/23/2021

Age Group	Vaccinated	Remaining
12-17	0%	100%
18-29	13%	87%
30-39	10%	90%
40-49	32%	68%
50-59	37%	63%
60-69	85%	15%
70-79	91%	9%
80+	71%	29%
Total	49%	51%



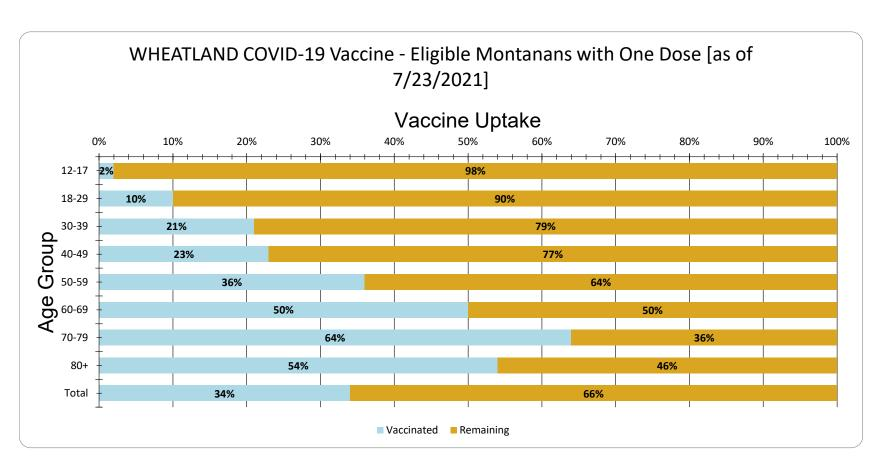
VALLEY Vaccine Uptake for Eligible Montanans by Age Group as of 7/23/2021

Age Group	Vaccinated	Remaining
12-17	11%	89%
18-29	21%	79%
30-39	28%	72%
40-49	35%	65%
50-59	39%	61%
60-69	56%	44%
70-79	70%	30%
80+	60%	40%
Total	40%	60%



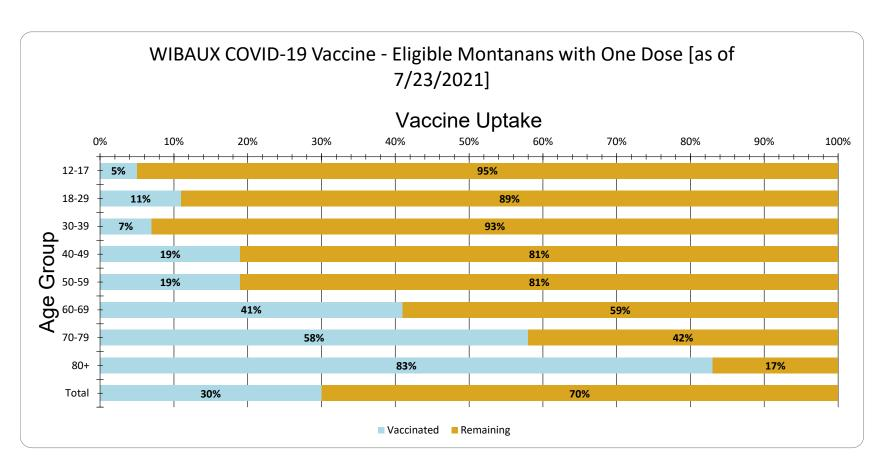
WHEATLAND Vaccine Uptake for Eligible Montanans by Age Group as of 7/23/2021

Age Group	Vaccinated	Remaining
12-17	2%	98%
18-29	10%	90%
30-39	21%	79%
40-49	23%	77%
50-59	36%	64%
60-69	50%	50%
70-79	64%	36%
80+	54%	46%
Total	34%	66%



WIBAUX Vaccine Uptake for Eligible Montanans by Age Group as of 7/23/2021

Age Group	Vaccinated	Remaining
12-17	5%	95%
18-29	11%	89%
30-39	7%	93%
40-49	19%	81%
50-59	19%	81%
60-69	41%	59%
70-79	58%	42%
80+	83%	17%
Total	30%	70%



YELLOWSTONE Vaccine Uptake for Eligible Montanans by Age Group as of 7/23/2021

Age Group	Vaccinated	Remaining
12-17	24%	76%
18-29	33%	67%
30-39	40%	60%
40-49	47%	53%
50-59	53%	47%
60-69	73%	27%
70-79	82%	18%
80+	78%	22%
Total	50%	50%

