

TEXAS HOSPITAL

BED CAPACITY

APRIL 3, 2020

TEXAS ACTION INCREASING HOSPITAL CAPACITY

- **→ POSTPONING** SURGERIES AND PROCEDURES THAT ARE NOT IMMEDIATELY MEDICALLY NECESSARY
- **♦ DOUBLE OCCUPANCY WAIVER**
- **→ INCREASING AVAILABLE STAFFING**
- **★ 142% INCREASE IN AVAILABLE BEDS**



TOTAL BEDS AVAILABLE IN TEXAS





142% INCREASE IN AVAILABLE BEDS SINCE 03/18/2020

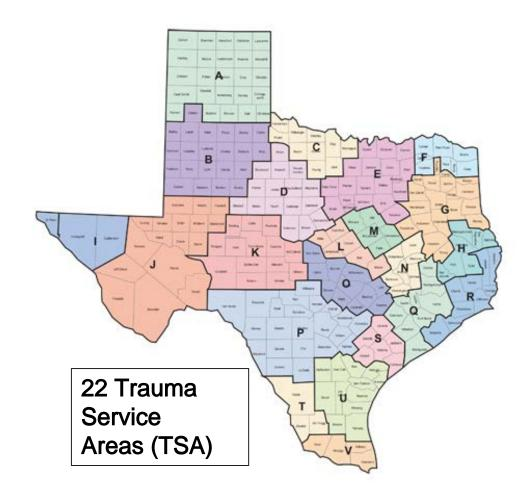
STATEWIDE

TOTAL BEDS AVAILABLE 19,695 TOTAL REPORTED BEDS: 47,585

PERCENT BEDS AVAILABLE: 41%

TOTAL ICU BEDS AVAILABLE 2,107

TOTAL VENTILATORS 8,741



CATEGORIES OF MEDICAL SURGE FACILITIES

LEVEL 5

LEVEL 4

LEVEL 3

LEVEL 2

LEVEL 1

MAINTAIN STAFFED BEDS SURGE TO PHYSICAL BEDS

SURGE INSIDE FACILITY

SURGE TO ADJACENT BLDG SURGE TO BUILDING OF OP

Support Hospital System to maintain current capacity. Support Hospital
System to open all
physical beds and
double occupancy
waiver.

Transition non - traditional care areas such as OR or PACU to care for COVID-19.

Open additional capacity in adjacent medical office or convalescent centers supported by hospital.

Stand up alternate care sites in remote areas that are operated by local gov and/or supported by hospital.

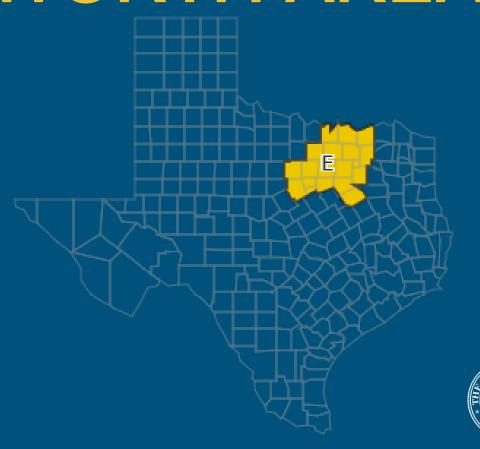


TSA E DALLAS - FORT WORTH AREA

TOTAL REPORTED BEDS 12,399

PERCENT BEDS AVAILABLE 33%

TOTAL BEDS AVAILABLE 4,242



TSA Q HOUSTON AREA

TOTAL REPORTED BEDS 10,079

PERCENT BEDS AVAILABLE 33%

TOTAL BEDS AVAILABLE 3,332





TSA G TYLER

TOTAL REPORTED BEDS 1,623

PERCENT BEDS AVAILABLE 37%

TOTAL BEDS AVAILABLE 602



TSA I EL PASO

TOTAL REPORTED BEDS 1,001

PERCENT BEDS AVAILABLE 63%

TOTAL BEDS AVAILABLE 639

Total ICU Beds AVAILABLE 55





TSA A AMARILLO AREA

TOTAL REPORTED BEDS 990

PERCENT BEDS
AVAILABLE
51%

TOTAL BEDS AVAILABLE 533

Total ICU Beds AVAILABLE 46





TSA D ABILENE AREA

TOTAL REPORTED BEDS 667

PERCENT BEDS AVAILABLE 64%

TOTAL BEDS AVAILABLE 424

Total ICU Beds AVAILABLE 18





TSA T/V LAREDO & RIO GRANDE VALLEY

TOTAL REPORTED BEDS 2,507

PERCENT BEDS AVAILABLE 38%

TOTAL BEDS AVAILABLE 987



TSA P SAN ANTONIO AREA

TOTAL REPORTED BEDS 6,463

PERCENT BEDS
AVAILABLE
46%

TOTAL BEDS AVAILABLE 2,997





TSA O AUSTIN AREA

TOTAL REPORTED BEDS 2,584

PERCENT BEDS AVAILABLE 53%

TOTAL BEDS AVAILABLE 1,359





CATEGORIES OF MEDICAL SURGE FACILITIES

LEVEL 5

LEVEL 4

LEVEL 3

LEVEL 2

LEVEL 1

MAINTAIN STAFFED BEDS SURGE TO PHYSICAL BEDS

SURGE INSIDE FACILITY

SURGE TO ADJACENT BLDG SURGE TO BUILDING OF OP

Support Hospital System to maintain current capacity. Support Hospital
System to open all
physical beds and
double occupancy
waiver.

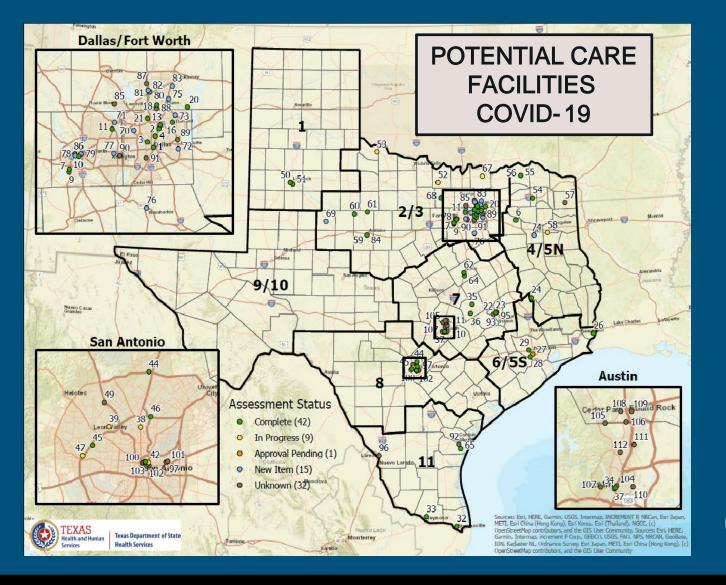
Transition non traditional care
areas such as OR or
PACU to care for
COVID-19.

Open additional capacity in adjacent medical office or convalescent centers supported by hospital.

Stand up alternate care sites in remote areas that are operated by local gov and/or supported by hospital.



POTENTIAL CARE FACILITIES





STATE AND LOCAL SURGE CAPACITY

